पावर व्रिड कारपोरेशन ऑफ इंडिया लिमिटे



POWER GRID CORPORATION OF INDIA LIMITED (A Government of India Enterprise)

पावरव्रिड

केन्द्रीय कार्यालयः "सौदामिनी" प्लॉट सं. २, सैक्टर—२१, गुडगाँव—१२२ ००१, (हरियाणः) दूरभाषः ०१२४-२५७७७००-७१९, फैक्स : ०१२४-२५७७७२२ "Saudamini" Plot No. 2, Sector-29, Gurgaon-122 001, (Haryana) Tel. : ०१२४-२५७७७०-७१९, Fax : ०१२४-२५७७७७७८, Web.: www.powergridindia.com

CIN: L40101DL1989GOI038121

(भारत सरकार का उद्यम)

C/COS/Listing/NSE/

Dt: 02.08.2017

The GM (Listing) National Stock Exchange of India Ltd., Exchange Plaza, Plot No.C/1, G Block, Bandra Kurla Complex, Bandra (East), Mumbai.

Ref: Symbol: POWERGRID; Series: EQ; ISIN: INE752E01010

Dear Sir,

Sub: <u>Regulation 30 of the SEBI (Listing Obligations and Disclosure</u> <u>Regulations, 2015</u>

In terms of Regulation 30 of the SEBI (Listing Obligations and Disclosure Requirements) Regulations, 2015, please find enclosed the presentation on 1st Quarter Financial Results (FY 2017-18) post declaration of Q1 results. Meetings with few Institutional Investors are being held today at Mumbai.

Thanking You,

Yours faithfully,

(Divya Tandon) Company Secretary & Compliance Officer

रंजीकृत कार्यालयः बी–9, कुतब इंस्टीट्यूशनल एरिया, कटवारिया सराय, नई दिल्ली–110016 दूरभाषः 011-26560112, 26560121, 26564812, 26564892,, फैक्सः 011-26601081 रेegd. Office: B-9, Qutab Institutional Area, Katwaria Sarai, New Delhi-110016 Tel.: 011-26560112, 26560121, 26564812, 26564892, Fax: 011-26601081, Web.: www.powergridindia.com

Power Grid Corporation of India Ltd. Fastest Growing Electric Utility in Asia

Q1 FY 2017-18 Investor Presentation

पावराग्रड

Disclaimer



By attending the meeting where this presentation is made, or by reading the presentation slides, you agree to be bound by the following limitations:

- This document has been prepared for information purposes only and is not an offer or invitation or recommendation to buy or sell any securities of Power Grid Corporation of India Limited (the "Company"), nor shall part, or all, of this document form the basis of, or be relied on in connection with, any contract or investment decision in relation to any securities of the Company.
- The information in this document is being provided by the Company and is subject to change without notice. The Company relies on information obtained from sources believed to be reliable but does not guarantee its accuracy or completeness.
- This document contains statements about future events and expectations that are forward-looking statements. These statements typically contain words such as "expects" and "anticipates" and words of similar import. Any statement in this document that is not a statement of historical fact is a forward-looking statement that involves known and unknown risks, uncertainties and other factors which may cause our actual results, performance or achievements to be materially different from any future results, performance or achievements expressed or implied by such forward-looking statements. None of the future projections, expectations, estimates or prospects in this document should be taken as forecasts or promises nor should they be taken as implying any indication, assurance or guarantee that the assumptions on which such future projections, estimates or prospects have been prepared are correct or exhaustive or, in the case of the assumptions, fully stated in the document. The Company assumes no obligations to update the forward-looking statements contained herein to reflect actual results, changes in assumptions or changes in factors affecting these statements.
- You acknowledge that you will be solely responsible for your own assessment of the market and the market position of the Company and that you will conduct your own analysis and be solely responsible for forming your own view of the potential future performance of the business of the Company.
- Neither the delivery of this document nor any further discussions of the Company with any of the recipients shall, under any circumstances, create any implication that there has been no change in the affairs of the Company since that date.
- Annual Accounts for FY2016-17 are yet to be approved by the shareholders.





Recent Highlights

POWERGRID Today

Performance (Q1FY18)	Financial & Project Execution
	Operational
	Consultancy & Telecom

Business Outlook & Way Forward

Accolades





Recent Highlights



Recent Highlights – Project Execution



Projects Completed/ Commissioned in FY18

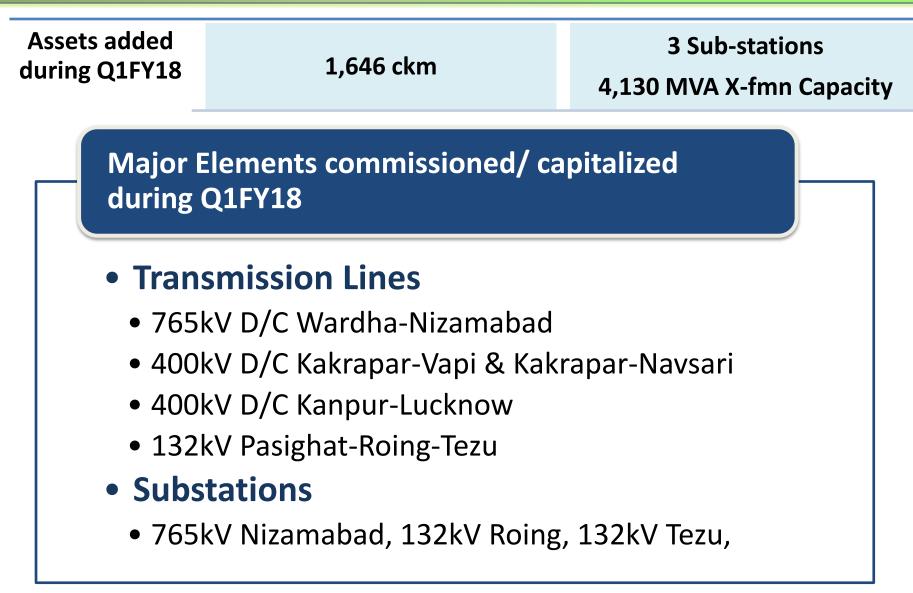
✓ ~ ₹ 3,542 crore

- Capitalised during Q1FY18
- ✓ ~ ₹ 3,900 crore
 - Completed in Jul'17



Recent Highlights – Project Execution

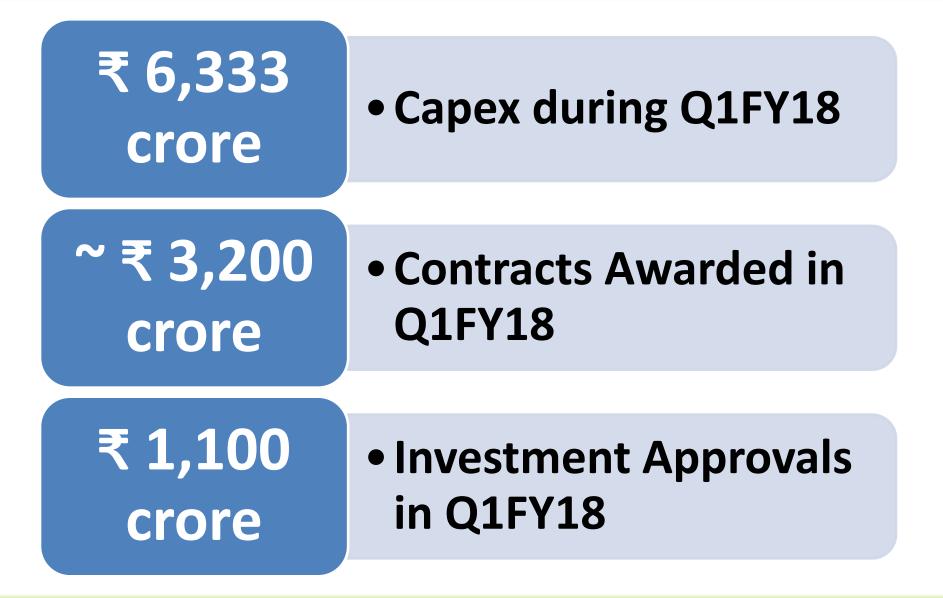






Other Highlights







Recent Highlights- Achievement by JV Co.



Yet Another Make in India Initiative

National High Power Test Laboratory

- 20% each shareholding JV of POWERGRID, NTPC, NHPC, DVC & CPRI
- Phase-I Project Cost: Rs.380 crore (Debt-Equity: 60:40)
- POWERGRID Investment: ~ Rs.30 crore
- High Voltage Laboratory under Phase-I: Comml. operation w.e.f. 1st July, 2017

Medium Voltage Laboratory - expected by Apr'18

- Reduced Time & Cost for agencies in India, SAARC, ASEAN & Middle East
- Reduced dependency on foreign laboratories
- Self Sufficiency & an Opportunity to make India, an Asian Testing hub



Benefits:



POWERGRID Today



POWERGRID Today



A ' <i>NAVF</i> ENTER		LISTED COMPANY since 2007 GOVT. 57.90% PAYING DIVIDEND SINCE 1993-94 ₹ 117,318 crore ¹		
	~ 85%	• ISTS Transmission network owned by POWERGRID		
	141,920 ckm; 224 S/S & 295,980 MVA	• Transmission Lines & substations owned by POWERGRID		
	10	• Wholly owned TBCB subsidiaries		
	"Excellent"	• Rating by Gol since signing of its first MoU in 1993-94		
	20	• Footprints outside India		





Performance in Q1FY18 (Apr17-Jun17)



Performance- Financial (Q1FY18)



				(₹ in crore
	Year ended	Quarter ended		
Description	31.03.2017	30.06.2017	30.06.2016	Growth (%)
Revenue				
- Transmission Charges	24,630	6,830	5,889	16%
- Consultancy Income: Services	582	210	120	75%
- Telecom	504	141	111	27%
- Other Income	865	209	139	
Total Income	26,581	7,390	6,259	18%
-Operating Expenses(#)	3,045	912	700	
EBITDA-Gross Margin	23,536	6,478	5,559	17%
Depreciation	7,663	2,132	1,757	
Interest	6,304	1,762	1,518	
Tax	2,049	532	482	
Profit after Tax	7,520	2,052	1,802	14%

(#) Operating Expenses of Q1FY18 includes ₹ 86 crore towards Pay Revision of employees w.e.f. 1.1.2017.



Performance – Financial (Q1FY18)



(₹ in c			
	As on 31.03.2017	As on 30.06.2016	As on 30.06.2017
Gross Fixed Assets	1,49,730	1,23,799	1,53,272
Capital Work-in-Progress	38,942	48,831	43,118
Debt	1,17,198	1,09,789	1,22,547
Net Worth	49,807	45,605	51,864
Earning Per Share (₹)	14.37	3.44#	3.92#
Book Value per Share (₹)	95.20	87.17	99.14
Key Financial Ratios			
Debt : Equity	70:30	71:29	70:30
Return on Net Worth	15.10%	3.95%#	3.96%#

Accounts have been prepared in accordance with Ind AS for FY17. Financial Results for FY16 have been restated accordingly to make them comparable.

Not Annualized



Performance (Q1FY18) - Financial



Billing & Realization

	Billing ₹ 6,406 crore	Realization ₹ 6,142 crore	%age realization 95.9%
<u>As c</u>	on 30.06.2017		
Tota	Outstanding		~ ₹ 3,042 crore (43 days billing)
Transmission Outstanding (beyond 60 days)			~ ₹ 654 crore (9 days billing)
	d but not outstand lays allowed as per CER(•	~ ₹ 2,388 crore (34 days billing)

Tripartite Agreement signed by 26 States; Others in Progress



Status of TBCB Projects (Latest)



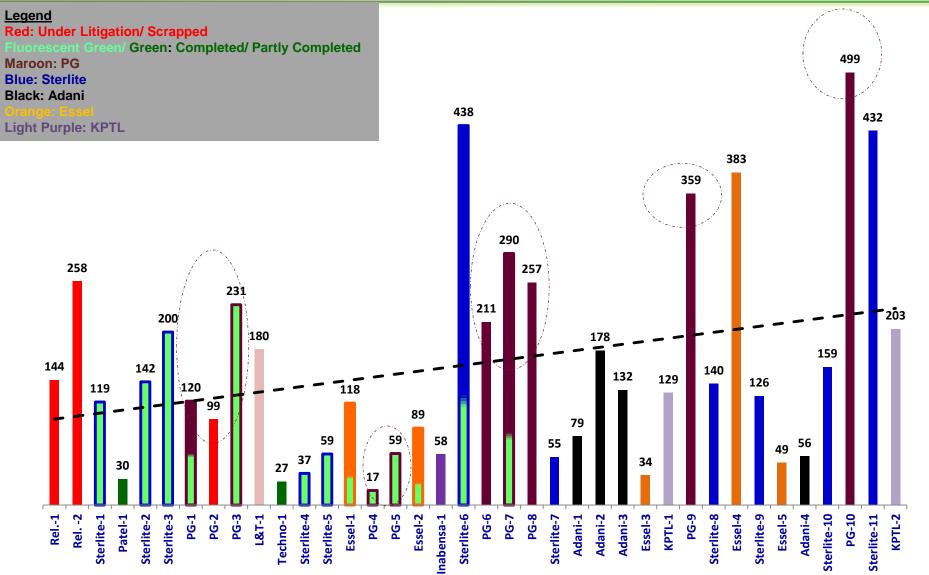
15

Participation 25 Projects	Success 10 (40%)		Cost-wise [ALTC] ₹ 2,141 crore
SPV & Date of Incorporation	Completion	ALTC (₹ in cr.)	Current Status
POWERGRID NM Trans. Ltd. (Mar-12)	Oct-16	99	Construction under Progress. Partly commissioned.
POWERGRID Vizag Trans. Ltd. (Aug-13)	Aug-16	231	Commissioned
POWERGRID Unchahar Trans. Ltd. (Mar-14)	Sep-16	17	Commissioned
POWERGRID Kala Amb Trans. Ltd. (May-14)	Jul-17	59	Commissioned on 12.07.2017
POWERGRID Jabalpur Trans. Ltd. (Feb-15)	Jul-18	211	Construction under Progress.
POWERGRID Warora Trans. Ltd. (Apr-15)	Nov-17	290	Construction under Progress. Partly (Gdr-Jbp pool-31.5.17) commissioned
POWERGRID Parli Trans. Ltd. (Apr-15)	Jan-18	257	Construction under Progress
POWERGRID Southern I/C Trans. Ltd. (Dec-15)	Apr-19	359	Construction under Progress
Medinipur – Jeerat Trans. Ltd. (Mar-17)	Jul-20	499	Construction under Progress
POWERGRID Vemagiri Trans. Ltd. (Apr-12)		120	Project discontinued



Participation in TBCB: Frequency & Status









Assets as on Jun 30, 2017

- Trans. Lines: 1093 Nos. 140,723 ckm
- Sub-stations: 222 Nos. 293,673MVA

Performance during Q1FY18 (Apr17-Jun17)

- Availability:
- Reliability:

99.82% 0.25 Trippings/ line

POWERGRID Standalone Assets



Consultancy & Telecom – Q1FY18



Income from Consultancy: ₹ 210 crore

75% increase over Q1FY17

- Domestic
 - 9 New Orders in Q1FY18
 - > 90 Assignments in Hand
- International
 - 3 New Orders [NEA (Nepal), FEA (Fiji) & CASA (IFC)]
 - 14 Assignments in Hand Nepal, Bhutan, Fiji, Bangladesh, CASA

Income from Telecom: ₹ 141 crore

27% increase over Q1FY17

- 38 New Orders (Govt/ Pvt) in Q1FY18
- Backbone Availability 99.99%
- Telecom Tower Business being explored











Ongoing Projects	approx. ₹ 1,02,000 crore
New Projects	approx. ₹ 4,000 crore
TBCB Projects	approx. ₹ 18,000 crore (as per Empowered Committee Estimate)
Total Works in Hand	approx. ₹ 1,24,000 crore
Expenditure done (CWIP)	approx. ₹ 43,000 crore
Balance Capex	approx. ₹ 81,000 crore (next 3-3.5 yrs)
Capex Plan for FY18	approx. ₹ 25,000 crore



Inter-State Transmission Business









Domestic Consulting & Intra-State Transmission

Increasing Thrust on Intra-State & Railway works

Part-II of Bihar Grid (~₹ 1700 crore) to commence shortly



Discussions ongoing with other States



Positive Impact of UDAY to drive investments by States in Intra-State transmission



Railway Electrification Works – Track Electrification & Transmission Lines



International Business – Towards SAARC Grid

Exploring Transmission Business in Other Geographies

Bangladesh's Plan to build ~10,500 ckm of transmission lines and 160 Substations by 2021

Opportunities in building Myanmar

Consulting Opportunities being regularly explored in SAARC (Nepal, Bhutan, Bangladesh), South East Asia, Far East and and Africa



Gol's strategic partnerships & investments to provide opportunities – Sri Lanka, Africa, Bangladesh etc.



Emerging Opportunities from Gol Thrust Areas

Draft National Energy Plan of NITI Aayog flags off new opportunities for CPSEs

Draft NEP of NITI Aayog (Jun-17) indicates thrust on Energy Security, RE and Climate Change initiatives, reforms and capacity building

(
(

Opportunities set to emerge in eV Charging, Grid Scale Energy Storage, Energy Efficiency, Smart Cities

Policy also opens up discussion on segregation of carriage and content – Likely to throw up large opportunities

Draft Policy proposes Central Govt Utilities to parther with State Utilities in Distribution





Exploring New Adjacencies

Leveraging Transmission Tower for Telecom- Pilot successful; Proposal submitted to CEA for clearance



Exploring Data Center Opportunities leveraging country wide presence through sub-stations



EPC Opportunities in other countries – in friendly and stable countries aligned to Gol's strategic role



Right time for Company to study all new opportunities – Professional advice being sought. Tender under finalisation





Recent Accolades



Accolades











Presentation available at <u>www.powergridindia.com</u>

