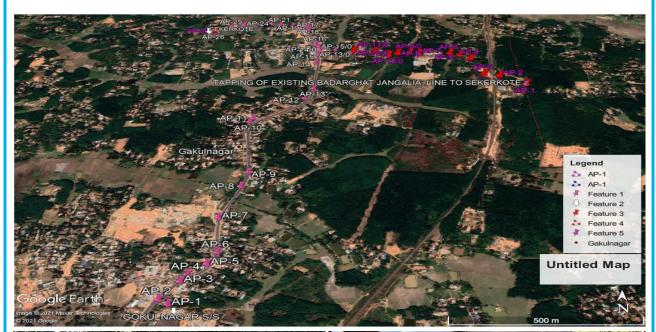
# INITIAL ENVIRONMENT ASSESSMENT REPORT (IEAR) FOR ADDITIONAL SCOPE IN WEST TRIPURA DISTRICT, TRIPURA







#### **Prepared By**

#### **ENVIRONMENT AND SOCIAL MANAGEMENT**

POWER GRID CORPORATION OF INDIA LTD

(A GOVERNMENT OF INDIA ENTERPRISE)

For



### TRIPURA STATE ELECTRICITY CORPORATION LIMITED (A GOVERNMENT OF TRIPURA ENTERPRISE)

TSECL/IEAR-5/TRANCHE-1/2022

### **CONTENTS**

Section		Description		Page No.
		Executive Summary		1-2
Section - I	:	Project Description	-	3-8
	-	Background	-	3
	-	Benefits of the Project	-	4
	-	Project Justification	-	4
	-	Project Highlights	-	5
	- Project Scope & Present Study			
Section - II	:	Base Line Data	-	9-12
	-	Tripura	-	9
Section- III	:	Policy, Legal & Regulatory Framework	-	13-18
	-	Environmental	-	13
	-	Social	-	17
Section- IV	:	Approach For Route/Site Selection	-	19-24
	-	Route Selection	-	19
	-	Study of Alternatives	-	19
	- Evaluation of Alternative Route Alignment for 33 kV line from GOKULNAGAR (NEW) 132/33kV S/s to Sekerkote (ew) 33/11kv S/s			20
			-	21
	-	Evaluation of Alternative Route Alignment for 33 kV line from Gokulnagar (New) 132/33kV S/S to Tapping point of Badharghat-Jangalia Line	-	21
Section - V	:	Potential Environmental Impacts, Their Evaluation & Management	-	25-31
	-	Impact Due To Project Location & Design	-	25
	-	Environmental Problem Due to Design	-	27
	-	Environmental Problems During Construction Phase	-	28
	-	Environmental Problems Resulting from Operation	_	30
	-	Critical Environmental Review Criteria	-	30
	-	Public Consultation	-	30
	-	Conclusion	-	31
Section- VI	:	Project Implementation Arrangement & Monitoring	-	32-47
	-	Administrative Arrangement For Project Implementation	-	32
	-	- Review Of Project Implementation Progress -		
	-	Environmental Monitoring in Utility	-	33
	-	Grievance Redressal Mechanism (GRM)	-	34
	-	Environment Review	-	35

### LIST OF ENCLOSURES

Sr. No.	Title/Name	Description
Annexur	е	
1	Annexure -1	Alternative Route Allignment
2	Annexure- 2	Tree / crop/ tower footing compensation process
3	Annexure- 3	Safety Plan
4	Annexure -4	Safety Conditions in Contract
5	Annexure -5	Health & Safety Checklist
6	Annexure -6	Public Consultation
7	Annexure -7	Budget Estimate
Exhibit		
10	Exhibit -1	Power Map of Tripura
11	Exhibit -2	Schematic Map Showing Proposed Distribution Network
12	Exhibit -3	TSECL's Organization Support Structure

#### **EXECUTIVE SUMMARY**

This Initial Environmental Assessment (IEA) for additional three nos. of 33 kV distribution line project in West Tripura District of Tripura has been carried out in accordance with the TSECL's Environmental and Social Policy & Procedures Frameworks (ESPPF) & safeguard requirements of The World Bank. The scope of this IEAR is limited to the environmental and social assessment of the following three nos. of 33kV distribution lines to be laid overhead in the locality of Gokulnagar and Sekerkote which are proposed as new elements under additional scope by TSECL and subsequently approved by CEA;

- 1. 33kV S/c line from 132/33kV Gokulnagar to Tapping point of Badharghat-Jangalia 5.374 km
- 2. 33kV S/c line from 132/33kV Gokulnagar to 33/11kV Sekerkote substation 2.465 km
- 3. 33kV S/c line from 33/11kV Sekerkote to Tapping point of Badharghat-Jangalia 1.709 km

The proposed 33 kV distribution lines are essential for improving the power supply system in the Sekerkote area and implementation of these project components will improve quality, reliability, security and enhancement of the power supply in this region. The project activities include the survey for finalizing the route alignment, erection of poles at designated places using normal excavation and foundations thereafter conductors are strung across these using manual/stringing machines.

The project components include laying of total 9.548 km of 33 kV distribution line in 3 segments. The proposed distribution lines have been aligned mostly along the existing roads without involvement of any ecological and social sensitive areas. The land use along the RoW of lines comprises of agricultural land, private plantation, scrub land and fallow land. Since the project area is largely flat/plain and doesn't involve any large-scale excavation for pole foundation, possibility of soil erosion and runoff is not anticipated. The project impact area is confined mostly to narrow corridor (15m) without affecting land use of the area. No clear felling of tree is envisaged as the line would require only lopping of branches for unhindered passage, if required. Further, the present project requires very less vehicular movement and that too restricted to construction period only. Hence, neither any interference with other utility nor steep rise in traffic volume is anticipated.

Based on the above assessment as well as considering the project size/spread, the instant project would have least environmental footprints except some site-specific disturbance/impacts anticipated that might arise for temporary period which are mostly related soil excavation for pole foundation & top soil disturbance, worker safety, looping/pruning of tree branches, disturbance/inconvenience to local habitants etc. during construction phase. However, proper implementation and monitoring of the Environment Management Plan (EMP) which has prepared to address these identified potential impacts including proposed mitigation measures along with clear responsibility allocation will further minimize impacts to the extent possible. This include provisions like various safety measures to avoid any potential fire/ explosion hazard, optimal utilization of excavated soil for backfilling/resurfacing,

1

restoration of disturbed top soil, proper scheduling of construction activities to avoid farm loss and disturbance to local population and good construction practices etc. Further, the local communities and other stakeholders are being engaged continuously through on-site discussions starting from planning stage and to be continued during project implementation will also add to project sustainability. The grievance redress mechanism shall function according to TSECL's ESPPF to address/resolve the concerns and grievances of PAPs and public in general.

### **SECTION - I: PROJECT DESCRIPTION**

#### 1.0 BACKGROUND:

The North Eastern Region (NER) in India is endowed with rich energy resources but faces significant bottlenecks in electricity access and availability levels. The per capita power consumption in NER is one-third of the national average. No significant generation capacity has been added between 2004 and 2011 as a result of which inadequate power supply remains a critical constraint to sustainable growth and speeding up of private investment and economic competitiveness in the NER.

The road-map for development of power sector specifying the need for strengthening of overall Transmission, Sub-transmission and Distribution system of North Eastern Region of India and Sikkim was brought out in the "Pasighat Proclamation on Power" released during the first sectoral summit of North Eastern Council at Pasighat in Arunachal Pradesh in January 2007. Pursuant to recommendations of Pasighat summit, a sub-group was constituted under the Chairmanship of Member (Power System), Central Electricity Authority (CEA) to chalk out action plan for strengthening of on transmission, sub-transmission and distribution sectors of the North Eastern Region. The sub-group submitted its report in December, 2007 wherein a comprehensive scheme namely the "North Eastern Region Power System Improvement Project" for strengthening of transmission, sub-transmission and distribution system has been envisaged by CEA in consultation with POWERGRID and States of North Eastern Region and Sikkim.

Accordingly, sanction for 'North Eastern Region Power System Improvement Project (NERPSIP) for six (6) States (Assam, Manipur, Meghalaya, Mizoram, Tripura and Nagaland) for strengthening of the Intra-State Transmission and Distribution Systems (33kV and above) was accorded by Government of India vide Office Memorandum dated 1<sup>st</sup> December 2014 at an estimated cost of Rs. 5111.33 crore (Feb, 2014 Price level) with the completion schedule of 48 months from the date of release of first installment of funds. The scheme was approved to be funded by the Government of India through the Budget of Ministry of Power and The World Bank on 50:50 basis.

Presently, all the six NER States are connected to transmission network at 132 kV and below. The 33kV system is the backbone of power distribution system in the six NER States. In order to reduce the gap between the requirement and availability of the intra-state transmission and distribution system, it is necessary to provide 220 kV /132 kV connectivity to all the six NER States for proper voltage management and reduce transmission losses. Similarly, the distribution system in all six NER States which mainly relies on 33 kV network is also required to be strengthened substantially.

Therefore, implementation of this project will create a reliable state power grid and improve its connectivity to the upcoming load centers, and thus extend the benefits of the grid connected power to all the consumers. The project would also provide the required grid connectivity to such villages and towns of the States, where development of distribution system at the downstream level has been taking place under Gol sponsored RGGVY/APDRP/R-APDRP schemes. This project is a major step towards

meeting the national objective of "Power to All" through enhancement in access of consumers to grid connected power supply through improving its availability and reliability, thereby facilitating inclusive growth. This shall also increase the per capita power consumption of these States, which is lagging behind the average national consumption and shall contribute to the economic development of the North-Eastern Region.

For execution of the NERPSIP, Ministry of Power (MoP), GoI has appointed POWERGRID as Design cum Implementation Supervision Consultant (i.e. Project Management Consultant-PMC) and now re-designated as Implementing Agency (IA) to six North Eastern States for the said project. In this regard, a Memorandum of Understanding (MoU) has been signed between Power Grid Corporation of India Ltd. (POWERGRID) and all the State Utilities, wherein POWERGRID will execute the projects and hand over the assets to the respective States upon progressive commissioning for taking care of operation and maintenance of assets.

#### 1.1 BENEFITS OF THE PROJECT:

The proposed transmission & distribution schemes not only improve overall power supply situation but also improve reliability, quality, security and enhancement of power supply in the State.

#### 1.2 PROJECT JUSTIFICATION

The State of Tripura is spread over an area of about 10,492 sq. km with a population of more than 37 Lakhs. The State of Tripura is endowed with rich energy resources but faces significant bottlenecks in electricity access and availability levels. The present per capita energy consumption is of the order of 335 units (kWh) against the regional per capita consumption of about 258 units and national per capita consumption of about 779 units. The State meets its power requirement through about 164.5 MW of self-generation and about 105 MW of power allocation from various central sector generation projects of NHPC and NEEPCO. The present demand is of the order of 250 MW. As most of the generation projects in the north eastern region are hydro in nature, the State faces shortage of power during low-hydro generation condition.

Presently, the State draws its share of power from central sector generating stations through following inter-state transmission system (ISTS):

- Agartala GPP Agartala(Tripura) 132kV D/C
- Agartala GPP Kumarghat(POWERGRID) 132 S/C
- Kumarghat(POWERGRID) Aizwal(POWERGRID) 132kV S/C
- Kumarghat(POWERGRID) Badarpur(POWERGRID) 132kV S/C
- Dharamanagar(Tripura) Dullavcherra(Assam) 132kV S/C
- Pallatana(OTPC) Silchar (POWERGRID) 400kV D/C
- Pallatana(OTPC)-Surajmaninagar(Tripura) 400kV D/C (operated at 132kV)

As per the 18<sup>th</sup> Electric Power Survey of CEA, the future demand of the State is expected to grow to about 340 MW by year 2016-17 and 472 MW by year 2021-22. This shall be met through various hydro and thermal projects coming up in the north-eastern region in near future, which are as follows:

Pallatana GBPP : 726 MW
Bongaigaon TPS : 750 MW
Kameng HEP : 600 MW
Lower Subansiri HEP : 2000 MW

The State has a share of about 316 MW from these future generation schemes. With this, the total share of the State from central sector generating stations shall be about 421 MW. Following lines have been planned to transfer power from these future generation schemes to the state of Tripura:

- Surajmaninagar (Tripura) Purba Kanchanbari (Tripura) 400kV D/C (to be initially operated at 132kV)
- Purba Kanchanbari (Tripura) Silchar (POWERGRID) 400kV D/C (to be initially operated at 132kV)

The present intra-state transmission system of the State is quite old & weak and is unable to cater to the growing power requirements of the State. Although the present Transmission & Distribution (T&D) system covers many areas of the State, it is inadequate in its reach and due to non-availability of redundant T&D system, breakdown of any transmission system element results in long term power shortages making the system highly unreliable. Besides, some of the network elements have undergone long term outage due to break-down. Therefore, it has become essential to address the above situation through remedial measures in the transmission and distribution system. Accordingly, comprising of 9 nos. 132 kV transmission lines of 261 km, 34 nos. 33 kV distribution lines of 1096 km and 34 nos. 132/33 kV & 84 nos. of 33/11 kV substations are under implementation under Tranche-1 of NERPSIP priority schemes.

However, for reliable power supply TSECL proposed construction of 3 Nos. new 33kV lines at Sekerkote during meeting held on 30.05.2019 at Guwahati under the chairmanship of Chief Engineer (PSPA-II), Central Electricity Authority and after detailed deliberation it was agreed to be taken up for implementation under the said scheme (Copy of MoM attached as "A"). The proposed 3 Nos. new 33kV lines under the additional scope include:

- i) 33kV S/c line from 132/33kV Gokulnagar to Tapping point of Badharghat-Jangalia;
- ii) 33kV S/c line from 132/33kV Gokulnagar to 33/11kV Sekerkote substation;
- iii) 33kV S/c line from 33/11kV Sekerkote to Tapping point of Badharghat-Jangalia.

#### 1.3 PROJECT HIGHLIGHTS

a)	Project Name	:	NER Power System Improvement Project
			(NERSPIP) - Tranche- I, Tripura
b)	Location	:	Different parts of Tripura State
c)	Beneficiary States	:	Tripura
d)	Project Cost	:	Rs.1372 Cr.
e)	Commissioning Schedule	:	2021 (revised to March, 22)

#### 1.4 PROJECT SCOPE & PRESENT STUDY

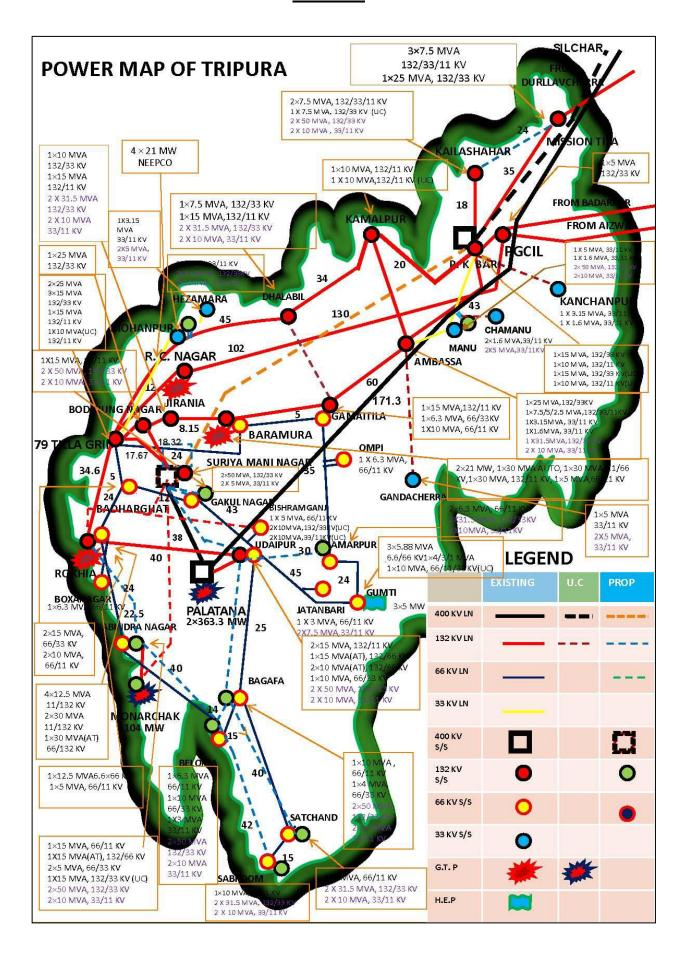
The present Initial Environment Assessment Report (IEAR) is a document developed to identify possible environmental and social issues pertaining to 3 nos. of new 33 kV distribution lines in West Tripura District of Tripura State covered under additional scope based on TSECL's Environmental and Social Policy & Procedures Framework (ESPPF). The IEAR provides insight on possible environment & social issues and also describe the management measures to minimize/mitigate the same. The scope of IEAR covers the following subprojects;

SI.	Name of Distribution Line					
1.	33kV S/c line from 132/33kV Gokulnagar to Tapping point of Badharghat- Jangalia - <b>5.374 KM</b>					
2.	33kV S/c line from 132/33kV Gokulnagar to 33/11kV Sekerkote substation - 2.465 KM					
3.	33kV S/c line from 33/11kV Sekerkote to Tapping point of Badharghat-Jangalia - 1.709 KM					

The project activities include the survey for finalizing the route alignment and installation of distribution lines. Poles are then erected on designated places using normal excavation and foundations thereafter conductors are strung across these using manual/stringing machines.

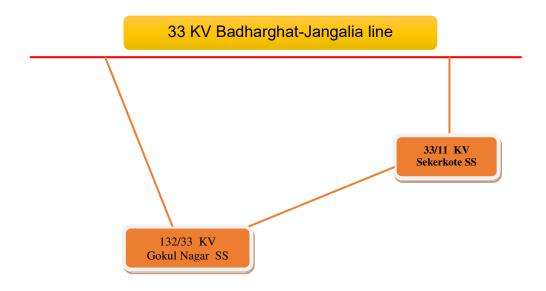
A power map showing the transmission grid of Tripura highlighting the above lines and other new projects placed as **Exhibit-1**. Schematic map showing the various subprojects covered under the subject IEAR is placed in **Exhibit -2**.

#### Exhibit -1



#### Exhibit -2

Schematic Map Showing 3 Distribution Lines under Additional Scope in West Tripura District under NERPSIP





### **SECTION – II: BASELINE DATA**

**2.0** The project is located in West Tripura district of Tripura. The basic environmental settings of Tripura State and project area district in particular is given below:

#### 2.1 TRIPURA:

Tripura, is situated in the north eastern part of the country and shares international border with Bangladesh from three sides. The area of the State is 10,491 Sq km which forms 0.32% of country's geographical area. The State lies between latitude 22°57' N and 24°33' N and longitude 91°10' and 92°20' E in North Eastern Region physiographic zone. The general land use pattern of the State is given in **Table 2.1.** 

Table-2.1 Land use Pattern

Land Use	Area in '000 ha	Percentage
Total geographical area	1,049	
Reporting area for land utilization	1,049	100.00
Forests	629	59.96
Not available for cultivation	148	14.11
Permanent pastures and other grazing lands	01	0.10
Land under misc. tree crops & groves	10	0.95
Culturable wasteland	03	0.28
Fallow lands other than current fallows	02	0.19
Current Fallows	01	0.10
Net area sown	255	24.31

Source: Land use statistics, Ministry of Agriculture, GOI, 2017-18

West Tripura district lies between latitude 23°16' and 24°14' N and longitude 91°09' and 91°47' E. The district is bounded by Bangladesh in north and east, by North Tripura district in the east and by South Tripura district in the south. Total geographical area of the district is 3544 sq km. The district headquarters are located at Agartala, which is also the capital of the Tripura state.

#### Climate:

The State has a tropical savanna type climate, designated under the Köppen climate classification. The undulating topography leads to local variations, particularly in the hill ranges. The four main seasons are winter from December to February, pre-monsoon or summer from March to April, monsoon from May to September and post-monsoon from October to November. During the monsoon season the south west monsoon brings heavy rains, which cause frequent floods.

West Tripura district has monsoon influenced humid subtropical climate with large amount of rain. The district experiences long, hot and wet summers lasting from April to October. Average temperatures are around 28°C, fluctuating with rainfall. Winter is short and mild starting from mid November to early March with mostly dry conditions and average temperature of around 18°C.

#### Rainfall:

The annual rainfall of the State varies between 2,250 mm to 2,500 mm. Average annual rainfall in West Tripura district is about 2300 mm.

#### **Temperature:**

The temperature in the State ranges from 21°c to 38°c in summer and 4°c and 33°c in the winter. The temperature of the West Tripura district varies between 10°c to 32°c.

#### Soils:

The soil in Tripura can be classified into five distinct categories i.e. 1) Red loamy soil and sandy soil (cover 43.07 percent of the total land area of the State). 2) Reddish yellow brown sandy soil (cover 33.06 percent of the land area of the State). The three other types of soil that prevail in the region are the 3) Lateritic soil 4) Younger Alluvial soil 5) Older alluvial soil. The factors influencing the prevalence of different types of soil in Tripura include topographical changes, climate changes, prevalent rock materials and the vegetation. Soil erosion caused by chemical weathering of the soil in the State of Tripura has led to the bed rock of the region being revealed

#### Water Resources:

The State of Tripura has rich water resources with the presence of as many as ten major rivers, including Gumti, Manu-Deo and Khowai. All rivers are rain-fed and ephemeral in nature. All major rivers originate from hill ranges and show a typical drainage pattern called trelis, except a few instances of dendrite pattern. A study of basin characteristics by CSME (1989) indicate that eight of the ten basins are within the territorial limit of Tripura while basin areas of river Fenni and Langai are shared by two Indian States viz. Tripura and Mizoram and Bangladesh. Collectively basin area of ten major rivers and other minor streams covers nearly 10,500 sq. km. In terms of percentage of the basin of individual rivers vis-a-vis, total basin Gumti (22.66%), is followed by Manu-Deo (18.36%) and Khowai.

The main water course of West Tripura is Haora River. It rises from the Baramura range and its tributaries are Dowaigang, Ghoramara and Debda on the right bank and Charupanadi, Dhobatilachhera and Bangeswargang on the left bank. The length of Haora River is 53 kms. and it flows towards west and enters into Bangladesh by side of Agartala town, the capital of the State. However, the project activity is not going to impact these water bodies in any way as the route alignment of proposed distribution lines don't involve any river crossing.

#### **Ecological Resources:**

The recorded forest area of the State is 6,249 sq. km of which 4,175 sq. km is Reserved Forest, 2 sq. km is Protected Forest and 2,117 sq. km is Unclassed Forests.

The State has six forest types as per Champion & Seth Classification system (1968) which belongs to two forest type groups, *viz.* Tropical Semi Evergreen and Tropical Moist Deciduous Forests. The proposed distribution lines shall pass through following districts having forest cover of 80.93%. The details of forest resources available in the project area are as follows:

New District	Geographic	2019	% Forest cover			
	area	Very Dense Mod Dense Open Total forest forest				
West Tripura	2993	245.25	1142.85	613.76	2001.86	66.88

Source: Indian State of Forest Report, 2019

#### **Protected Areas:**

Tripura has two National Parks and four Wildlife Sanctuaries covering an area of 603.64 sq.km constituting 5.75% of the total geographical area of the State. There is no notified elephant reserve/ corridor found in Tripura.

The proposed distribution lines are not passing through any protected area like national parks, sanctuaries, and biosphere reserves etc, as all such areas have been completely avoided through careful route selection.

#### Wetlands:

There are about 432 wetlands and 2983 small wetlands (area<2.25 ha) in Tripura covering an area of 17,542 ha. Of the total Wetlands, 7 Wetlands are important from the point of view of biodiversity conservation and as centers of socio-economic values and potential sources for eco-tourism in the State. The Rudrasagar lake of State is also covered under International Convention on wet land (Ramsar Convention).

West Tripura district has a total number of 1237 of wetlands including small wetlands, comprising an area of 4749 Ha, which constitutes 1.34% of total Geographical Area of the district. The inland-Natural wetlands comprise about 75.9%. The Waterlogged occupies the largest area (1527 Ha) next to River/Stream (1764 Ha). The other major natural wetland types are Lake/Pond and Ox-Bow lakes.

#### Minerals:

Oil and natural gas are the most important mineral resources in Tripura. ONGC or Oil and Natural Gas Corporation has initiated massive exploration programme in the State. Other minerals of significance are glass sand, plastic clay, shale etc.

#### **Human and Economic Development:**

The population of Tripura as per census 2011 was 36,71,032. The Scheduled Tribes (STs) population consists nearly 31.13% of the total population in the State. There are 19 sub tribes among the ST population of the State with their own cultural identity. This project is being implemented in the tribal areas, governed by Tripura Tribal Autonomous District Council (TTADC) as per the provisions Sixth Schedule of the Indian Constitution. Since TTADC areas accounts for 70% of the total geographical area of the state and over 80% of the tribal population of the state the project benefit will largely accrue to tribal population.

Tripura is an agrarian State with more than half of the population dependent on agriculture and allied activities. However, due to hilly terrain and forest cover, only 27 per cent of the land is available for cultivation. Rice, the major crop of the state, is cultivated in 91 per cent of the cropped area. Potato, sugarcane, pulses and jute were the other major crops cultivated in the State. Jackfruit and pineapple top the list of horticultural products. Traditionally, most of the indigenous population practiced jhum method (a type of slash-and-burn) of cultivation. The number of people dependent on jhum has declined over the years. Besides, Tripura is endowed with rich and diverse bamboo resources and is the largest bamboo producing hub in India. The state has an area of 7,195 hectares to produce bamboo. Tripura holds a strong tea plantation base in India, with 58 tea gardens covering an area of >6,885 hectares, as of February 2020. Pisciculture has made significant advances in the State and make a healthy contribution to State's economy. Rubber and tea are the important cash crops of the State. Tripura

ranks second only to Kerala in the production of natural rubber in the country. The State is known for its handicraft, particularly hand-woven cotton fabric, wood carvings, and bamboo products. High quality timber including sal, garjan, teak and gamar are found abundantly in the forests of Tripura. The industrial sector of the State continues to be highly underdeveloped – brickfields and tea industry are the only two organized sectors. Tripura has considerable reservoirs of natural gas. According to estimates by Oil and Natural Gas Corporation (ONGC), the State has 400 billion cu.m reserves of natural gas, with 16 billion cu.m is recoverable. ONGC produced 480 million cu.m natural gas in the State, in 2006–07. In 2011 and 2013, new large discoveries of natural gas were announced by ONGC.

The economy of Tripura can be characterized by rate of poverty, low capital formation in-adequate infrastructure facilities, Geographical isolation and communication bottleneck, in-adequate exploration and use of forest and mineral resources, slow industrialization and high unemployment. More than 50% of the population depends on agriculture for sustaining their livelihood. However, agriculture and allied activities to Gross State Domestic Production (GSDP) is only 23% primarily due to low capital base in the sector. The state shares an 856-km international border with Bangladesh which offers enormous potential for international trade.

As per 2011 census, the population of West Tripura district is 17,25,739 with a population density of 577 per sq km. Around 84% population of the district resides in rural areas. The district enjoys a high literacy rate of 88.69%. The sex ratio of the district is 962 females per 1000 males, which is better than the corresponding National figure of 940 females per 1000 males.

The economy of West Tripura is predominantly agrarian. Paddy is the main agricultural crop accounting for majority of sown area. Wheat, Sugarcane, Pulses, fruits, cotton and potato are other major crops. Cattles and Poultry are the main livestock wealth of the district. The fisheries reserves of the district are limited to ponds, tanks, rivers and are not of commercial magnitude. Occurrences of Lignite, Plastic clay and Natural Gas have been reported from the district. Agartala being the state capital is a hub of various small scale industries including many export oriented industries. Mainly Cottage industry products like handloom products, baskets, cane products, bamboo made curies and tinned fruit products like orange squash, pineapple juice, and also pineapples are being exported. West Tripura's imports consist of manufactured goods such as readymade garments, cotton yarn and twists, woolen goods, metals, machinery (for tea gardens) motor vehicles, cycles, hardware, sugar and molasses, kerosene oil, petrol, liquor paper, drugs and medicines, salt, spices, tobacco, coal, matches etc. This indicates a lack of manufacturing industries and consequently a low industrial base of the district.

Additional/detailed information regarding the environmental and social features along the alignment is provided in Section- IV

# SECTION – III: POLICY, LEGAL & REGULATORY FRAMEWORK

3.0 Power transmission project activities by their inherent nature and flexibility have negligible impacts on environmental and social attributes. Indian laws relating to environmental and social issues have strengthened in the last decade both due to local needs and international commitments. TSECL undertakes its activities within the purview of Indian and State specific laws keeping in mind appropriate international obligations and directives and guidelines with respect to environmental and social considerations of Funding Agencies.

#### 3.1 ENVIRONMENTAL

#### 3.1.1 CONSTITUTIONAL PROVISIONS

Subsequent to the first United Nations Conference on Human Environment at Stockholm in June, 1972, which emphasized the need to preserve and protect the natural environment, the Constitution of India was amended through the historical 42nd Amendment Act, 1976 by inserting Article 48-A and 51-A(g) for protection and promotion of the environment under the Directive Principles of State Policy and the Fundamental Duties respectively. The amendment, *inter alia* provide:

"The State shall endeavour to protect and improve the environment and to safeguard the forests and wildlife of the country". (New Article 48A)

"It shall be the duty of every citizen of India to protect and improve the natural environment including forests, lakes, rivers and wildlife and to have compassion for living creatures". (New Article 51 A (g)

Article 21 of the constitution provides, "no person shall be deprived of his life or personal liberty except according to procedure established by law".

**Article 21** is the heart of the fundamental rights and has received expanded meaning from time to time after the decision of the Supreme Court in 1978. The Article 21 guarantee fundamental right to life – a life of dignity to be lived in a proper environment, free of danger of disease and infection. The right to live in a healthy environment is part of Article 21 of the Constitution. Recently, Supreme Court has broadly and liberally interpreted the Article 21, transgressed into the area of protection of environment, and held that the protection of environment and citizen's right to live in eco-friendly atmosphere interpreted as the basic right guaranteed under Article 21.

Thus the Indian Constitution has now two fold provision:

- (a) On the one hand, it gives directive to the State for the protection and improvement of environment.
- (b) On the other hand the citizens owe a constitutional duty to protect and improve natural environment.

#### Sixth Schedule

In Tripura, special provisions have been extended to the Tribal Areas under the 6<sup>th</sup> Schedule [Articles 244(2) and 275(1)] in addition to basic fundamental rights. Besides,

the Tripura Panchayats (Second Amendment) Act, 1998 of Principal Act, 1993 includes ADC in Government functioning. The Sixth Schedule is entirely focused at protection of tribal areas and interests by allowing self-governance through constitutional institutions at the district or regional level. These institutions are entrusted with the twin task of protecting tribal cultures and customs and undertaking development tasks.

The Sixth Schedule of the Constitution applies to a large part of the state, which is under the jurisdiction of the "Tripura Tribal Areas Autonomous District Council" (TTAADC). Out of the total geographical area of 10,491 sq. km, 7,133 sq. km (about 68%) is under the TTAADC. The Sixth Schedule areas are governed through "Autonomous District Councils" (ADC) that has wide-ranging legislative and executive powers. The purpose of establishing the Autonomous District Council (ADC) is to provide for internal autonomy to the tribal people inhabiting these areas, and protect their social, cultural and economic interests, through granting them administrative and legal authority as per constitution of India.

#### 3.1.2 MANDATORY REQUIREMENTS (NATIONAL)

#### GoT order/sanction under The Electricity Act, 2003:

Sanction of GoT is a mandatory requirement for taking up any new transmission project under the section 68(1) of The Electricity Act, 2003. The sanction authorize TSECL to plan and coordinate activities to commission the new project. Electricity Act does not explicitly deal with environmental implications of activities related to power transmission and construction of substation. However, TSECL integrates environmental protection within its project activities.

#### Forest Clearance under the Forest (Conservation) Act, 1980:

When transmission projects pass through forest land, clearance has to be obtained from relevant authorities under the Forest (Conservation) Act, 1980. This Act was enacted to prevent rapid deforestation and environmental degradation. State governments cannot de-reserve any forest land or authorize its use for any non-forest purposes without approval from the Central government. TSECL projects, when involving forest areas, undergo detailed review and approval procedures to obtain a Forest Clearance certificate from MoEF, Government of India before starting any construction activity in designated forest area. Since no forest is involved, the applicability of this act is envisaged in instant case.

#### • Environmental Clearances under Environment (Protection) Act, 1986:

Since transmission line projects are environmentally clean and do not involve any disposal of solid waste, effluents and hazardous substances in land, air and water they are kept out of the purview of Environment (Protection) Act, 1986. However, amendment in the Environment (Protection) Act, 1986 on 7<sup>th</sup> May' 1992 made it necessary to obtain clearance from MoEF for power transmission projects in two districts in the Aravalis (*viz.*, Alwar in Rajasthan and Gurgaon in Haryana). The Aravali range, in these two areas, is heavily degraded; hence, any industrial activity there becomes critical. Environment Impact Notification, 1994 & 2006 lays down specific

project categories that require clearance from MoEF Power transmission projects are not included in this list.

#### • Ozone Depleting Substances (Regulation and Control) Rules, 2000 :

MoEF vide its notification dtd. 17<sup>th</sup> July, 2000 under the section of 6, 8 and 25 of the Environment (Protection) Act, 1986 has notified rules for regulation /control of Ozone Depleting Substances under Montreal Protocol adopted on 16<sup>th</sup> September 1987. As per the notification certain control and regulation has been imposed on manufacturing, import, export and use of these compounds. TSECL shall follow provisions of notification and phase out all equipments which uses these substances and planning to achieve CFC free organization in near future.

#### • Batteries (Management and Handling) Rules, 2001:

MoEF vide its notification dtd. 16<sup>th</sup> May, 2001 under the section of 6, 8 and 25 of the Environment (Protection) Act, 1986 has put certain restriction on disposal of used batteries and its handling. As per the notification it is the responsibility of bulk consumer (TSECL) to ensure that used batteries are not disposed of, in any manner, other than by depositing with the dealer/manufacturer/registered recycler/importer/reconditioner or at the designated collection centres and to file half yearly return in prescribed form to the concerned State Pollution Control Board.

## Hazardous and other Wastes (Management and Transboundary Movement) Rules, 2016:

Vide notification dated 4th April, 2016 under the EPA, 1986, MoEFCC notified rules for environmentally sound management of hazardous wastes to ensure that the hazardous wastes are managed in a manner which shall protect health and the environment against the adverse affects that may result from such waste. The used transformer oil and their tank bottom sludge has been declared as hazardous wastes vide this notification.

TSECL, being an occupier of transformer oil shall comply with the provisions of the said rules (MoEFCC notification dated 4th April 2016), if the practice of storing of used oil is maintained. In case it is decided to outsource the process of recycle of used oil to registered recycler as per the provisions of notification then TSECL shall submit the desired return in prescribed form to concerned State Pollution Control Board at the time of disposal of used oil.

#### E-waste (Management and Handling) Rules, 2011:

Vide notification dated 12th May 2011 under the EPA, 1986, MoEF notified rules for environmentally sound management of e-waste to ensure that e-waste are managed in a manner which shall protect health and the environment against the adverse affects that may result from hazardous substance contained in such wastes. Thus, it is the responsibility of the bulk consumer (TSECL) to ensure that e-waste generated is channelized to authorized collection center(s) or registered dismantler(s) or recycler(s) or is return to the pick-up of take back services provided by the producer. TSECL, being

a bulk consumer of electrical and electronics equipments shall maintain the record as per Form-2 for scrutiny by State Pollution Control Board.

#### • The Biological Diversity Act, 2002:

Under the United Nations Convention on Biological Diversity signed at Rio de Janeiro on the 5<sup>th</sup> June, 1992 of which India is also a party, GoI has enacted the Biological Diversity Act, 2002 to provide for conservation of biological diversity, sustainable use of its components and fair and equitable sharing of the benefits arising out of the use of biological resources, knowledge and for matters connected therewith. As per the provision of act certain area which are rich in biodiversity and encompasses unique and representative ecosystems are identified and designated as Biosphere Reserve to facilitate its conservation. All restrictions applicable to protected areas like National Park & Sanctuaries are also applicable to these reserves TSECL will abide by the provision of act wherever applicable, and will try to totally avoid these biosphere reserves while finalizing the route alignment.

#### The Scheduled Tribes & Other Traditional Forest Dwellers (Recognition of Forest Rights) Act, 2006

This act recognizes and vests the forest rights and occupation in forest land to forest dwelling. Scheduled Tribes and other traditional forest dwellers who have been residing in such forests for generations but whose rights could not be recognized.

The definitions of forest dwelling schedule tribes, forestland, forest rights, forest villages, etc. have been included in Section 2 of the Act. The Union Ministry of Tribal Affairs (MoTA) is the nodal agency for implementation of the Act while field implementation is the responsibility of the respective State government agencies. Its implementation has also been linked with forest clearance process under Forest (Conservation) Act, 1980 w.e.f. August 2009 by MoEF. TSECL shall abide by the provisions of the act if any portion of the transmission line is passing through forest land, in occupation of the forest dwelling scheduled tribes and other traditional forest dwellers for laying of transmission lines. However, for linear projects including transmission lines obtaining of NoC from the gram sabha has been exempted for the requirement of FRA compliance as per MoEF circular dated 5<sup>th</sup> February 2013 and 15<sup>th</sup> January 2014.

#### 3.1.3 FUNDING AGENCY:

For TSECL, mandatory environment requirements with respect to WB Operational Policies are as follows:

#### World Bank (WB) Operational Policies (OP) 4.01: Environmental Assessment

The policy objective is to ensure the environmental and social soundness and sustainability of investment projects and support integration of environmental and social aspects of projects in the decision-making process.

TSECL takes remedial measures to prevent, minimize, mitigate, or compensate for adverse impact and improve environmental performance. Environment Assessment will take into account the natural environment, human health and safety, and social aspects and trans- boundary and global environmental aspects. During EA process public is also informed at every stage of project execution and their views are

considered during decision-making process. Accordingly, in the present case E & S aspects of the project have been assessed and integrated into management procedures.

#### World Bank OP 4.04: Natural Habitats

The policy objective is to promote sustainable development by supporting the protection, conservation, maintenance, and rehabilitation of natural habitats and their functions. However, this policy will not trigger the instant project as it does not involve any natural habitats such as biodiversity area, protected area, sacred groves etc.

#### World Bank OP 4.11: Physical Cultural Resources

The policy objective is to preserve PCR and in avoiding their destruction or damage. PCR includes resources of archeological, paleontological, historical, architectural, and religious (including graveyards and burial sites), aesthetic, or other cultural significance. This policy is not applicable as the present project does not encroach upon any such resources.

#### World Bank OP 4.36: Forests

The objective of this policy is to realize the potential of forests to reduce poverty in a sustainable manner, integrate forests effectively into sustainable economic development, and protect the vital local and global environmental services and values of forests. This policy is not applicable as the instant project does not involve any forest area.

#### 3.2. SOCIAL

#### 3.2.1 CONSTITUTIONAL PROVISIONS

Constitutional provisions in regard to social safeguards are well enshrined in the preamble such as **JUSTICE**, social, economic and political; **LIBERTY** of thought, expression, belief, faith and worship; **EQUALITY** of status and of opportunity; **FRATERNITY** assuring the dignity of the individual and the unity and integrity of the Nation. Fundamental Rights and Directive Principles guarantee the right to life and liberty. Health, safety and livelihood have been interpreted as part of this larger right. Social safeguards provisions are dealt in detail in different Article such as Article-14, 15 17, 23, 24, 25, 46, 330, 332 etc. TSECL shall implement the said constitutional provision in true sprit to fulfill its environmental and social obligations and responsibilities.

#### 3.2.2 MANDATORY REQUIREMENTS (NATIONAL)

## • The Right to Fair Compensation and Transparency in Land Acquisition Rehabilitation and Resettlement Act, 2013 (RFCTLARRA):

Govt. of India replaced the old Land Acquisition Act, 1894 and notified the new RFCTLARRA, 2013 which came into force from 1<sup>st</sup> January 2014. This act ensures appropriate identification of the affected families/households, fair compensation and rehabilitation of titleholders and non-titleholders. However, the new act i.e. RFCTLARRA, 2013 authorizes State Govt. (i.e. GoT) or its authorized Government agency to complete the whole process of acquisition of private land including Social Impact Assessment (SIA), Action Plan for R&R (i.e. Rehabilitation and Resettlement) &

its implementation and the TSECL responsibility is limited to identification and selection of suitable land based on technical requirement and ensuring budget allocation.

#### Rights of Way and Compensation under Electricity Act, 2003:

The Electricity Act, 2003 has a provision for notifying transmission company under section 164 (B) to avail benefits of eminent domain provided under the Indian Telegraph Act, 1885. Under this section TSECL may seeks for GoT authorization to exercise all the powers that the Telegraph authority possesses and can spot, construct and erect towers without acquiring the land. Moreover, all damages due to its activity shall be compensated at market rate. In case of agricultural or private land the provisions of section- 67 and/or section- 68 (5 & 6) of the Electricity Act, 2003 and section- 10 of the Indian Telegraph Act, 1885 are followed for assessment and payment of compensation towards such damages.

Besides, Ministry of Power guidelines of 15th Oct'15 provides land compensation cost @ 85% of tower base and @ 15% of line corridor subject to adoption by the respective States. Since Govt. of Tripura has not adopted the said guideline yet, the prevailing practice of 100% compensation for tower base only shall be paid in addition to normal tree crop compensation to the affected farmers/ land owners.

#### 3.2.3 FUNDING AGENCY

For TSECL, mandatory social requirements with respect to WB Operational Policies are as follows:

#### World Bank OP 4.12: Involuntary Resettlement

This policy covers direct economic and social impacts both resulting from Bank-assisted investment projects, and are caused by the involuntary taking of land. To avoid or minimize involuntary resettlement and, where this is not feasible, assist displaced persons in improving or at least restoring their livelihoods and standards of living in real terms relative to pre-displacement levels or to levels prevailing prior to the beginning of project implementation, whichever is higher. However, this policy is not applicable in the instant case as there is no involvement of involuntary resettlement.

#### World Bank OP 4.10: Indigenous People (IP)

This policy contributes to the Bank's mission of poverty reduction and sustainable development by ensuring that the development process fully respects the dignity, human rights, economies, and cultures of Indigenous Peoples. The objective is to design and implement projects in a way that fosters full respect for indigenous peoples" so that they receive culturally compatible social and economic benefits, and do not suffer adverse effects during the development process. The project shall ascertain broad community support for the project based on social assessment and free prior and informed consultation with the affected Tribal community, if any. However, this policy is not applicable in the instant case as there is no IP involved.

## SECTION – IV: APPROACH FOR ROUTE/ SITE SELECTION

#### 4.0 ROUTE SELECTION - (ASSESSMENT & MANAGEMENT PROCESS)

At the system planning stage itself one of the factors that govern the evolution of system is the possible infringement with the forest. Wherever such infringements are substantial, different alternative options are considered. The route/ site selection criteria followed is detailed below:

While identifying the distribution system, preliminary route selection is done by TSECL based on the Survey of India Topo sheets, Forest Atlas (Govt. of India's Publication) and Google Maps etc. During route alignment all possible efforts are made to avoid the forest area involvement completely or to keep it to the barest minimum, whenever it becomes unavoidable due to the geography of terrain or heavy cost involved in avoiding it. Since the propose 33 KV lines are mostly routed along existing road, possibility of involvement of environmental and social sensitive areas quite remote.

#### 4.1.1 STUDY OF ALTERNATIVES

#### **Environmental Criteria for Route selection**

For selection of optimum route, the following points are taken into consideration:

- (i) The route of the proposed distribution lines aligned to existing road avoiding habitation area.
- (ii) Any monument of cultural or historical importance is not affected by the route of the distribution line.
- (iii) The proposed route of distribution line does not create any threat to the survival of any community with special reference to Tribal Community.
- (iv) The proposed route of distribution line does not affect any public utility services like playgrounds, schools, other establishments etc.
- (v) The line route does not pass through any National Parks, Sanctuaries etc.
- (vi) The line route does not infringe with area of natural resources.

In order to achieve this, TSECL undertakes route selection for individual distribution lines in close consultation with representatives of concerned Forest Department and the Department of Revenue. Although under the law, TSECL has right of eminent domain yet alternative alignments are considered keeping in mind the above-mentioned factors during site selection, with minor alterations often added to avoid environmentally sensitive areas and settlements at execution stage.

- As a rule, alignments are generally routed along existing roads, whenever possible.
- Similarly, forests are avoided to the extent possible, and when it is not possible, a
  route is selected in consultation with the local Divisional Forest Officer, that
  causes minimum damage to existing forest resources.
- Alignments are selected to avoid wetlands and unstable areas for both financial and environmental reasons.

In addition, care is also taken to avoid National parks, Sanctuaries, Eco-sensitive zones, Tiger reserves, Biosphere reserves, Elephant corridors and IBA sites etc. Keeping above in mind the routes of proposed lines under the project have been so aligned that it takes care of above factors. As such different alternatives for distribution lines were studied (**Annexure-1**) with the help of Govt. published data like Forest atlas, Survey of India etc. and Google Maps to arrive at most optimum route which can be taken up for detailed survey and assessment of environmental & social impacts for their proper management.

## 1. EVALUATION OF ALTERNATIVE ROUTE ALIGNMENT FOR 33kV S/C LINE FROM GOKULNAGAR (NEW) 132/33KV S/S TO SEKERKOTE (NEW) 33/11KV S/S

Three (3) different alignments were studied with the help of published data/Topo-maps/Google Maps and walkover survey to arrive at most optimum route for detailed survey. The comparative details of these three alternatives in respect of the proposed line are as follows:

S.N	Description	Alternative-I	Alternative-II	Alternative-III
1.	Route particulars (BEE	LINE LENGTH :- 1.7	KM)	
i.	Route Length (km)	2.465	3.442	3.493
ii.	Terrain			
	Hilly (Gentle slope)	N.A.	N.A.	N.A.
	Plain	100%	100%	100%
2.	<b>Environmental Impacts</b>			
i.	Name of District through which the line passes	West Tripura	West Tripura	West Tripura
ii.	Town in alignment	Gokulnagar/	Gokulnagar/	Gokulnagar/
		Darogabari	Darogabari	Darogabari
iii.	House within ROW	Nil	Few	Few
iv.	Forest involvement in Ha/km	Ni	Ni	Ni
V.	Type of Forest (RF/PF/Mangrove/Wild life Area/Elephant corridor/Biodiversity Hotspots/Biosphere Reserve/Wetlands or any other env. sensitive area.	N.A.	N.A.	N.A.
vi.	Density of Forests	N.A.	N.A.	N.A.
vii.	Type of flora	Paddy	Paddy	Rubber & Paddy
viii.	Type of fauna	Ni	Ni	Ni
ix.	Endangered species, if any	N.A.	N.A.	N.A.
Χ.	Historical/cultural monuments	Ni	Ni	Ni
xi.	Any other relevant information	Ni	Ni	Ni
3	Compensation			

S.N	Description	Alternative-I	Alternative-II	Alternative-III	
i.	Crop (Non Forest	1.23 lakh	1.72 lakh	1.75 lakh	
	@ 0.5 lakh/km)				
ii.	Forest (CA+NPV)	N.A.	N.A.	N.A.	
4.	Major Crossings				
i.	Highway (NH/ SH)				
	NH	1	1	1	
		NH-44(Agartala-Sabroom)	NH-44(Agartala- Sabroom)	NH-44(Agartala-Sabroom)	
	Local/Village Road	3	3	5	
ii.	Power line				
	33kV	2	Ni	2	
	11KV	5	Ni	5	
	LT	6	8	5	
iii.	Railway line	1	1	1	
iv.	River crossing	Ni	Ni	Ni	
5.	Overall Remarks	Preferred Route considering shortest line length	Not preferred due to higher line length	Not preferred due to higher line length and rubber plantation area	

None of the three alternatives involve forest area. However, from the above comparative analysis, it is clear that Alternative-I is the shortest route of all the three routes studied and doesn't involved rubber plantation area. Hence, Alternative-I is found to be most optimum route and recommended for detail survey.

# 2. EVALUATION OF ALTERNATIVES ROUTE ALIGNMENT FOR 33kV S/C LINE FROM SEKERKOTE (NEW) 33/11KV S/S TO TAPPING POINT OF BADHARGHAT-JANGALIA LINE

Three (3) different alignments were studied with the help of published data/Topo-maps/Google Maps and walkover survey to arrive at most optimum route for detailed survey. The comparative details of these three alternatives in respect of the proposed line are as follows:

S.N	Description	Alternative-I	Alternative-II	Alternative-III				
1.	Route particulars (BEE LINE LENGTH :- 1.0 KM)							
iii.	Route Length (km)	1.709	2.289	2.699				
iv.	Terrain							
	Hilly (Gentle slope)	N.A.	N.A.	N.A.				
	Plain	100%	100%	100%				
2.	<b>Environmental Impacts</b>							
xii.	Name of District through which the line passes	West Tripura	West Tripura	West Tripura				
xiii.	Town in alignment	Chowmuhani	Chowmuhani	Chowmuhani				
xiv.	House within ROW	Nil	Nil	Nil				
XV.	Forest involvement in Ha/km	Nil	Nil	Nil				

S.N	Description	Alternative-I	Alternative-II	Alternative-III
xvi.	Type of Forest (RF/PF/Mangrove/Wildl ife Area/Elephant corridor/Biodiversity Hotspots/Biosphere Reserve/Wetlands or any other environmentally sensitive area.	N.A.	N.A.	N.A.
xvii.	Density of Forests	N.A.	N.A.	N.A.
xviii.	Type of flora	Paddy	Paddy	Rubber & Paddy
xix.	Type of fauna	Nil	Nil	Nil
XX.	Endangered species, if any	N.A.	N.A.	N.A.
xxi.	Historical/cultural monuments	Nil	Nil	Nil
xxii.	Any other relevant information	Nil	Nil	Nil
3	Compensation			
i.	Crop (Non Forest @ 0.5 lakh/km)	0.85 lakh.	1.14 lakh	1.35 lakh
ii.	Forest (CA+NPV)	N.A.	N.A.	N.A.
4.	Major Crossings			
i.	Highway (NH/SH)			
	NH	1 NH-44(Agartala-Sabroom)	1 NH-44(Agartala- Sabroom)	1 NH-44(Agartala-Sabroom)
	Local/ Village Road	5	5	7
ii.	Power line			
	132kV	1	1	1
	11KV	2	2	2
	LT	2	2	7
iii.	Railway line	1	1	1
iv.	River crossing	Nil	Nil	Nil
5.	Overall Remarks	Preferred Route considering shortest line length	Not preferred due to higher line length	Not preferred due to higher line length and rubber plantation area

None of the three alternatives involve forest area. However, from the above comparative analysis, it is clear that Alternative-I is the shortest route of all the three routes studied and doesn't involved rubber plantation area. Hence, Alternative-I is found to be most optimum route and recommended for detail survey.

## 3. EVALUATION OF ALTERNATIVES ROUTE ALIGNMENT FOR 33kV S/C Line from Gokulnagar (New) 132/33kV S/S to Tapping point of Badharghat-Jangalia Line

Three (3) different alignments were studied with the help of published data/Topo-maps/Google Maps and walkover survey to arrive at most optimum route for detailed

survey. The comparative details of these three alternatives in respect of the proposed line are as follows:

S.N	Description	Alternative-l	Alternative-II	Alternative-III
1.	Route particulars (BEE	LINE LENGTH :- KI	VI)	
i.	Route Length (km)	5.374	7.975	9.108
ii.	Terrain			
	Hilly (Gentle slope)			
	Plain	100%	100%	100%
2.	<b>Environmental Impacts</b>			
i.	Name of District through which the line passes	West Tripura	West Tripura	West Tripura
ii.	Town in alignment	Bishalghar	Bishalghar	Bishalghar
iii.	House within ROW	Nil	Few	Few
iv.	Forest involvement in Ha/km	NIL	NIL	NIL
V.	Type of Forest (RF/PF/Mangrove/Wildl ife Area/Elephant corridor/Biodiversity Hotspots/Biosphere Reserve/Wetlands or any other environmentally sensitive area.	N.A.	N.A.	N.A.
vi.	Density of Forests	N.A.	N.A.	N.A.
vii.	Type of flora	Nil	Rubber	Rubber
viii.	Type of fauna	Nil	Nil	Nil
ix.	Endangered species, if any	N.A.	N.A.	N.A.
X.	Historical/cultural monuments	Nil	Nil	Nil
xi.	Any other relevant information	Nil	Nil	Nil
3	Compensation	T	T	
i.	0.5 lakh/km)	2.69 lakh	3.99 lakh	4.55 lakh
ii.	,	N.A.	N.A.	N.A.
4.	Major Crossings	T	T	
i.	Highway (NH/SH)			
	NH	2	2	0
	SH/ Major District Road	NIL	5	9
ii.	Power line	4	4	4
	400kV	1	1	1
	66KV	2	7	2
	11kV LT	6	17	10 12
<u></u>	LÍ	11	17	IZ

S.N	Description	Alternative-I	Alternative-II	Alternative-III
iii.	Railway line	1	1	1
iv.	River crossing	NIL	NIL	NIL
6.	Overall Remarks	Preferred Route considering shortest line length	Not preferred due to higher line length and involvement of houses/crossing & rubber plantation	Not preferred due to higher line length and involvement of houses/crossing & rubber plantation

None of the three alternatives involve forest area. However, from the above comparative analysis it is clear that Alternative-I is the shortest route, does not involve any ROW issue (houses/crossings) and rubber plantation area like in other alternatives. Hence, Alternative-I is found to be most optimum route and recommended for detail survey.

# SECTION – V: POTENTIAL ENVIRONMENTAL IMPACTS, THEIR EVALUATION AND MANAGEMENT

#### 5.0 IMPACT DUE TO PROJECT LOCATION AND DESIGN

Environmental impacts of Distribution (T & D) projects are not far reaching and are mostly localized to RoW (refer Table- 5.1). Fig.1 depicts the base of 33 kV distribution line (Single & H pole). Moreover, the actual impact and area of influence is restricted to 1.52 mts only in single pole as there is hardly any sag and therefore swing of conductor is also negligible (Fig.-1a). These 33 kV lines are drawn mostly on single pole but in case of turning/angle the H type pole is used for safety purpose where area of influence/impact may increase up to 3.1 mts (Fig- 1b). In addition to this, safety provisions like guard wire is also provided to arrest sudden fall of conductor due to snapping which also help in avoiding accidents and possible electrocution including that of wildlife (refer Fig- 1a). All possible impacts of distribution lines up to 33 kV voltage can be further minimized by careful route selection. In order to get latest information and further optimization of route, modern survey techniques/tools like GIS, GPS are also Introduction of GIS and GPS in route selection result in access to updated/latest information, through satellite images and further optimization of route having minimal environmental impact. Although, all possible measures have been taken during the finalization of route alignment for the proposed lines but due to peculiarity of terrain and demography of the area where subprojects are being implemented, some environmental impacts may be there. The explanations in brief with regard to specific environment review criteria based on preliminary survey are as follows:

Table- 5.1: RoW Width & Clearance between Conductors and Trees

Transmission Voltage	Max. RoW (In Meters)	Min. Clearance (in Meters) between conductor & Trees *
33 kV	15	2.8

As per IS: 5613 and MoEF guidelines finalized in consultation with CEA

#### (i) Resettlement

As per existing law, land is not acquired for construction of transmission/ distribution lines. As described earlier all measures are undertaken by TSECL at the line routing stage itself to avoid habitation area and hence, issue related to resettlement is not envisaged. However, some damages/ disturbances can happen temporarily which is limited to construction period only which will be compensated for all such damages.

#### (ii) Land value depreciation

It is evident that electric power being an enabler sector acts as a catalyst for the growth and development of areas having accessibility to it. Based on past experience land prices are generally expected to rise in the areas receiving power. Moreover, distribution lines are primarily intended to provide power supply to populated area which will boost the economic status as well as land price of the area, thus, outweighing possible negative impacts, if any.

#### (iii) Historical/cultural monuments/value

As per the policy of route selection, only that route alignment is finalized which avoids all the historical and cultural monuments. As per the preliminary assessment carried out during finalization of route alignment in consultation with State revenue authorities and Archaeological Survey of India (ASI), no such monuments are coming in the proposed route alignments. Moreover, utmost care shall be taken during detailed survey to avoid such areas. However, during excavation, if any treasure, archaeological artifacts are found the same shall be intimated in writing to Collector/Archaeology department as per the provisions of Section-4 of "Indian Treasure Trove Act, 1878 as amended in 1949". The Collector shall initiate further action for its safe custody or its shifting to Treasury/ Secure place. The construction activity may be suspended temporarily during this process

#### (iv) Lines into precious ecological areas

As already explained all precautions have been taken to avoid routing of line through forest and protected areas like national park/sanctuaries. Accordingly, no forest and protected areas involvement like Wildlife Sanctuary, National Parks, Biosphere Reserves etc. is involved in the instant project.

#### (v) Lines into other valuable lands

Impacts on agricultural land will be restricted to the construction phase and when largescale maintenance measures are required. The proposed distribution lines will pass mostly along existing roads and agricultural fields. As per existing law, land for tower/pole and right of way is not acquired and agricultural activities are allowed to continue after construction activity and TSECL pays compensation for tree, crop and other damages.

In areas where distribution lines will traverse agricultural land, compensation will be paid to owners for any crop damage incurred as a result of construction activities. TSECL field staff will consult affected villagers and local revenue dept. and apprise him about the project and likely tower locations, which shall be erected in the agricultural land, for compensation. Revenue dept. after evaluating the land loss due to construction activity and crop damages based on productivity of land arrives at the compensation cost which is paid to farmer. Agricultural activities will be allowed to continue following the construction period. If bunds or other on-farm works are disturbed during construction or maintenance, they will be restored to the owner's satisfaction following cessation of construction or maintenance activities. In the event that private trees are felled during construction or maintenance operations, compensation will be paid to the owner in an amount determined by the estimated loss of products from the tree over an eight-year period (for fruit bearing trees). Accordingly, budgetary provision of **Rs. 10.72 lakh** has been made in the cost estimate to meet these expenses. The procedure for providing tree and crop compensation is described in **Annexure-2.** 

#### (vi) Interference with other utilities and traffic

As per regulations enacted by Government of India, it is mandatory for TSECL to seek clearance prior to construction from department of Railways, Telecommunications and wherever necessary from aviation authorities that are likely to be affected by the

construction of transmission/distribution lines. The transmission/distribution lines affect nearby telecommunication circuits by causing electrical interference. A standing committee i.e. Power Telecom Co-ordination Committee (P.T.C.C.) has been constituted by Government of India to plan and implement the mitigating measures for the induced voltage which may occur to nearby telecom circuit and suggest necessary protection measures to be adopted. The committee suggests measures like rerouting of the telecom circuits, conversion of overhead telecom circuits into cables etc. to minimize the interference.

The cost of such measures is determined by the Committee on the basis of prevailing norms and guidelines. Though the exact cost to mitigate the impacts of induction in neighboring telecom circuits would vary from case to case, the cost on an average works out to be Rs.50000/- per km. Provision to meet these expenses has been made in the cost estimate for the same for transmission line proposed under the instant scheme.

The main approach road for accessing the sub-project area is National Highway (NH) - 44 (Tripura), which connects various construction sites including proposed substations through various state, district and village roads. The volume of traffic on the NH-44 is quite low. It may be judged from the fact that this Tripura portion of NH-44 from Churaibari to Sabroom near Bangladesh border was decided to be upgraded to 4 lanes by National Highway Authority of India (NHAI) in 2007. However, due to low density of traffic, it has now been taken up for 2 laning instead of 4 laning as decided earlier. Volume on these inter connected road is quite negligible as it comprises of mostly small vehicles. Therefore, we don't foresee any steep rise in volume of traffic due to mobilization for said projects.

Similarly, wherever distribution line crosses the railway, clearance is taken from that department. In general, the system is planned and executed in such a way that adequate clearance is maintained between line on the one hand, and railways, civil aviation and defense installations on the other.

#### (vii) Interference with drainage pattern

As the distribution lines are constructed aerially and the blockage of ground surface is limited to area of pole footings, which is a very shallow excavation and hence, there is little possibility of affecting drainage pattern. However, management measures as specified in EMP (refer clause - 8) like appropriate siting of poles shall be undertaken during detailed alignment survey and design to avoid any incidence of flooding hazards of loss of agricultural production due to interference with drainage patterns or irrigation channels.

#### 5.1 ENVIRONMENTAL PROBLEMS DUE TO DESIGN

#### (i) Escape of polluting materials

The equipments installed on lines are static in nature and do not generate any fumes or waste materials. However, detailed specification with respect to equipment design has been included in tender document to avoid any incidence of land and water contamination. Apart from this, solid waste like packing materials, cables, aluminium conductor, sand, aggregate material, cements and steel generated during construction is carefully handled and removed from site.

#### (ii) Explosion/fire hazards

During the survey and site selection for distribution lines, it has been ensured that these are kept away from oil/gas pipelines and other sites with potential for creating explosions or fires. Fires due to flashover from lines can be a more serious problem in forest. However, adequate safety measures shall be taken to avoid such incidence and has been included in EMP (refer clause – 15 & 39). Apart from this, state of art safety instruments is installed in the substations on both the ends so that line gets tripped within milliseconds in case of any fault.

#### (iii) Erosion hazards due to inadequate provision for resurfacing of exposed area

Construction of 33 kV line involves only small-scale excavation of area and soil excavation is limited to 0.72 m3 for each pole. It is estimated that a total of approx. 192.24 m3 (267 X 0.72) of excavated materials will be generated for construction of 267 nos. of poles under present scheme. However, most of these excavated materials (about 80-90%) will be used for re-filling after construction work is over and remaining materials will be disposed properly as detailed out in EMP (refer clause – 17 & 19). Moreover, the topsoil disturbed during the development of sites will be stored properly and used to restore the top surface of the platform. Left over infertile and rocky material will be dumped at carefully selected dumping areas and used as fill for foundations and leveling. Hence, possibility of erosion of exposed area due to construction activity is negligible.

#### (iv) Environmental aesthetics

Since poles are narrow structure and place at a span of 100m, there would not be any significant impacts on visual aesthetics of the localities it is passing through.

#### (v) Noise/vibration nuisances

Since the project includes only construction of 33 kV distribution line without any involvement of major excavation/ civil work and use of heavy machinery/vehicle, there wouldn't be any appreciable level of noise generation due to such intervention.

#### (vi) Blockage of Wildlife passage

Since, the proposed distribution lines don't pass through any forest, protected area or migratory paths of wildlife like elephant corridor, any possibility of electrocution to wildlife is not anticipated.

#### 5.2 ENVIRONMENTAL PROBLEMS DURING CONSTRUCTION PHASE

#### (i) Uncontrolled silt runoff

As already explained, each pole foundation will generate a maximum of 0.72 m3 excavated earth which will be reutilized for refilling and levelling. Since, the distribution lines are passing through plain area only, issue related to uncontrolled silt runoff is not envisaged. However, to avoid any possibility of silt runoff, excavation of pole foundation shall be avoided during rain.

#### (ii) Nuisance to nearby properties

As described above, all the construction activities will be undertaken through the use of small mechanical devices e.g. tractors and manual labour which are very temporary in nature. Therefore, nuisance to the nearby properties is not anticipated.

#### (iii) Interference with utilities and traffic and blockage of access way

During construction activity adequate care/caution is taken so as not to cause any hindrance to the movement of traffic. Stringing at the construction stage is carried out during lean traffic period in consultation with the local villagers and concerned authorities. Apart from this, safety precaution like barricading of work area and placement of visible signage shall be undertaken to avoid any unforeseen incident.

#### (iv) Inadequate resurfacing for erosion control

Since, the poles for the proposed distribution lines are to be constructed in plain area possibility of soil erosion is quite remote. However adequate steps shall be taken to resurface the area as soon as construction is over. Further, construction is generally undertaken in dry/non-monsoon period.

#### (v) Inadequate disposition of borrow area

As mentioned earlier the distribution poles foundations involve excavations on small scale basis and the excavated soil is reutilized for back filling. As such acquisition/opening of borrow area is not needed.

#### (vi) Protection of Worker's health/safety

All health and safety issues and their management aspects are integral part of project/contract specific safety plan (Annexure-3) which is also part of contract condition. Various aspects such as work and safety regulations, workmen's compensation, insurance are adequately covered under the General Conditions of Contract (GCC), a part of bidding documents. Project is executed as per the approved plan and is regularly monitored by dedicated Safety personnel. Moreover, for strict compliance of safety standard/plan a special provision as a deterrent has been added in the contract which provides for a heavy penalty of Rs.10 lakhs for each accidental death and Rs1.0 lakh/each for any injury and is deducted from the contractor's payment and paid to the deceased/affected family (Annexure-4).

TSECL maintains safety as a top priority and has framed guidelines/checklist for workers' safety as its personnel are exposed to live EHV apparatus and transmission/ distribution lines. These guidelines/checklists include work permits & safety precautions for work on the transmission lines both during construction and operation (Annexure -5) and is regularly monitored by site in-charge. In addition, training is imparted to the workers in fire fighting and safety measures. Standard safety tools like helmet, safety belt, gloves etc. are provided to them in accordance to the provisions of Safety Rules. First aid facilities will be made available with the labour gangs, and doctors called in from nearby towns when necessary. The number of outside (skilled) labourers will be quite small, of the order of 10-12 people per group and remaining workforce of unskilled labourers will be comprised of mostly local people. As per policy/norms preference shall be given to the eligible local labor having required skills a specific clause has been incorporated in contract conditions (refer clause- 22.2.1 of GCC) for compliance of Workers are also covered by the statutory Workmen same by Contractor. (Compensation) Act. Regular health checkups are conducted for construction workers. The construction sites and construction workers' houses will be disinfected regularly if required. In order to minimize/checking of spread of socially transmitted diseases e.g. HIV/AIDS etc. TSECL will conduct awareness building programs on such issues for the construction workers.

#### 5.3 ENVIRONMENTAL PROBLEMS RESULTING FROM OPERATION

#### (i) O&M Staff/Skills less than acceptable resulting in variety of adverse effects

The O&M program is normally implemented by substation personnel for both the lines as well as substations. Monitoring measures employed include patrolling and thermovision scanning.

The supervisors and managers entrusted with O&M responsibilities are intensively trained for necessary skills and expertise for handling these aspects. A monthly preventive maintenance program will be carried out to disclose problems related to cooling oil, gaskets, circuit breakers, vibration measurements, contact resistance, condensers, air handling units, electrical panels and compressors. Any sign of soil erosion is also reported and rectified. Monitoring results are published monthly, including a report of corrective action taken and a schedule for future action.

#### 5.4 CRITICAL ENVIRONMENTAL REVIEW CRITERIA

#### (i) Loss of irreplaceable resources

The distribution projects do not involve any large scale excavation. In the present scheme, only distribution lines are to be constructed on poles for which area of land affected is insignificant and will not result in loss of valuable resources. Further, the subject distribution lines are not passing through any forest area.

#### (ii) Accelerated use of resources for short-term gains

The subprojects will not be making use of any natural resources occurring in the area during construction as well as maintenance phases. The construction material such as pole members, cement etc. shall come from factories while the excavated soil shall be used for backfilling to restore the surface. During construction of line very small quantity of water is required which is met from nearby existing source or through tanker. Hence it may be seen that the activities associated with implementation of subject project shall not cause any accelerated use of resources for short term gains.

#### (iii) Endangering of species

As described earlier, no endangered species of flora and fauna exist in the subprojects area is getting affected; thus, there is no possibility of endangering/ causing extinction of any species.

#### (iv) Promoting undesirable rural to urban migration

The subprojects will not cause any submergence or loss of land holdings that normally trigger migration. It also does not involve acquisition of any private land holdings. Hence, there is no possibility of any migration.

#### 5.5 PUBLIC CONSULTATION:

Public consultation/information is an integral part of the project implementation. Public is informed about the project at every stage of execution. During survey also TSECL site officials meet people and inform them about the routing of transmission lines. During the

construction, every individual, on whose land pole is erected and people affected by RoW, are consulted. Apart from this, Public consultation using different technique like Public Meeting, Small Group Meeting, Informal Meeting shall also be carried out during different activities of project cycle. During such consultation the public are informed about the project in general and in particular about the following:

- Complete project plan (i.e. its route and terminating point and substations, if any, in between);
- Measures taken to avoid public utilities such as school, hospitals, etc.;
- Other impacts associated with lines and TSECL approach to minimizing and solving them;
- Compensation process for trees and crop damages.

In the instant project many group meetings were organized (informally and formally) in different villages where the interventions are likely to happen. Village women folk have actively participated in these meetings. During the these consultation the details of line and its importance were explained to the villagers by the officials of TSECL and POWERGRID. The consultation was arranged in interactive way and queries about routing of line avoiding heavily populated area/houses, improvement of power supply, engagement of local people in construction activity etc were replied. The initiative was appreciated by the villagers and they assured to extend their cooperation for construction of the said subprojects. The process of such consultation shall continue during project implementation and even during O&M stage. Details of above public consultation including photographs of the meeting are enclosed as **Annexure-6**.

#### 5.6 CONCLUSIONS

From the above discussion, it seems that the area is rich in natural forest resources. But careful route selection following the principle of avoidance, ecologically sensitive areas like National Park / Wildlife Sanctuaries & Forest have been avoided completely. The infrastructural constraints are very real and pose a limiting factor on the development of the area. Electricity being the major enable factor the above distribution project would facilitate overall development of the area.

## SECTION – VI: PROJECT IMPLEMENTATION ARRANGEMENT & MONITORING

#### 6.0 ADMINISTRATIVE ARRANGEMENT FOR PROJECT IMPLEMENTATION

Ministry of Power (MoP), GoI has appointed POWERGRID as Design cum Implementation Supervision Consultant (i.e. Project Management Consultant-PMC) and now redesignated as Implementing Agency (IA). However, the ownership of the assets shall be with respective State government or State Utilities, which upon progressive commissioning shall be handed over to them for taking care of Operation and Maintenance of assets. The arrangement for monitoring and reviewing of project from the perspective of environment and social management will form part of overall arrangements for project management and implementation environment. Following implementation arrangement has been proposed at different levels for smooth implementation of this project;

**Central Project Implementation Unit (CPIU)** - A body responsible for coordinating the preparation and implementation of the project and shall be housed within the IA's offices at Guwahati. The "Project-In-Charge" of IA & Head of each of the SPCU shall be a member of CPIU.

**State Project Coordination Unit (SPCU)** – A body formed by the Utility and responsible for coordinating with IA in preparing and implementing the project at the State level. It consists of experts across different areas from the Utility and shall be headed by an officer of the rank not below Chief Engineer, from the Utility.

**Project Implementation Unit (PIU)** – A body formed by the IA, including members of Utility on deputation, and responsible for implementing the Project across the State, with its personnel being distributed over work site & working in close association with the SPCU/ CPIU. PIU report to State level "Project Manager" nominated by the Project-in-Charge of IA. The IA will have a Core team stationed at the CPIU on permanent basis and other IA officers (with required skills) will visit as and when required by this core team. This team shall represent IA and shall be responsible for all coordination with SPCU, PIU, within IA and MoP, GoI. CPIU shall also assist MoP, GoI in monitoring project progress and in its coordination with The Bank.

#### 6.1 REVIEW OF PROJECT IMPLEMENTATION PROGRESS

To enable timely implementation of the project/subprojects, following committee has been setup to review the progress;

A. Joint Co-ordination Committee (JCC): IA and SPCU nominate their representatives in a body called JCC to review the project. IA shall specify quarterly milestones or targets, which shall be reviewed by JCC through a formal monthly review meeting. This meeting forum shall be called as Joint Co-ordination Committee Meeting (JCCM). The IA shall convene & keep a record of every meeting. MoP, GoI and The Bank may join as and when needed. Minutes of the meeting will be shared with all concerned and if required, with GoI and The Bank.

- **B.** High Power Committee (HPC): The Utility in consultation with its State Government shall arrange to constitute a High-Power Committee (HPC) consisting of high-level officials from the Utility, State/ District Administration, Law enforcement agencies, Forest Department. etc. so that various permission/ approvals/ consents/ clearances etc. are processed expeditiously so as to reach the benefits of the Project to the end consumers. HPC shall meet on bimonthly basis or earlier, as per requirement. This forum shall be called as High-Power Committee Meeting (HPCM) and the SPCU shall keep a record of every meeting. Minutes of the meeting will be shared with all concerned and if required, with GoI and The Bank.
- C. Contractor's Review Meeting (CRM): Periodic Review Meeting will be held by officials of PIU with Contractors at field offices, State Head Quarters (PIU location) and if required with core team of IA at Guwahati. These shall be called "Contractor's Review Meeting" (CRM). PIU shall keep a record of all CRMs, which shall be shared with all concerned and if required, with GoI and The Bank.
- **D.** A review will be held among MoP, GoI, The Bank, State Government., Utility and IA, at four (4) months interval or earlier if needed, primarily to maintain oversight at the top level and also to debottleneck issues that require intervention at GoI/ State Government level. Minutes of the meeting shall be prepared by IA and shared with all concerned.

#### 6.2 ENVIRONMENTAL MONITORING IN UTILITY

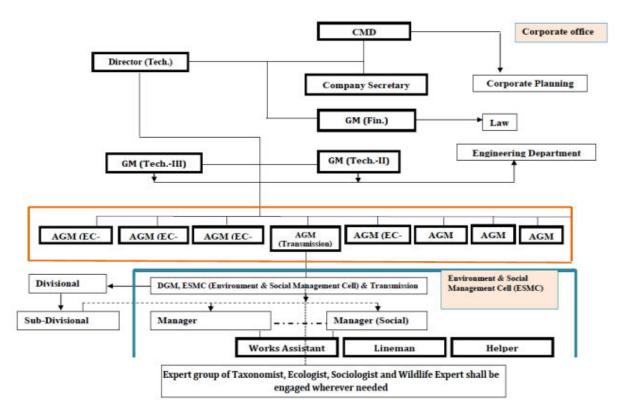
Monitoring is a continuous process for TSECL projects at all the stages, be it the site selection, construction or maintenance.

The success of TSECL lies in its strong monitoring systems. Apart from the Field In-Charge reviewing the progress on daily basis regular project review meetings are held at least on monthly basis at corporate level wherein apart from construction issues the environmental aspects of the projects are discussed and remedial measures taken wherever required. The exceptions of these meetings are submitted to the Directors and Chairman and Managing Director of the Corporation. The progress of various ongoing projects is also informed to the Board of Directors.

TSECL has formed a separate cell at the Circle office level namely Environment and Social Management Cell (ESMC) headed by AGM (Transmission) for proper implementation and monitoring of environmental & social management measures. TSECL organization support structure is depicted in **Exhibit - 3**. Key responsibilities of the ESMC are follows:

- Coordinating environmental and social commitments and initiatives with various multilateral agencies, GoT and MoEF.
- Coordination of all environmental activities related to a project from conceptualization to operation and maintenance stage.
- Advising and coordinating /Site office to carry out environmental and social surveys and route alignment for new projects.
- Advising site offices to follow-up with the state forest offices and other state departments for expediting forest clearances and other E & S issues of various projects.
- Providing a focal point for interaction with the MoEF for expediting forest clearances

- Training of Circle and Site officials on E & S issues arising out of Transmission/ Distribution projects and their management plan.
- Training of other departments to familiarize them with the ESPP document.



**Exhibit – 3: TSECL Support Structure for Safeguard Monitoring** 

A detailed Environment Management Plan (EMP) including monitoring plan for all possible environmental and social impact and its proper management has been drawn (**Table- 6.1**) and will be implemented during various stage of project execution. Since many provisions of EMP are to be implemented by contractor hence for proper monitoring EMP has included in the contract document. A budget estimate towards tree/crop compensation and EMP implementation is detailed at **Annexure-7**.

#### 6.3 GRIEVANCE REDRESSAL MECHANISM (GRM)

Grievance Redress Mechanism (GRM) is an integral and important mechanism for addressing/resolving the concern and grievances in a transparent and swift manner. Many minor concerns of peoples are addressed during public consultation process initiated at the beginning of the project and broadly outlined in Annexure-23 of ESPPF. For handling grievance, TSECL has already a framework in place. To ensure its implementation, Grievance Redress Committee (GRC) will be established at two places, one at the project/scheme level and another at Corporate/HQ level. The GRCs shall include members from TSECL, Local Administration, Village Panchayat Members, Affected Persons representative and reputed persons from the society and representative from the autonomous districts council in case of tribal districts selected/decided on nomination basis under the chairmanship of project head. The composition of GRC shall be disclosed in Panchayat office and concerned district headquarter for wider coverage.

The complainant will also be allowed to submit its complaint to local project official who will pass it to GRC immediately but not more than 5 days of receiving such complaint. The first meeting of GRC will be organized within 15 days of its constitution/disclosure to formulate procedure and frequency of meeting. However, GRC meeting shall be convened within 15 days of receiving a grievance for its solution. GRC endeavor will be to pronounce its decision/ may also refer it to corporate GRC for solution within 30-45 days of receiving grievances. In case complainant/appellant is not satisfied with the decision of GRC they can approach TSECL Corporate level Committee /District Collector or Court of law for solution.

The corporate level GRC shall function under the chairmanship of Director (Technical) who will nominate other members of GRC including one representative from corporate ESMC who is conversant with the environment & social issues. The meeting of Corporate GRC shall be convened within 7-10 days of receiving the reference from project GRC or complainant directly and pronounce its decision within next 15 days.

### **6.4 ENVIRONMENTAL REVIEW:**

Periodic review by higher management including review by Heads of SPCU and CPIU for all environmental and social issues will be undertaken to ensure that EMP and other measures are implemented at site for compliance of agreed policy and management plan.

Table- 6.1: ENVIRONMENT MANAGEMENT PLAN

Clause No.	Project activity/ stage	Potential impact	Proposed mitigation measures	Parameter to be monitored	Measurement & frequency	Institutional responsibility	Implementation schedule
Pre-cor	struction						
1	Location of overhead line towers/ poles/ underground distribution lines and alignment & design	Exposure to safety related risks	Setback of dwellings to overhead line route designed in accordance with permitted level of power frequency and the regulation of supervision at sites.	Tower location and overhead/underground alignment selection with respect to nearest dwellings	Setback distances to nearest houses – once	Implementing Agency (IA)	Part of overhead lines tower/poles/ laying of underground cable sitting survey and detailed alignment survey and design
2	Distribution line design	Exposure to electromagnet ic interference	Line design to comply with the limits of electromagnetic interference from overhead power lines	Electromagnetic field strength for proposed line design	Line design compliance with relevant standards – once	IA	Part of design parameters
3	Location of overhead line towers/poles/ laying of underground distribution line &	Impact on water bodies	Avoidance of such water bodies to the extent possible. Avoidance of placement of tower inside water bodies to the extent of possible	Tower/pole location and overhead/ underground line alignment selection (distance to water bodies)	Consultation with local authorities– once	IA	Part of tower/pole sitting survey and detailed underground /overhead line alignment survey and design
	alignment and design	Social inequities	Careful route selection to avoid existing settlements and sensitive locations	Tower/pole location and overhead/ underground line alignment selection (distance to nearest	Consultation with local authorities/ autonomous councils and land owners – once	IA	Part of detailed tower/pole sitting and overhead/ underground alignment survey and
			Minimise impact on agricultural land	Tower location and overhead/underground line alignment selection (distance to agricultural land)	Consultation with local authorities/ autonomous councils and land owners – once		design

Clause No.	Project activity/ stage	Potential impact	Proposed mitigation measures	Parameter to be monitored	Measurement & frequency	Institutional responsibility	Implementation schedule
	J		Careful selection of site and route alignment to avoid encroachment of socially, culturally and archaeological sensitive areas (i. g. sacred groves, graveyard, religious worship place, monuments etc.)		Consultation with local authorities/ autonomous councils -once		
4	Line through protected area/ precious ecological area	Loss of precious ecological values/ damage to precious species	Avoid siting into such areas by careful site and alignment selection (National Parks, Wildlife Sanctuary, Biosphere Reserves/ Biodiversity Hotspots)	overhead/ underground line alignment selection	Consultation with local forest authorities - once	IA	Part of detailed siting and alignment survey /design
			Minimize the need by using RoW wherever possible	Tower/pole location and overhead/ underground line alignment selection	Consultation with local authorities and design engineers - once	IA	Part of detailed sitting and alignment survey /design
5	Line through identified Elephant corridor / Migratory bird	Damage to the Wildlife/ Birds and also to line	Study of earmarked elephant corridors to avoid such corridors, Adequate ground clearance, Fault clearing by Circuit Breaker, Barbed wire wrapping on towers, reduced spans etc., if applicable	Tower/pole location and overhead/ underground line alignment selection. Minimum/maximum ground clearance	Consultation with local forest authorities – once.  Monitoring – quarterly basis	IA	Part of detailed sitting and alignment survey /design and Operation

Clause No.	Project activity/ stage	Potential impact	Proposed mitigation measures	Parameter to be monitored	Measurement & frequency	Institutional responsibility	Implementation schedule
			Avoidance of established/identified migration path (Birds & Bats). Provision of flight diverter/reflectors, Bird guard, elevated perches, insulating jumper loops, obstructive perch deterrents, raptor hoods etc. 1, if applicable	Tower/pole location and overhead/ underground line alignment selection	Consultation with local forest authorities - once	IA	Part of detailed sitting and alignment survey /design and Operation
6	Line through forestland	Deforestation and loss of biodiversity, edge effect	Avoid siting of line by careful site and alignment selection  Minimise the need by using existing towers, tall towers and RoW, wherever possible	Tower/pole location and overhead/ underground line alignment selection (distance to nearest protected or reserved forest)	Consultation with local authorities – once  Consultation with local authorities and design engineers – once	IA	Part of detailed sitting and alignment survey/design
			Measures to avoid invasion of alien species	Intrusion of invasive species	Consultation with local forest authorities - once		
			Obtain statutory clearances from the Government	Statutory approvals from Government	Compliance with regulations – once for each subproject		
			Consultation with autonomous councils wherever required	Permission/ NOC from autonomous councils	Consultation with autonomous councils – once during tower placement		

<sup>&</sup>lt;sup>1</sup> As per International/National best practices and in consultation with concerned forest/wildlife Authority

Clause No.	Project activity/ stage	Potential impact	Proposed mitigation measures	Parameter to be monitored	Measurement & frequency	Institutional responsibility	Implementation schedule
7	Lines through farmland	Loss of agricultural production/ch ange in cropping pattern	Use existing tower or footings wherever possible	Tower/pole location and overhead/ underground line alignment selection	Consultation with local authorities and design engineers – once	IA	Part of detailed alignment survey and design
			Avoid sitting new towers on farmland wherever feasible	Tower/pole location and overhead/ underground line alignment selection	Consultation with local authorities and design engineers – once		Part of detailed sitting and alignment survey /design
8	Interference with drainage patterns/Irrigation channels	Flooding hazards/ loss of agricultural production	Appropriate sitting of towers/ poles to avoid channel interference	Tower/pole location and overhead/ underground line alignment selection (distance to nearest flood zone)	Consultation with local authorities and design engineers – once	IA	Part of detailed alignment survey and design
Constru	ıction			,			
9	Physical construction	Disturbed farming activity	Construction activities on cropping land timed to avoid disturbance of field crops (within one month of harvest wherever possible).	Timing of start of construction	Crop disturbance – Post harvest as soon as possible but before next crop – once per site	IA (Contractor through contract provisions)	Construction period
10		Noise, vibration and operator safety, efficient operation	Construction equipment to be well maintained.	Construction equipment – estimated noise emissions	Complaints received by local authorities – every 2 weeks	IA (Contractor through contract provisions)	Construction period
		Noise, vibration, equipment wear and tear	Turning off plant not in use.	Construction equipment – estimated noise emissions and operating schedules	Complaints received by local authorities – every 2 weeks	IA (Contractor through contract provisions)	Construction period

Clause No.	Project activity/ stage	Potential impact	Proposed mitigation measures	Parameter to be monitored	Measurement & frequency	Institutional responsibility	Implementation schedule
11	Construction of roads for accessibility	Increase in airborne dust particles	Existing roads and tracks used for construction and maintenance access to the line wherever possible.	Access roads, routes (length and width of new access roads to be constructed)	Use of established roads wherever possible – every 2 weeks	IA (Contractor through contract provisions)	Construction period
		Increased land requirement for temporary accessibility	New access ways restricted to a single carriageway width within the RoW.	Access width (meters)	Access restricted to single carriage –way width within RoW – every 2 weeks	IA (Contractor through contract provisions)	Construction period
12	Construction activities	Safety of local villagers	Coordination with local communities for construction schedules, Barricading the construction area and spreading awareness among locals	Periodic and regular reporting /supervision of safety arrangement	No. of incidents- once every week	IA (Contractor through contract provisions)	Construction period
		Local traffic obstruction	Coordination with local authority/ requisite permission for smooth flow of traffic	Traffic flow (Interruption of traffic)	Frequency (time span)- on daily basis	IA (Contractor through contract provisions)	Construction period
13	Temporary blockage of utilities	Overflows, reduced discharge	Measure in place to avoid dumping of fill materials in sensitive drainage area	Temporary fill placement (m³)	Absence of fill in sensitive drainage areas – every 4 weeks	IA (Contractor through contract provisions)	Construction period
14	Site clearance	Vegetation	Marking of vegetation to be removed prior to clearance, and strict control on clearing activities to ensure minimal clearance.  No use of herbicides and pesticides		Clearance strictly limited to target vegetation – every 2 weeks	IA (Contractor through contract provisions)	Construction period

Clause No.	Project activity/ stage	Potential impact	Proposed mitigation measures	Parameter to be monitored	Measurement & frequency	Institutional responsibility	Implementation schedule
15	Trimming /cutting of trees within RoW	Fire hazards	Trees allowed growing up to a height within the RoW by maintaining adequate clearance between the top of tree and the conductor as per the regulations.	Species-specific tree retention as approved by statutory authorities (average and max. tree height at maturity, in meters)	Presence of target species in RoW following vegetation clearance – once per site	IA (Contractor through contract provisions)	Construction period
		Loss of vegetation and deforestation	Trees that can survive pruning to comply should be pruned instead of cleared.	Species-specific tree retention as approved by statutory authorities	Presence of target species in RoW following vegetation clearance - once per site	IA (Contractor through contract provisions)	Construction period
			Felled trees and other cleared or pruned vegetation to be disposed of as authorized by the statutory bodies.	Disposal of cleared vegetation as approved by the statutory authorities (area cleared in m <sup>2</sup> )	Use or intended use of vegetation as approved by the statutory authorities – once per site	IA (Contractor through contract provisions)	Construction period
16	Wood/ vegetation harvesting	Loss of vegetation and deforestation	Construction workers prohibited from harvesting wood in the project area during their employment, (apart from locally employed staff continuing current legal activities)	Illegal wood /vegetation harvesting (area in m <sup>2</sup> , number of incidents reported)	Complaints by local people or other evidence of illegal harvesting – every 2 weeks	IA (Contractor through contract provisions)	Construction period
17	Surplus earthwork/soil	Runoff to cause water pollution, solid waste disposal	Soil excavated from tower footings/ Pole foundation disposed of by placement along roadsides, or at nearby house blocks if requested by landowners	Soil disposal locations and volume (m³)	Acceptable soil disposal sites – every 2 weeks	IA (Contractor through contract provisions)	Construction period
18	Site clearance	Vegetation	Tree clearances for easement establishment to only involve cutting trees off at ground level	Ground disturbance during vegetation clearance (area, m²)	Amount of ground disturbance – every 2 weeks	IA (Contractor through	Construction period

Clause No.	Project activity/ stage	Potential impact	Proposed mitigation measures	Parameter to be monitored	Measurement & frequency	Institutional responsibility	Implementation schedule
			or pruning as appropriate, with tree stumps and roots left in place and ground cover left undisturbed	Statutory approvals	Statutory approvals for tree clearances – once for each site	contract provisions)	
19	Pole foundation/ Tower erection disposal of surplus earthwork/fill	Waste disposal	Excess fill from pole foundation excavation disposed of next to roads or around houses, in agreement with the local community or landowner	Location and amount (m <sup>3</sup> )of fill disposal	Appropriate fill disposal locations – every 2 weeks	IA (Contractor through contract provisions)	Construction period
20	Storage of chemicals and materials	Contamination of receptors (land, water, air)	Fuel and other hazardous materials securely stored above high flood level.	Location of hazardous material storage; spill reports (type of material spilled, amount (kg or m³) and action taken to control and clean up spill)	Fuel storage in appropriate locations and receptacles – every 2 weeks	IA (Contractor through contract provisions)	Construction period
21	Construction schedules	Noise nuisance to neighbouring properties	Construction activities only undertaken during the day and local communities informed of the construction schedule.	Timing of construction (noise emissions, [dB(A)])	Daytime construction only – every 2 weeks	IA (Contractor through contract provisions)	Construction period
22	Provision of facilities for construction workers	Contamination of receptors (land, water, air)	Construction workforce facilities to include proper sanitation, water supply and waste disposal facilities.	Amenities for Workforce facilities	Presence of proper sanitation, water supply and waste disposal facilities – once each new facility	IA (Contractor through contract provisions)	Construction period
23	Influx of migratory workers	Conflict with local population to share local resources	Using local workers for appropriate asks	Avoidance/reduction of conflict through enhancement/ augmentation of resource requirements	Observation & supervision—on weekly basis	IA (Contractor through contract provisions)	Construction period

Clause No.	Project activity/ stage	Potential impact	Proposed mitigation measures	Parameter to be monitored	Measurement & frequency	Institutional responsibility	Implementation schedule
24	Lines through farmland	Loss of agricultural productivity	Use existing access roads wherever possible  Ensure existing irrigation facilities are maintained in working condition  Protect /preserve topsoil and reinstate after construction	facilities  Status of facilities	Complaints received by local people /authorities - every 4 weeks	IA (Contractor through contract provisions)	Construction period
			completed Repair /reinstate damaged bunds etc after construction completed	Status of facilities (earthwork in m <sup>3</sup> )			
		Social inequities	Land owners/ Farmers compensated for any temporary loss of productive land as per existing regulation.	Process of Crop/tree compensation in consultation with forest dept.(for timber yielding tree) and Horticulture deptt.(for fruit bearing tree)	Consultation with affected land owner prior to implementation and during execution.	IA	During construction
25	Uncontrolled erosion/silt runoff	Soil loss, downstream siltation	Need for access tracks minimised, use of existing roads.  Limit site clearing to work areas  Regeneration of vegetation to stabilise works areas on completion (where applicable)  Avoidance of excavation in wet season	receiving waters; area re-vegetated in m <sup>2</sup> ; amount of bunds constructed [length in meter, area in m <sup>2</sup> , or volume in m <sup>3</sup> ])	Incorporating good design and construction management practices – once for each site	IA (Contractor through contract provisions)	Construction period
			Water courses protected from siltation through use of bunds and sediment ponds				

Clause No.	Project activity/ stage	Potential impact	Proposed mitigation measures	Parameter to be monitored	Measurement & frequency	Institutional responsibility	Implementation schedule
26	Nuisance to nearby properties	Losses to neighbouring land uses/ values	Contract clauses specifying careful construction practices.	Contract clauses	Incorporating good construction management practices – once for each site	IA (Contractor through contract provisions)	Construction period
			As much as possible existing access ways will be used	Design basis and layout	Incorporating good design engineering practices— once for each site	,	
			Productive land will be reinstated following completion of construction	Reinstatement of land status (area affected, m <sup>2</sup> )	Consultation with affected parties – twice – immediately after completion of construction and after the first harvest		
		Social inequities	Compensation will be paid for loss of production, if any.	Implementation of Tree/Crop compensation (amount paid)	Consultation with affected parties – once in a quarter	IA	Prior to construction
27	Flooding hazards due to construction impediments of natural drainage	Flooding and loss of soils, contamination of receptors (land, water)	Avoid natural drainage pattern/ facilities being disturbed/ blocked/ diverted by ongoing construction activities	Contract clauses (e.g. suspended solids and BOD/COD in receiving water)	Incorporating good construction management practices-once for each site	IA (Contractor through contract provisions)	Construction period
28	Equipment submerged under flood	Contaminatio n of receptors (land, water)	Equipment stored at secure place above the high flood level(HFL)	Store room level to be above HFL (elevation difference in meters)	Store room level as per flood design-once	IA	Construction period
29	Inadequate siting of borrow areas (quarry areas)	Loss of land values	Existing borrow sites will be used to source aggregates, therefore, no need to develop new sources of aggregates	Contract clauses	Incorporating good construction management practices – once for each site	IA (Contractor through contract provisions)	Construction period
30	Health and safety	Injury and sickness of	Safety equipment's (PPEs) for construction workers	Contract clauses (number of incidents	Contract clauses compliance – once	IA (Contractor	Construction period

Clause No.	Project activity/ stage	Potential impact	Proposed mitigation measures	Parameter to be monitored	Measurement & frequency	Institutional responsibility	Implementation schedule
		workers and members of the public	Contract provisions specifying minimum requirements for construction camps  Contractor to prepare and implement a health and safety plan.  Contractor to arrange for health and safety training sessions	and total lost-work days caused by injuries and sickness)	every quarter	through contract provisions)	
31	Inadequate construction stage monitoring	Likely to maximise damages	Training of environmental monitoring personnel	Training schedules	Number of programs attended by each person – once a year	IA	Routinely throughout construction period
			Implementation of effective environmental monitoring and reporting system using checklist of all contractual environmental requirements	Respective contract checklists and remedial actions taken thereof.	Submission of duly completed checklists of all contracts for each site - once		
			Appropriate contact clauses to ensure satisfactory implementation of contractual environmental mitigation measures.	Compliance report related to environmental aspects for the contract	Submission of duly completed compliance report for each contract – once		
	on and Maintenand			0 1: :11		TOFOL	D : "
32	Location of line towers/poles and overhead/ underground line alignment & design	Exposure to safety related risks	Setback of dwellings to overhead line route designed in accordance with permitted level of power frequency and the regulation of supervision at sites.	Compliance with setback distances ("asbuilt" diagrams)	Setback distances to nearest houses – once in quarter	TSECL	During operations
33	Line through identified bird flyways, migratory path	Injury/ mortality to birds, bats etc due to collision and	Avoidance of established/identified migration path (Birds & Bats). Provision of flight diverter/reflectors, elevated perches, insulating jumper	Regular monitoring for any incident of injury/mortality	No. of incidents- once every month	TSECL	Part of detailed siting and alignment survey /design and Operation

Clause No.	Project activity/ stage	Potential impact	Proposed mitigation measures	Parameter to be monitored	Measurement & frequency	Institutional responsibility	Implementation schedule
		electrocution	loops, obstructive perch deterrents, raptor hoods etc., if applicable				
34	Inadequate provision of staff/workers health and safety	Injury and sickness of staff /workers	Careful design using appropriate technologies to minimise hazards	Usage of appropriate technologies (lost work days due to illness and injuries)	Preparedness level for using these technologies in crisis – once each year	TSECL	Design and operation
	during operations		Safety awareness raising for staff.  Preparation of fire emergency action plan and training given to staff on implementing emergency action plan	Training/awareness programs and mock drills	Number of programs and percent of staff /workers covered – once each year		
			Provide adequate sanitation and water supply facilities	Provision of facilities	Complaints received from staff /workers every 2 weeks		
35	Electric Shock Hazards	Injury/ mortality to staff and public	Careful design using appropriate technologies to minimise hazards	Usage of appropriate technologies (no. of injury incidents, lost work days)	Preparedness level for using these technology in crisis – once a month	TSECL	Design and Operation
			Barriers to prevent climbing on/ dismantling of transmission	Maintenance of barriers			
			Appropriate warning signs on facilities	Maintenance of warning signs			
			Electricity safety awareness raising in project areas	Training /awareness programs and mock drills for all concerned parties	Number of programs and percent of total persons covered – once each year		
36	Operations and maintenance staff skills less than acceptable	Unnecessary environmental losses of various types	Adequate training in O&M to all relevant staff of substations & transmission/distribution line maintenance crews.	Training/awareness programs and mock drills for all relevant staff	Number of programs and percent of staff covered – once each year	TSECL	Operation

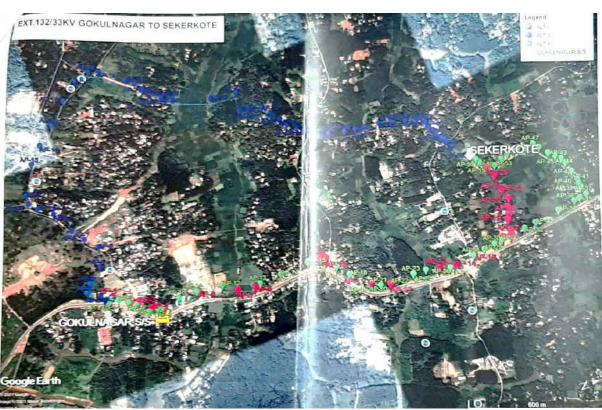
Clause		Potential	Proposed mitigation	Parameter to be	Measurement &	Institutional	Implementation
No.	stage	impact	measures	monitored	frequency	responsibility	schedule
			Preparation and training in the use of O&M manuals and standard operating practices				
37	Inadequate periodic environmental monitoring.	Diminished ecological and social values.	Staff to receive training in environmental monitoring of project operations and maintenance activities.	Training/awareness programs and mock drills for all relevant staff	Number of programs and percent of staff covered – once each year	TSECL	Operation
38	Transmission/ distribution line maintenance	Exposure to electromagnet ic interference	Transmission/ distribution line design to comply with the limits of electromagnetic interference from overhead power lines	Required ground clearance (meters)	Ground clearance - once	TSECL	Operations
39	Uncontrolled growth of vegetation	Fire hazard due to growth of tree/shrub /bamboo along RoW	Periodic pruning of vegetation to maintain requisite electrical clearance.  No use of herbicides/pesticides	Requisite clearance (meters)	Assessment in consultation with forest authorities - once a year (premonsoon/postmonsoon	TSECL	Operations

## ANNEXURE - 1 ALTERNATIVE ROUTE ALLIGNMENT

Route alignment of 33kV S/c line from 132/33kV Gokulnagar to Tapping point of Badharghat - Jangalia



Route alignment of 33kV S/c line from 132/33kV Gokulnagar to 33/11kV Sekerkote substation



## Route alignment of 33kV S/c line from 33/11kV Sekerkote to Tapping point of Badharghat - Jangalia



# ANNEXURE - 2 TREE & CROP COMPENSATION PROCEDURE

## TREE / CROP/ TOWER FOOTING COMPENSATION PROCESS (OTHER THAN FOREST LAND COMPENSATION)

As per the provisions of Electricity Act, 2003 and Indian Telegraph Act1885, land for tower and right of way is not acquired and agricultural activities are allowed to continue. However, the acts also stipulate that licensee shall pay full compensation to all interested for any damages sustained during the execution of said work. Accordingly, TSECL pays compensation to land owners towards damages if any during implementation of transmission project as well as during operation and maintenance phase.

TSECL follows the principle of avoidance, minimization and mitigation in the construction of line in agricultural field having crop due to inherent flexibility in phasing the construction activity and tries to defer construction in cropped area to facilitate crop harvesting. However, if it is unavoidable and is likely to affect project schedule, compensation is given at market rate for standing crops. All efforts are also taken to minimize the crop damage to the extent possible in such cases.

As regards trees coming in the Right of Way (RoW) following procedure is adopted for enumeration: All the trees which are coming within the clearance belt of ROW on either side of the center line are identified and marked/numbered from one AP (Affected Person) to the other and documented. Type, Girth (Measured 1 m. above ground level), approximate height o the tree is also noted for each tree. Trees belonging to Govt., Forest, Highways and other local bodies may be separately noted down or timely follow up with the concerned authorities for inspection and removal. Cashew, Guava, Lemon and other hybrid trees which are not of tall growing nature are not marked for cutting since these trees can be crossed using standard tower extensions if required.

TSECL also pay compensation to affected land owners for utilization of their land for tower footing.

A notice under Electricity Act, 2003/ Indian Telegraph Act, 1885 is served to the landowners informing that the proposed transmission line is being routed through the property of the individual concerned. The notice shall contain the particulars of the land, ownership details and the details of the trees/crops/land inevitability likely to be damaged during the course of the construction of the proposed transmission line and acknowledgement received from land owners. A copy of said notice is further issued to the Revenue Officer/SDM, who has been authorized by the Tripura Govt. for the purpose of assessment/valuation and disbursement of compensation to the affected parties.

The revenue officer shall further issue a notice of intimation to the concerned land owner and inspect the site to verify the documents related to the proof of ownership and a detailed Mouja list is prepared for the identified trees/ crops/ land for tower footing inevitability damaged during the course of the construction. For assessing the true value of timber yielding trees

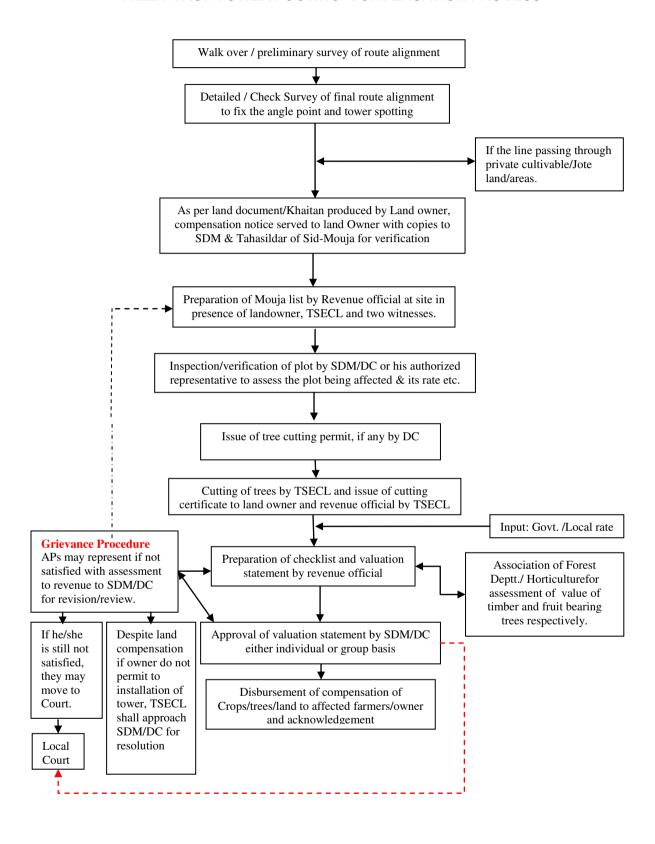
help of forest officials is taken and for fruit bearing trees help of Horticulture department is taken.

The Mouja list shall contain the land owner details including extent land area utilization for tower footing, type of tree/crop, its present age, variety, yielding pattern etc. and the same is prepared at site in the presence of the land owner. These Mouja lists are further compiled and a random verification is conducted by the concerned DC or his authorized representative in order to ascertain the assessment carried out by the revenue office is genuine and correct. After this process the District Collector/ a tree cutting permit to TSECL to enable removal / damage to the standing tree/crop identified in the line corridor. Similarly on the basis of enquiry report received from concerned Tehsildar, SDM issue land valuation certificate to TSECL for payment of compensation to land owner.

Once the tree/crop is removed / damaged, TSECL shall issue a tree cutting/crop damaged notice to the land owner with a copy to the Revenue Officer to process the compensation payment. Based on the above the compensation payment is generated by means of a computerized programme developed by the National Informatics Center exclusively for this purpose. The detailed Valuation statement thus generated using this programme is verified at various levels and approval of payment of compensation is accorded by the concerned District Collectors.

On approval of compensation, the revenue officer shall further intimate the amount payable to the different landowners and TSECL arranges the payment by way of Demand Draft to the affected parties. The payment is further disbursed at the local village office after due verification of the documents in presence of other witnesses.

### TREE / CROP/TOWER FOOTING COMPENSATION PROCESS



## ANNEXURE - 3 SAFETY PLAN

#### Annexure - 4

## 13. FORM OF SAFETY PLAN TO BE SUBMITTED BY THE CONTRACTOR WITHIN SIXTY DAYS OF AWARD OF CONTRACT

## [TO BE EXECUTED ON A NON JUDICIAL STAMP PAPER WORTH RS. TWENTY ONLY]

#### **SAFETY PLAN**

THIS SAFETY PLAN is made this day of 20 by
a Company registered under the Companies Act, 1956/Partnership
firm/proprietary concern having its Registered Office at[to be modified
suitably for JV Contractor] (hereinafter called as 'Contractor' which expression shall include its
successors and permitted assigns) for approval of(insert name of the Employer), a
company incorporated under the Companies Act, 1956 having its Registered Office at
(insert registered address of the Employer) for its Contract for
(insert package name, project name alongwith Specification number of the Contract)
WHEREAS(abbreviated name of the Employer) has awarded to the Contractor the
aforesaid Contract vide its Notification of Award/Contract No
and Amendment No (applicable when amendments have been
issued) (hereinafter called the "Contract") in terms of which the Contractor is required to submit
'Safety Plan' along with certain documents to the Engineer In-Charge/Project Manager of the
Employer within Sixty (60) days of Notification of Award for its approval.

NOW THEREFORE, the Contractor undertakes to execute the Contract as per the safety plan as follows:

- 1. THAT the Contractor shall execute the works as per provisions of Bidding Documents including those in regard to Safety Precautions / provisions as per statutory requirements.
- 2. THAT the Contractor shall execute the works in a well planned manner from the commencement of Contract as per agreed mile stones of work completion schedule so that planning and execution of construction works goes smoothly and consistently through out the contract duration without handling pressure in last quarter of the financial year/last months of the Contract and the shall be finalized in association with EMPLOYER Engineer In-charge/Project Manager from time to time as required.
- 3. THAT the Contractor has prepared the safe work procedure for each activity i.e. foundation works including civil works, erection, stringing (as applicable), testing & commissioning, disposal of materials at site / store etc. to be executed at site, which is enclosed at Annexure 1A (SP) for acceptance and approval of Engineer Incharge/Project Manager. The Contractor shall ensure that on approval of the same from Engineer In-charge/Project Manager, the approved copies will be circulated to Employer's personnel at site [Supervisor(s)/Executive(s)] and Contractor's personnel at site [Gang leader, supervisor(s) etc.] in their local language / language understood by gang.

THAT the Contractor has prepared minimum manpower deployment plan, activity wise as stated above, which is enclosed at **Annexure – 1B (SP)** for approval of Engineer Incharge/Project Manager.

- 4. THAT the Contractor shall ensure while executing works that they will deploy minimum 25% of their own experienced work force who are on the permanent roll of the company and balance 75% can be a suitable mixed with the hired gangs / local workers / casual workers if required. The above balance 75% work force should be provided with at least 10 days training by the construction agencies at sites and shall be issued with a certificate. No worker shall be engaged without a valid certificate. Hired gang workers shall also follow safe working procedures and safety norms as is being followed by company's workmen. It should also be ensured by the contractor that certified fitters who are climbing towers / doing stringing operations can be easily identifiable with a system like issue of Badge / Identification cards (ID cards) etc. Colour identification batches should be worn by the workers. Contractor has to ensure that inexperience workers / unskilled workers should not be deployed for skilled job.
- 5. THAT the Contractor's Gang leader / Supervisor / Senior most member available at every construction site shall brief to each worker daily before start of work about safety requirement and warn about imminent dangers and precautions to be taken against the imminent dangers (Daily Safety Drill). This is to be ensured without fail by Contractor and maintain record of each gang about daily safety instructions issued to workers and put up to EMPLOYER site In-charge for his review and record.
- 6. THAT the Contractor shall ensure that working Gangs at site should not be left at the discretion of their Gang Leaders who are generally hired and having little knowledge about safety. Gang leader should be experienced and well versed with the safe working procedures applicable for transmission line/ Sub Station works. In case gang is having Gang leader not on permanent roll of the company then additional Supervisor from company's own roll having thorough knowledge about the works would be deployed so as to percolate safety instructions up to the grass root level in healthy spirits. Contractor has to ensure close supervision while executing critical locations of transmission lines / sub stations and ensures that all safety instructions are in place and are being followed.
- 7. THAT the Contractor shall maintain in healthy and working condition all kind of Equipments / Machineries / Lifting tools / Lifting tackles / Lifting gears / All kind of Ropes including wire ropes / Polypropylene ropes etc. used for Lifting purpose during execution of the project and get them periodically examined and load tested for safe working load in accordance with relevant provisions and requirement of Building & other construction workers Regulation of Employment and Conditions of Services Act and Central Rule 1998, Factories Act 1948, Indian Electricity Act 2003 before start of the project. A register of such examinations and tests shall be properly maintained by the contractor and will be promptly produced as and when desired by the Engineer In-charge/Project Manager or by the person authorised by him. The Contractor has to ensure to give special attention on the formation / condition of eye splices of wire rope slings as per requirement of IS 2762 Specification for wire rope slings and sling legs.

THAT the Contractor has prepared a list of all Lifting machines, lifting Tools / Lifting Tackles / Lifting Gears etc. / All types of ropes and Slings which are subject to safe

working load is enclosed at **Annexure – 2 (SP)** for review and approval of Engineer Incharge/Project Manager.

8. THAT the Contractor has to procure sufficient quantity of Personal Protective Equipment (PPE)conforming to Indian / International standards and provide these equipment to every workman at site as per need and to the satisfaction of Engineer-in-charge/Project Manager of EMPLOYER. The Contractor's Site Supervisor/ Project Manager has to ensure that all workmen must use Personal Protective Equipment at site. The Contractor shall also ensure that Industrial Safety helmets are being used by all workmen at site irrespective of their working (at height or on ground). The Contractor shall further ensure use of safety shoes by all ground level workers and canvas shoes for all workers working at height, Rubber Gum Boots for workers working in rainy season and concreting job, Use of Twin Lanyard Full body Safety Harness with attachment of light weight such as aluminium alloy etc. and having features of automatic locking arrangement of snap hook, by all workers working at height for more than three meters and also for horizontal movement on tower shall be ensured by contractor. The Contractor shall not use ordinary half body safety harness at site. The Contractor has to ensure use of Retractable type fall arrestors by workers for ascending / descending on suspension insulator string and other similar works etc., Use of Mobile fall arrestor for ascending / descending from tower by all workers. The contractor has to provide cotton / leather hand gloves as per requirement, Electrical Resistance Hand gloves for operating electrical installations / switches, Face shield for protecting eyes while doing welding works and Dust masks to workers as per requirement. The Contractor will have to take action against the workers not using Personal Protective Equipment at site and those workers shall be asked to rest for that day and also their Salary be deducted for that day. EMPLOYER may issue warning letter to Project Manager of contractor in violation of above norms.

THAT the Contractor shall prepare a detailed list of PPEs, activity wise, to commensurate with manpower deployed, which is enclosed at **Annexure – 3 (SP)** for review and approval of Engineer In-charge/Project Manager. It shall also be ensured that the sample of these equipment shall be got approved from EMPLOYER supervisory staff before being distributed to workers. The contractor shall submit relevant test certificates as per IS / International Standard as applicable to PPEs used during execution of work. All the PPE's to be distributed to the workers shall be checked by EMPLOYER supervisory staff before its usage.

The Contractor also agrees for addition / modification to the list of PPE, if any, as advised by Engineer In-Charge/Project Manager.

9. THAT the Contractor shall procure, if required sufficient quantity of Earthing Equipment / Earthing Devices complying with requirements of relevant IEC standards (Generally IECs standards for Earthing Equipments / Earthing Devices are – 855, 1230, 1235 etc.) and to the satisfaction of Engineer In-Charge/ Project Manager and contractor to ensures to maintained them in healthy condition.

THAT the Contractor has prepared / worked out minimum number of healthy Earthing Equipments with Earthing lead confirming to relevant IS / European standards per gang wise during stringing activity/as per requirement, which is enclosed herewith at **Annexure** 

**- 4 (SP)** for review and acceptance of Engineer In-Charge/ Project Manager prior to execution of work.

- 10. THAT the Contractor shall provide communication facilities i.e. Walky Talkie / Mobile Phone, Display of Flags / whistles for easy communication among workers during Tower erection / stringing activity, as per requirement.
- 11. THAT the Contractor undertakes to deploy qualified safety personnel responsible for safety as per requirements of Employer/Statutory Authorities.

THAT the Contractor employing more than 250 workmen whether temporary, casual, probationer, regular or permanent or on contract, shall employ at least one full time officer exclusively as qualified safety officer having diploma in safety to supervise safety aspects of the equipment and workmen who will coordinate with Engineer In-charge /Project Manager/Safety Coordinator of the Employer. In case of work being carried out through sub contractors the sub – contractor's workmen / employees will also be considered as the contractor's employees / workmen for the above purpose. If the number of workers are less than 250 then one qualified safety officer is to be deployed for each contract. He will report directly to his head of organization and not the Project Manager of contractor He shall also not be assigned any other work except assigning the work of safety. The curriculum vitae of such person shall be got cleared from EMPLOYER Project Manager / Construction staff.

The name and address of such safety officers of contractor will be promptly informed in writing to Engineer In-charge with a copy to safety officer - In-charge before start of work or immediately after any change of the incumbent is made during the currency of the contract. The list is enclosed at **Annexure – 5A (SP)**.

THAT the Contractor has also prepared a list including details of Explosive Operator (if required), Safety officer / Safety supervisor / nominated person for safety for each erection / stringing gang, list of personnel trained in First Aid Techniques as well as copy of organisation structure of the Contractor in regard to safety. The list is enclosed at **Annexure – 5B (SP)**.

- 12. The Project Manager shall have the right at his sole discretion to stop the work, if in his opinion the work is being carried out in such a way that it may cause accidents and endanger the safety of the persons and/or property, and/or equipment. In such cases, the Contractor shall be informed in writing about the nature of hazards and possible injury/accident and he shall comply to remove shortcomings promptly. The Contractor after stopping the specific work can, if felt necessary, appeal against the order of stoppage of work to the Project Manager within 3 days of such stoppage of work and decision of the Project Manager in this respect shall be conclusive and binding on the Contractor.
- 13. THAT, if, any Employer's Engineer/ supervisor at site observes that the Contractor is failing to provide safe working environment at site as per agreed Safety Plan / EMPLOYER Safety Rule/ Safety Instructions / Statutory safety requirement and creates hazardous conditions at site and there is possibility of an accident to workmen or workmen of the other contractor or public or the work is being carried out in an un safe manner or he continues to work even after being instructed to stop the work by Engineer / Supervisor

at site / RHQ / Corp. Centre, the Contractor shall be bound to pay a penalty of Rs. 10,000/ - per incident per day till the instructions are complied and as certified by Engineer / Supervisor of Employer at site. The work will remain suspended and no activity will take place without compliance and obtaining clearance / certification of the Site Engineer / Supervisor of the Employer to start the work.

THAT, if the investigation committee of Employer observes any accident or the Engineer In-charge/Project Manager of the Employer based on the report of the Engineer/Supervisor of the Employer at site observes any failure on the Contractor's part to comply with safety requirement / safety rules/ safety standards/ safety instruction as prescribed by the Employer or as prescribed under the applicable law for the safety of the equipment, plant and personnel and the Contractor does not take adequate steps to prevent hazardous conditions which may cause injury to its own Contractor's employees or employee of any other Contractors or Employer or any other person at site or adjacent thereto, or public involvement because of the Contractor's negligence of safety norms, the Contractor shall be liable to pay a compensation of Rs. 10,00,000/- (Rupees Ten Lakh only) per person affected causing death and Rs. 1,00,000/- (Rupees One Lakh only) per person for serious injuries / 25% or more permanent disability to the Employer for further disbursement to the deceased family/ Injured persons. The permanent disability has the same meaning as indicated in Workmen's Compensation Act 1923. The above stipulations is in addition to all other compensation payable to sufferer as per workmen compensation Act / Rules

THAT as per the Employer's instructions, the Contractor agrees that this amount shall be deducted from their running bill(s) immediately after the accident, That the Contractor understands that this amount shall be over and above the compensation amount liable to be paid as per the Workmen's Compensation Act /other statutory requirement/ provisions of the Bidding Documents.

- 15. THAT the Contractor shall submit Near-Miss-Accident report along with action plan for avoidance such incidence /accidents to Engineer In-charge/ Project Manager. Contractor shall also submit Monthly Safety Activities report to Engineer In-charge/ Project Manager and copy of the Monthly Safety Activities report also to be sent to Safety In-charge at RHQ of the Employer for his review record and instructions.
- 16. THAT the Contractor is submitting a copy of Safety Policy/ Safety Documents of its Company which is enclosed at **Annexure – 6 (SP)** and ensure that the safety Policy and safety documents are implemented in healthy spirit.
- 17. THAT the Contractor shall make available of First Aid Box [Contents of which shall be as per Building & other construction workers (Regulation of Employment and Conditions of Services Act and Central Rule 1998 / EMPLOYER Guidelines)] to the satisfaction of Engineer In-Charge/ Project Manager with each gang at site and not at camp and ensures that trained persons in First Aid Techniques with each gang before execution of work.
- 18. THAT the Contractor shall submit an 'Emergency Preparedness Plan' for different incidences i.e. Fall from height, Electrocution, Sun Stroke, Collapse of pit, Collapse of Tower, Snake bite, Fire in camp / Store, Flood, Storm, Earthquake, Militancy etc. while carrying out different activities under execution i.e. foundation works including civil works,

erection, stringing (as applicable), testing & commissioning, disposal of materials at site / store etc. which is enclosed at **Annexure – 7 (SP)** for approval of the Engineer In-Charge/Project Manager before start of work.

- 19. THAT the Contractor shall organise Safety Training Programs on Safety, Health and Environment and for safe execution of different activities of works i.e. foundation works including civil works, erection, stringing (as applicable), testing & commissioning, disposal of materials at site / store etc. for their own employees including sub contractor workers on regular basis.
  - The Contractor, therefore, submits copy of the module of training program, enclosed at **Annexure 9 (SP)**, to Engineer In-charge/Project Manager for its acceptance and approval and records maintained.
- THAT the Contractor shall conduct safety audit, as per Safety Audit Check Lists enclosed at Annexure - 8 (SP), by his Safety Officer(s) every month during construction of Transmission Lines / Sub Stations / any other work and copy of the safety audit report will be forwarded to the Employer's Engineer In-charge / Site In-charge/Project Manager for his comments and feedback. During safety audit, healthiness of all Personal Protective Equipments (PPEs) shall be checked individually by safety officer of contractor and issue a certificate of its healthiness or rejection of faulty PPEs and contractor has to ensure that all faulty PPEs and all faulty lifting tools and tackles should be destroyed in the presence of EMPLOYER construction staff. Contractor has to ensure that each gang be safety audited at least once in two months. During safety audit by the contractor, Safety officer's feedback from EMPLOYER concerned shall be taken and recorded. The Employer's site officials shall also conduct safety audit at their own from time to time when construction activities are under progress. Apart from above, the Employer may also conduct surveillance safety audits. The Employer may take action against the person / persons as deemed fit under various statutory acts/provisions under the Contract for any violation of safety norms / safety standards.
- 21. THAT the Contractor shall develop and display Safety Posters of construction activity at site and also at camp where workers are generally residing.
- 22. THAT the Contractor shall ensure to provide potable and safe drinking water for workers at site / at camp.
- 23. THAT the Contractor shall do health check up of all workers from competent agencies and reports will be submitted to Engineer In-Charge within fifteen (15) days of health check up of workers as per statutory requirement.
- 24. THAT the Contractor shall submit information along with documentary evidences in regard to compliance to various statutory requirements as applicable which are enclosed at **Annexure 10A (SP)**.

The Contractor shall also submit details of Insurance Policies taken by the Contractor for insurance coverage against accident for all employees are enclosed at **Annexure – 10B** (SP).

25. THAT a check-list in respect of aforesaid enclosures along with the Contractor's remarks, wherever required, is attached as **Annexure – Check List** herewith.

THE CONTRACTOR shall incorporate modifications/changes in this 'Safety Plan' necessitated on the basis of review/comments of the Engineer In-Charge/Project Manager within fourteen (14) days of receipt of review/comments and on final approval of the Engineer In-Charge/Project Manager of this 'Safety Plan', the Contractor shall execute the works under the Contract as per approved 'Safety Plan'. Further, the Contractor has also noted that the first progressive payment towards Services Contract shall be made on submission of 'Safety Plan' along with all requisite documents and approval of the same by the Engineer In-Charge/Project Manager.

IN WITNESS WHEREOF, the Contractor has hereunto set its hand through its authorised representative under the common seal of the Company, the day, month and year first above mentioned.

For and on behalf of M/s..... WITNESS 1. Signature..... Signature..... Name..... Name..... Address..... Address..... 2. Signature..... Authorised representative Name..... (Common Seal) Address..... (In case of Company)

#### Note:

All the annexure referred to in this "Safety Plan" are required to be enclosed by the contractor as per the attached "Check List "

- 1. Safety Plan is to be executed by the authorised person and (i) in case of contracting Company under common seal of the Company or (ii) having the power of attorney issued under common seal of the company with authority to execute such contract documents etc., (iii) In case of (ii), the original Power of Attorney if it is specifically for this Contract or a Photostat copy of the Power of Attorney if it is General Power of Attorney and such documents should be attached to this Safety Plan.
- 2. For all safety monitoring/ documentation, Engineer In-charge / Regional In-charge of safety at RHQ will be the nodal Officers for communication.

## **CHECK LIST FOR SEFETY PLAN**

S. N.	Details of Enclosure	Status of Submission of information/ documents	Remarks
1.	Annexure – 1A (SP)  Safe work procedure for each activity i.e. foundation works including civil works, erection, stringing (as applicable), testing & commissioning, disposal of materials at site / store etc. to be executed at site.	Yes/No	
2.	Annexure – 1B (SP)  Manpower deployment plan, activity wise foundation works including civil works, erection, stringing (as applicable), testing & commissioning, disposal of materials at site / store etc.	Yes/No	
3.	Annexure – 2 (SP)  List of Lifting Machines i.e. Crane, Hoist, Triffor, Chain Pulley Blocks etc. and Lifting Tools and Tackles i.e. D shackle, Pulleys, come along clamps, wire rope slings etc. and all types of ropes i.e. Wire ropes, Poly propylene Rope etc. used for lifting purposes along with test certificates.	Yes/No	
4.	<ul> <li>Annexure – 3 (SP)</li> <li>List of Personal Protective Equipment (PPE), activity wise including the following along with test certificate of each as applicable:</li> <li>1. Industrial Safety Helmet to all workmen at site. (EN 397 / IS 2925) with chin strap and back stay arrangement.</li> <li>2. Safety shoes without steel toe to all ground level workers and canvas shoes for workers working on tower.</li> <li>3. Rubber Gum Boot to workers working in rainy season / concreting job.</li> <li>4. Twin lanyard Full Body Safety harness with shock absorber and leg strap arrangement</li> </ul>	Yes/No	

S. N.	Details of Enclosure	Status	Remarks
		of Submission	
		of information/ documents	
	for all workers working at height for more		
	than three meters. Safety Harness should be with attachments of light weight such as of		
	aluminium alloy etc. and having a feature of		
	automatic locking arrangement of snap hook		
	and comply with EN 361 / IS 3521 standards.		
	5. Mobile fall arrestors for safety of workers during their ascending / descending from		
	tower / on tower. EN 353 -2 (Guided type fall		
	arresters on a flexible anchorage line.)		
	6. Retractable type fall arrestor (EN360: 2002)		
	for ascending / descending on suspension insulator string etc.		
	7. Providing of good quality cotton hand gloves		
	/ leather hand gloves for workers engaged in		
	handling of tower parts or as per requirement at site.		
	8. Electrical Resistance hand gloves to workers		
	for handling electrical equipment / Electrical		
	connections. IS: 4770 9. Dust masks to workers handling cement as		
	per requirement.		
	10. Face shield for welder and Grinders. IS		
	: 1179 / IS : 2553		
	11. Other PPEs, if any, as per requirement etc.		
5.	Annexure – 4 (SP)		
	List of Earthing Equipment / Earthing devices with	Yes/No	
	Earthing lead conforming to IECs for earthing		
	equipments are - (855, 1230, 1235 etc.) gang		
	wise for stringing activity/as per requirement		
6.	Annexure – 5A (SP)		
		Yes/No	
	List of Qualified Safety Officer(s) along with their contact details		
	Contact details		
7.	Annexure – 5B (SP)	Yes/No	
	Details of Explosive Operator (if required), Safety	T CS/INO	
	officer / Safety supervisor for every erection /		
	stinging gang, any other person nominated for		
	safety, list of personnel trained in First Aid as well as brief information about safety set up by the		
L	as aller illicitiation about builty but up by the		l .

S. N.	Details of Enclosure	Status of Submission of information/ documents	Remarks
	Contractor alongwith copy of organisation of the Contractor in regard to safety		
8.	Annexure – 6 (SP) Copy of Safety Policy/ Safety Document of the Contractor's company	Yes/No	
9.	Annexure – 7 (SP)  'Emergency Preparedness Plan' for different incidences i.e. Fall from height, Electrocution, Sun Stroke, Collapse of pit, Collapse of Tower, Snake bite, Fire in camp / Store, Flood, Storm, Earthquake, Militancy etc. while carrying out different activities under execution i.e. foundation works including civil works, erection, stringing (as applicable), testing & commissioning, disposal of materials at site / store etc.	Yes/No	
10.	Annexure – 8 (SP)  Safety Audit Check Lists ( Formats to be enclosed)	Yes/No	
11.	Annexure – 9 (SP)  Copy of the module of Safety Training Programs on Safety, Health and Environment, safe execution of different activities of works for Contractor's own employees on regular basis and sub contractor employees.	Yes/No	
12.	Annexure – 10A (SP)  Information along with documentary evidences in regard to the Contractor's compliance to various statutory requirements including the following:		
(i)	Electricity Act 2003  [Name of Documentary evidence in support of compliance]	Yes/No	
(ii)	Factories Act 1948	Yes/No	

S. N.	Details of Enclosure	Status of Submission of information/ documents	Remarks
	[Name of Documentary evidence in support of compliance]		
(iii)	Building & other construction workers (Regulation of Employment and Conditions of Services Act and Central Act 1996) and Welfare Cess Act 1996 with Rules.	Yes/No	
	[Name of Documentary evidence in support of compliance]		
(iv)	Workmen Compensation Act 1923 and Rules.	Yes/No	
	[Name of Documentary evidence in support of compliance]		
(v)	Public Insurance Liabilities Act 1991 and Rules.	Yes/No	
	[Name of Documentary evidence in support of compliance]		
(vi)	Indian Explosive Act 1948 and Rules.	Yes/No	
	[Name of Documentary evidence in support of compliance]		
(vii)	Indian Petroleum Act 1934 and Rules.	Yes/No	
	[Name of Documentary evidence in support of compliance]		
(viii)	License under the contract Labour (Regulation & Abolition) Act 1970 and Rules.	Yes/No	
	[Name of Documentary evidence in support of compliance]		
(ix)	Indian Electricity Rule 1956 and amendments if	Yes/No	

S. N.	Details of Enclosure	Status of Submission of information/ documents	Remarks
	any, from time to time.		
	[Name of Documentary evidence in support of compliance]		
(x)	The Environment (Protection) Act 1986 and Rules.	Yes/No	
	[Name of Documentary evidence in support of compliance]		
(xi)	Child Labour (Prohibition & Regulation) Act 1986.	Yes/No	
	[Name of Documentary evidence in support of compliance]		
(xii)	National Building Code of India 2005 (NBC 2005).	Yes/No	
	[Name of Documentary evidence in support of compliance]		
(xiii)	Indian standards for construction of Low/ Medium/ High/ Extra High Voltage Transmission Line	Yes/No	
	[Name of Documentary evidence in support of compliance]		
(iv)	Any other statutory requirement(s) [please specify]	Yes/No	
	[Name of Documentary evidence in support of compliance]		
13.	Annexure – 10B (SP)		
	Details of Insurance Policies alongwith documentary evidences taken by the Contractor for the insurance coverage against accident for all employees as below:		

S. N.	Details of Enclosure	Status of Submission of information/ documents	Remarks
(i)	Under Workmen Compensation Act 1923 and Rules.	Yes/No	
	[Name of Documentary evidence in support of insurance taken]		
(ii)	Public Insurance Liabilities Act 1991	Yes/No	
	[Name of Documentary evidence in support of insurance taken]		
(iii)	Any Other Insurance Policies	Yes/No	
	[Name of Documentary evidence in support of insurance taken]		

## **EMPLOYER**

# ANNEXURE - 4 SAFETY/PENALTY PROVISIONS IN CONTRACT CONDITIONS

ordered by the Employer consistent with the requirements of the Contract.

PC 21.4 Replace the word 'materials' in line no. 2 with 'Plant and Equipment'.

Add the word 'including liabilities for port charges if any' after the word 'clearance' in line no. 3.

Addition of Sub-Clauses (PC22.2.3.1, PC22.2.3.2, PC22.2.3.3, PC 22.2.3.4) of GC 22.2.3

PC 22.2.3.1 Compliance with Labour Regulations

During continuance of the contract, the Contractor and his sub-contractors shall abide at all times by all applicable existing labour enactments and rules made thereunder, regulations notifications and byelaws of the State or Central Government or local authority and any other labour law (including rules), regulations bye laws that may be passed or notification that may be issued under any labour law in future either by the State or the Central Government or the local authority. The employees of the Contractor and the Sub-contractor in no case shall be treated as the employees of the Employer at any point of time.

- PC 22.2.3.2 The Contractor shall keep the Employer indemnified in case any action is taken against the Employer by the competent authority on account of contravention of any of the provisions of any Act or rules made thereunder, regulations or notifications including amendments.
- PC 22.2.3.3

  If the Employer is caused to pay under any law as principal employer such amounts as may be necessary to cause or observe, or for non observance of the provisions stipulated in the notifications/ byelaws/Acts/Rules/regulations including amendments, if any, on the part of the Contractor, the Employer shall have the right to deduct any money due to the Contractor under this contract or any other contract with the employer including his amount of performance security for adjusting the aforesaid payment. The Employer shall also have right to recover from the Contractor any sum required or estimated to be required for making good the loss or damage suffered by the Employer.
- PC 22.2.3.4 Salient features of some major laws applicable to establishments engaged in building and other construction works are indicated at Appendix-I to PC.

Addition of New Sub-Clauses (PC22.4.1 to 22.4.3 including its subclauses) of GC 22.4

PC 22.4.1 Protection of Environment

The Contractor shall take all reasonable steps to protect the environment on and off the Site and to avoid damage or nuisance to persons or to property of the public or others resulting from pollution, noise or other

causes arising as consequence of his methods of operation.

During continuance of the Contract, the Contractor and his Subcontractors shall abide at all times by all existing enactments on environmental protection and rules made there under, regulations, notifications and bye-laws of the State or Central Government, or local authorities and any other law, bye-law, regulations that may be passed or notification that may be issued in this respect in future by the State or Central Government or the local authority.

Salient features of some of the major laws that are applicable are given below:

The Water (Prevention and Control of Pollution) Act, 1974, This provides for the prevention and control of water pollution and the maintaining and restoring of wholesomeness of water. 'Pollution' means such contamination of water or such alteration of the physical, chemical or biological properties of water or such discharge of any sewage or trade effluent or of any other liquid, gaseous or solid substance into water (whether directly or indirectly) as may, or is likely to, create a nuisance or render such water harmful or injurious to public health or safety, or to domestic, commercial, industrial, agricultural or other legitimate uses, or to the life and health of animals or plants or of aquatic organisms.

The Air (Prevention and Control of Pollution) Act, 1981, This provides for prevention, control and abatement of air pollution. 'Air Pollution' means the presence in the atmosphere of any 'air pollutant', which means any solid, liquid or gaseous substance (including noise) present in the atmosphere in such concentration as may be or tend to be injurious to human beings or other living creatures or plants or property or environment.

The Environment (Protection) Act, 1986, This provides for the protection and improvement of environment and for matters connected therewith, and the prevention of hazards to human beings, other living creatures, plants and property. 'Environment' includes water, air and land and the inter-relationship which exists among and between water, air and land, and human beings, other living creatures, plants, micro-organism and property.

The Public Liability Insurance Act, 1991, This provides for public liability insurance for the purpose of providing immediate relief to the persons affected by accident occurring while handling hazardous substances and for matters connected herewith or incidental thereto. Hazardous substance means any substance or preparation which is defined as hazardous substance under Environment (Protection) Act, 1986, and exceeding such quantity as may be specified by notification by the Central Government.

PC 22.4.2

(i) The Contractor shall (a) establish an operational system of managing environmental impacts, (b) carry out all the monitoring and mitigation measures set forth in the environment management plan attached to the Particular Conditions as Appendix-I, and (c) allocate the budget required

to ensure that such measures are carried out. The Contractor shall submit to the Employer (quarterly) semi-annual) reports on the carrying out of such measures.

- (ii) The Contractor shall adequately record the conditions of roads, agricultural land and other infrastructure prior to transport of material and construction commencement, and shall fully reinstate pathways, other local infrastructure and agricultural land to atleast their pre-project condition upon construction completion.
- (iii) The Contractor shall undertake detailed survey of the affected persons during transmission line alignment finalization under the Project, where applicable, and
- (iv) The Contractor shall conduct health and safety programme for workers employed under the Contract and shall include information on the risk of sexually transmitted diseases, including HIV/AIDS in such programs.

#### PC 22.4.3 Safety Precautions

PC 22.4.3.1 The Contractor shall observe all applicable regulations regarding safety on the Site.

Unless otherwise agreed, the Contractor shall, from the commencement of work on Site until taking over; provide:

- a) fencing, lighting, guarding and watching of the Works wherever required, and
- temporary roadways, footways, guards and fences which may be necessary for the accommodation and protection of Employer / his representatives and occupiers of adjacent property, the public and others.
- PC 22.4.3.2 The Contractor shall ensure proper safety of all the workmen, materials, plant and equipment belonging to him or to THE EMPLOYER or to others, working at the Site. The Contractor shall also be responsible for provision of all safety notices and safety equipment required both by the relevant legislations and the Engineer, as he may deem necessary.
- PC 22.4.3.3 The Contractor will notify well in advance to the Engineer of his intention to bring to the Site any container filled with liquid or gaseous fuel or explosive or petroleum substance or such chemicals which may involve hazards. The Engineer shall have the right to prescribe the conditions, under which such container is to be stored, handled and used during the performance of the works and the Contractor shall strictly adhere to and comply with such

discretions. The Engineer shall have the right at his sole discretion to inspect any such container or such construction plant/equipment for which material in the container is required to be used and if in his opinion, its use is not safe, he may forbid its use. No claim due to such prohibition shall be entertained by the Owner and the Owner shall not entertain any claim of the Contractor towards additional safety provisions/conditions to be provided for/constructed as per the Engineer's instructions.

Further, any such decision of the Engineer shall not, in any way, absolve the Contractor of his responsibilities and in case, use of such a container or entry thereof into the Site area is forbidden by the Engineer, the Contractor shall use alternative methods with the approval of the Engineer without any cost implication to THE EMPLOYER or extension of work schedule.

- PC 22.4.3.4 Where it is necessary to provide and/or store petroleum products or petroleum mixtures and explosives, the Contractor shall be responsible for carrying-out such provision and/or storage in accordance with the rules and regulations laid down in Petroleum Act 1934, Explosives Act, 1948 and Petroleum and Carbide of Calcium Manual published by the Chief Inspector of Explosives of India. All such storage shall have prior approval of the Engineer. In case, any approvals are necessary from the Chief Inspector (Explosives) or any statutory authorities: the Contractor shall be responsible for obtaining the same.
- PC 22.4.3.5 All equipment used in construction and erection by Contractor shall meet Indian/International Standards and where such standards do not exist, the Contractor shall ensure these to be absolutely safe. All equipment shall be strictly operated and maintained by the Contractor in accordance with manufacturer's Operation Manual and safety instructions and as per Guidelines/rules of THE EMPLOYER in this regard.
- PC 22.4.3.6 Periodical examinations and all tests for all lifting/hoisting equipment & tackles shall be carried-out in accordance with the relevant provisions of Factories Act 1948, Indian Electricity Act 1910 and associated Laws/Rules in force from time to time. A register of such examinations and tests shall be properly maintained by the Contractor and will be promptly produced as and when desired by the Engineer or by the person authorised by him.
- PC 22.4.3.7 The Contractor shall be fully responsible for the safe storage of his and his Sub-Contractor's radioactive sources in accordance with BARC/DAE Rules and other applicable provisions. All precautionary measures stipulated by

BARC/DAE in connection with use, storage and handling of such material will be taken by the Contractor.

- PC 22.4.3.8 The Contractor shall provide suitable safety equipment of prescribed standard to all employees and workmen according to the need, as may be directed by the Engineer who will also have right to examine these safety equipment to determine their suitability, reliability, acceptability and adaptability.
- PC 22.4.3.9 Where explosives are to be used, the same shall be used under the direct control and supervision of an expert, experienced, qualified and competent person strictly in accordance with the Code of Practice/Rules framed under Indian Explosives Act pertaining to handling, storage and use of explosives.
- PC 22.4.3.10 The Contractor shall provide safe working conditions to all workmen and employees at the Site including safe means of access, railings, stairs, ladders, scaffoldings etc. The scaffoldings shall be erected under the control and supervision of an experienced and competent person. For erection, good and standard quality of material only shall be used by the Contractor.
- PC 22.4.3.11 The Contractor shall not interfere or disturb electric fuses, wiring and other electrical equipment belonging to the Owner or other Contractors under any circumstances, whatsoever, unless expressly permitted in writing by THE EMPLOYER to handle such fuses, wiring or electrical equipment
- PC 22.4.3.12 Before the Contractor connects any electrical appliances to any plug or socket belonging to the other Contractor or Owner, he shall:
  - a. Satisfy the Engineer that the appliance is in good working condition:
  - b. Inform the Engineer of the maximum current rating, voltage and phases of the appliances;
  - c. Obtain permission of the Engineer detailing the sockets to which the appliances may be connected.
- PC 22.4.3.13 The Engineer will not grant permission to connect until he is satisfied that:
  - a. The appliance is in good condition and is fitted with suitable plug:
  - b. The appliance is fitted with a suitable cable having two earth conductors, one of which shall be an

earthed metal sheath surrounding the cores.

- PC 22.4.3.14 No electric cable in use by the Contractor/Owner will be disturbed without prior permission. No weight of any description will be imposed on any cable and no ladder or similar equipment will rest against or attached to it.
- PC 22.4.3.15 No repair work shall be carried out on any live equipment. The equipment must be declared safe by the Engineer and a permit to work shall be issued by the Engineer before any repair work is carried out by the Contractor. While working on electric lines/equipment, whether live or dead, suitable type and sufficient quantity of tools will have to he provided by the Contractor to electricians/workmen/officers.
- PC 22.4.3.16 The Contractors shall employ necessary number of qualified, full time electricians/electrical supervisors to maintain his temporary electrical installation.
- PC 22.4.3.17 The Contractor employing more than 250 workmen whether temporary, casual, probationer, regular or permanent or on contract, shall employ at least one full time officer exclusively as safety officer to supervise safety aspects of the equipment and workmen, who will coordinate with the Project Safety Officer. In case of work being carried out through Sub-Contractors, the Sub-Contractor's workmen/employees will also be considered as the Contractor's employees/workmen for the above purpose.

The name and address of such Safety Officers of the Contractor will be promptly informed in writing to Engineer with a copy to Safety Officer-In charge before he starts work or immediately after any change of the incumbent is made during currency of the Contract.

- PC 22.4.3.18 In case any accident occurs during the construction/ erection or other associated activities undertaken by the Contractor thereby causing any minor or major or fatal injury to his employees due to any reason, whatsoever, it shall be the responsibility of the Contractor to promptly inform the same to the Engineer in prescribed form and also to all the authorities envisaged under the applicable laws.
- PC 22.4.3.19 The Engineer shall have the right at his sole discretion to stop the work, if in his opinion the work is being carried out in such a way that it may cause accidents and endanger the safety of the persons and/or property, and/or equipment. In such cases, the Contractor shall be informed in writing about the nature of hazards and

possible injury/accident and he shall comply to remove shortcomings promptly. The Contractor after stopping the specific work can, if felt necessary, appeal against the order of stoppage of work to the Engineer within 3 days of such stoppage of work and decision of the Engineer in this respect shall be conclusive and binding on the Contractor.

- PC 22.4.3.20 The Contractor shall not be entitled for any damages/compensation for stoppage of work due to safety reasons as provided in para GCC 22.4.3.19 above and the period of such stoppage of work will not be taken as an extension of time for completion of work and will not be the ground for waiver of levy of liquidated damages.
- PC 22.4.3.21 It is mandatory for the Contractor to observe during the execution of the works: requirements of Safety Rules which would generally include but not limited to following:

#### Safety Rules

- a) Each employee shall be provided with initial indoctrination regarding safety by the Contractor, so as to enable him to conduct his work in a safe manner.
- b) No employee shall be given a new assignment of work unfamiliar to him without proper introduction as to the hazards incident thereto, both to himself and his fellow employees.
- Under no circumstances shall an employee hurry or take unnecessary chance when working under hazardous conditions.
- d) Employees must not leave naked fires unattended. Smoking shall not be permitted around fire prone areas and adequate fire fighting equipment shall be provided at crucial location.
- e) Employees under the influence of any intoxicating beverage, even to the slightest degree shall not be permitted to remain at work.
- There shall be a suitable arrangement at every work site for rendering prompt and sufficient first aid to the injured.
- g) The staircases and passageways shall be adequately lighted.
- h) The employees when working around moving machinery, must not be permitted to wear loose

EMPLOYER employees or any other person who are at Site or adjacent thereto, then the Contractor shall be responsible for payment of a sum as indicated below to be deposited with THE EMPLOYER, which will be passed on by THE EMPLOYER to such person or next to kith and kin of the deceased:

74 TOTO TO A	Fatal injury or accident causing death	Rs. 1.000,000/- person	per
b.	Major injuries or accident causing 25% or more permanent disablement	Rs. 100,000/- person	per

Permanent disablement shall have same meaning as indicated in Workmen's Compensation Act. The amount to be deposited with THE EMPLOYER and passed on to the person mentioned above shall be in addition to the compensation payable under the relevant provisions of the Workmen's Compensation Act and rules framed there under or any other applicable laws as applicable from time to time. In case the Contractor does not deposit the above mentioned amount with THE EMPLOYER, such amount shall be recovered by THE EMPLOYER from any monies due or becoming due to the Contractor under the contract or any other on-going contract.

PC22.4.3.25

If the Contractor observes all the Safety Rules and Codes, Statutory Laws and Rules during the currency of Contract awarded by the Owner and no accident occurs then THE EMPLOYER may consider the performance of the Contractor and award suitable 'ACCIDENT FREE SAFETY MERITORIOUS AWARD' as per scheme as may be announced separately from time to time.

PC22.4.3.26

The Contractor shall also submit 'Safety Plan' as per proforma specified in Section IX: Contract Forms, Part-3 of Bidding Documents alongwith all the requisite documents mentioned therein and as per check-list contained therein to the Engineer In-Charge for its approval within 60 days of award of Contract.

Further one of the conditions for release of first progressive payment / subsequent payment towards Services Contract shall be submission of 'Safety Plan' alongwith all requisite documents and approval of the same by the Engineer In-Charge.

#### PC 22.6 Emergency Work (GC Clause 22.6)

Replace the words "Otherwise" with "In case such work is not in the scope of the Contractor", in the second last line of second paragraph of GC clause 22.6.

#### PC 23.3 Supplementing sub-clause GC 23.3

For notification of testing, four weeks shall be deemed as reasonable advance notice.

#### PC 23.7 Test and Inspection (GC Clause 23.7)

Replace the words "GC Sub-Clause 6.1" with "GC Sub-Clause 46.1", in the last line of GC clause 23.7.

## PC 24 Replace the marginal words/headings 'Completion of the Facilities' with 'Pre Commissioning'

#### PC 24.5 Replace sub clause GC 24.5 with the following:

The Project Manager shall, within fourteen (14) days after receipt of the Contractor's notice under sub clause GC 24.4, notify the Contractor in writing of any defects and/or deficiencies.

If the Project Manager notifies the Contractor of any defects and/or deficiencies, the Contractor shall then correct such defects and/or deficiencies, and shall repeat the procedure described in sub clause GC 24.4. If the Project Manager is satisfied that the Facilities or that part thereof have passed Pre-commissioning, the Project Manager shall, within fourteen (14) days after receipt of the Contractor's notice/ seven (7) days after receipt of the Contractor's repeated notice, advise the Contractor to proceed with the Commissioning of the Facilities or that part thereof. If the Project Manager is not so satisfied, then it shall notify the Contractor in writing of any defects and/or deficiencies within seven (7) days after receipt of the Contractor's repeated notice, and the above procedure shall be repeated.

#### PC 24.6 Replacing Sub-Clause GC 24.6

If the Project Manager fails to advise the Contractor to proceed with the Commissioning of the Facilities or the relevant part thereof or inform the Contractor of any defects and/or deficiencies within fourteen (14) days after receipt of the Contractor's notice under GC Sub-Clause 24.4 or within seven (7) days after receipt of the Contractor's repeated notice under GC Sub-Clause 24.5, then the Facilities or that part thereof shall be deemed to have passed Precommissioning, as of the date of the Contractor's notice or repeated notice, as the case may be.

PC 24.7 Replace the word Completion' with Pre-commissioning in the 1st line of sub clause GC 24.7

## ANNEXURE - 5 HEALTH & SAFETY CHECKLISTS

#### **HEALTH AND SAFETY CHECKLIST**

### Safety Related Check List during Construction of Transmission Lines/Distribution Lines

Region:	. Date of Safety Audit:		
Name of Transmission/Distribution			
Loc. No:		Voltage Level:	
Name of Contractor:			
Contractor License / Registration N	lo.:	Validity	
Name of Sub Contractor :			
Sub-Contractor No.:	License Validity	1	Registration

#### I. DURING TOWER FOUNDATION:

SN	Description of Activity	Feed back	Remarks
i) E:	xcavation :		
1.	Dumping of Excavated soil. (Minimum 1.5 Mts. or half the depth of the pit which ever is more)	Yes / No.	
2.	Whether angle of repose of soil as per design in the foundation is maintained or not.	Yes / No.	
3.	De watering arrangement is available ( If necessary)	Yes / No.	
4.	Working area has been protected properly to avoid against fall of passerby or animal in the excavated pit.	Yes / No.	
5	Shoring & Shuttering to protect the loose rock / soil against fall exists.	Yes / No.	
6	Arrangement of illumination at construction site is available. (if required)	Yes / No.	
7	Check proper/adequate arrangement is made for extension of electric supply. (Proper size of cable, Use of fuse, No loose connection for De-watering Pumps/ Illumination / Electric compressors etc. if applicable).	Yes / No.	
8	Check for damage / Uneven settlement of foundation.	Yes / No.	
9	Ensure Life saver arrangements have been made during construction of well foundation in river bed. (Where necessary)	Yes / No.	
10	Check that the adequate arrangement is made for the storage of blasting material at safe place. (if	Yes / No.	

SN	Description of Activity	Feed back	Remarks
	required)		
11	Check that the blasting materials is handled with due care at site. ( If required )	Yes / No.	
12	Check that during blasting operation, Labour / Workmen / Passerby are at safe places and arrangement is made to inform public by caution markings (Red Flag) / Public Notices.	Yes / No.	
13	Check that the Blaster is holding the proper license issued by the appropriate authority. as per the Indian Explosive Act.	Yes / No.	
14	Check that the length of the fuse wire used during blasting operation is adequate.	Yes / No.	
15	Ensure Laying of temporary cable used for operation of Machines used during construction should not cause any danger for electrocution of workmen.	Yes / No.	
16	Check that PPEs i.e. Safety helmets, Safety Shoes, is used by blaster and their gang members during blasting.	Yes / No.	
17	Ensure that Shuttering and timbering has been made as detailed in I:S: 3764.	Yes / No.	
18	Ensure that before undertaking excavation, the soil has been tested and in case of availability of any explosive / dangerous gas, necessary arrangement must be made to remove / dilute such gases.	Yes / No.	
19	The positions of underground installations such as sewers, water pipes and electrical cables have been verified and in case of their existence, they must be isolated.	Yes / No.	
20	Arrangement shall be made to prevent external vibrations due to rail / road traffic (If required).	Yes / No.	
21	Safety is ensured during the construction of Tr. Lines for buildings, structures etc. which are coming in the vicinity of the excavated area from collapse. ( If required )	Yes / No.	
22	Check that sufficient strong ladder of suitable length is available for ingress / outgress of persons in the pit	Yes / No.	
23	Lone worker should not be allowed to work in the excavated area beyond shoulder level.	Yes / No.	
24	Check for any possibility of seepage of water from nearby pond / river should be estimated and taken care of.	Yes / No.	
25	After excavation the work has been completed speedily and back filling done at the earliest.	Yes / No.	
ii) C	Casting of Foundation / Concreting :		
1	Check construction materials are stacked at safe place and also does not cause any danger. (Away from pit by 1.5 Mtrs. Or half the depth of pit, which ever is more.)	Yes / No.	
2	Check arrangement of illumination at Construction Site. (If required).	Yes / No.	
3	Ensure life saver arrangements have been made	Yes / No.	

SN	Description of Activity	Feed back	Remarks
	during construction of Well foundation in River Bed.		
4	Check that the Concreting Mixer machine is placed at a safe place. (Not very near to pit.)	Yes / No.	
5	Check proper / adequate arrangement is made for extension of electric supply. (Proper size of cable, Use of fuse, No loose connection for De watering Pumps / Illumination / Electric compressors etc. if applicable).	Yes / No.	
6	Check that laying of temporary cables used during construction activities should not cause any danger for electrocution to workmen.	Yes / No.	
7	Inspection of excavations shall be made by a Competent Person every day. In case, possible cave in or slide is apparent, all working in the excavation shall be seized until the necessary precautions have been taken to safeguard the possible cave in or slide.	Yes / No.	
8	Jacks and vertical supports shall be positioned in such a manner that the vertical loads are distributed equally and do not exceed the capacity of the jacks and the jacks are placed away from pit edge etc.	Yes / No.	
9	Proper Jacking arrangement is made to take the entire load of template.	Yes / No.	
10	In case of long template in stub setting, more jacks have been provided and check that the Jacks are placed on levelled and hard surface to avoid the unbalancing and fallen.	Yes / No.	
11	Wire mesh rolls shall be secured in order to prevent dangerous recoiling action.	Yes / No.	
12	Lone worker should not be allowed to work in the excavated area.	Yes / No.	
13	Check that sufficient strong ladder of suitable length is available for ingress / outgress of persons in the pit	Yes / No.	

#### II. TOWER ERECTION:

SN	Description of Activity	Feed back	Remarks
1	Check proper communication facility is available at site	Yes / No.	
	during Tower erection. (If required)		
2.	Check damages or uneven settlement of foundation.	Yes / No.	
3.	Ensure the derrick used before tower erection has	Yes / No.	
	been checked for adequate strength/ size. Ensure for		
	copy of test certificate for all the lifting machines and		
	tackles.		
4.	Ensure that the pulleys used before tower erection has	Yes / No.	
	been checked for adequate strength / proper size		
	(diameter). Also in case of open type pulleys proper		
	locking arrangements like providing of Safety Pin is		
	made. Ensure for copy of test certificate for all the		
	lifting machines and tackles.		
5.	Ensure that the ropes used before tower erection has	Yes / No.	

SN	Description of Activity	Feed back	Remarks
	been checked for adequate strength / physical		
6.	condition (Free from break of strands and knots etc.  Check that the lifting tools and tackles i.e. Winch	Yes / No.	
0.	Machine, Chain Pulley Block, Trifor, D - Shackle etc.	165 / NO.	
	are in healthy condition and has been tested		
	periodically. (Attach copy of test certificate).		
7.	Ensure that permission has been obtained from	Yes / No.	
	Aviation Authority for erection of special towers. (Where necessary).		
8.	Ensure that permission has been obtained form	Yes / No.	
	Aviation Authority for erection of towers which comes		
	in the vicinity of flying zone. (Where necessary)		
9.	Check that the safety measures has been taken	Yes / No.	
	before undertaking for the Road / Rail / River Xing jobs		
	involving like wise stretches.		
10.	For rail or road crossing check whether written working	Yes / No.	
	plan is available at site with specific reference to safety e.g. local earthing, skilled & experience		
	manpower, proper T&P, strength and height of		
	scaffolding to maintain the required clearance etc.		
11.	Ensure that all the members and proper size of Nuts	Yes / No.	
	and Bolts of lower section are fitted properly before		
12.	erection of the upper section of tower is taken up.  Check that the anti climbing devices are provided in	Yes / No.	
12.	the tower after erection job.	103/110.	
13.	,	Yes / No.	
	Check that the danger plates have been provided.	-	
14.	Check that only erection team members are allowed to	Yes / No.	
	stand near the tower while erection is in process and should wear the safety helmet / Safety Shoes.		
	, ,		
15.	Working area of the tower has been demarcated	Yes / No.	
	during erection.		
16	Check that proper guying arrangement has been	Yes / No.	
	made. And also to see that proper size of the crow		
	bars has been used which has been fixed at hard surface in case of sandy soil or loose soil.		
17	-	Yes / No.	
''	Check that proper arrangement is made while lifting the tower members and fixing them at height i.e.	TES/INU.	
	Proper size and strength of the hook used for lifting		
	the tower members.		
18	Check sufficient numbers of guys are made while	Yes / No.	
	lifting the assembled cross arm and also avoiding use		
	of single sheeve pulleys while lifting the assembled cross arm / heavy load.		
	01000 aitii / 110avy 10au.		

#### III. CONDUCTOR STRINGING:

SN	Description of Activity	Feed back	Remarks
1.	All drivers and plant operators are holding the valid	Yes / No.	
	driving license.		

SN	Description of Activity	Feed back	Remarks
2.	Check that the permit has been obtained from the Competent Authority for stringing of conductor while crossing through Road / Rail / River / Venerable areas etc. (Where necessary)	Yes / No.	
3.	Check that required painting has been made on tower falling in the vicinity of aviation zones. (Where necessary.)	Yes / No.	
4.	Check that all safety measures have been taken during stringing of conductor crossing the EHV / HV / LT lines (Earthing of existing lines etc.)	Yes / No.	
5.	Ensure that proper size of Nuts and Bolts is rigidly tightened and punching / tacking / tack welding is done in towers before undertaking stringing job.	Yes / No.	
6.	Ensure that proper scaffolding arrangements made during stringing of conductor ( While Road Xing / Power Line Xing etc.	Yes / No.	
7.	Ensure that all members are fitted in tower before undertaking conductor stringing work.	Yes / No.	
8.	Check that the back filling of the foundation has been done as per specification.	Yes / No.	
9.	Ensure that the discharge rod is electrically tested before use.	Yes / No.	
10.	Stringing Machine / Tension pullor Machine are properly earthed.	Yes / No.	
11.	Check the brake arrangement of the TSE Machines is working.	Yes / No.	
12.	Ensure that the pulleys used before conductor stringing has been checked for adequate strength / proper size (diameter), also in case of open type pulleys proper locking arrangements like providing of Safety Pin is made Ensure for copy of test certificate for all the lifting machines and tackles.	Yes / No.	
13.	Ensure the ropes used before conductor stringing has been checked for adequate strength / physical condition (Free from break of strands and knots etc.	Yes / No.	
14.	Check that the lifting tools and tackles i.e. Winch Machine, Chain Pulley Block, Trifor, D - Shackle etc. are in healthy condition and has been tested periodically. (Attach copy of test certificate).	Yes / No.	
15.	Check for the brake arrangement of the Drum reel of conductor during laying / paying out of conductor.	Yes / No.	
16.	Check that proper communication facility is available at site during of stringing of conductor ( If required )	Yes / No.	
17.	Whether the tower has been permanently earthed.	Yes / No.	
18.	Check that Sag Board is provided at two locations.	Yes / No.	
19.	Check that the Sag Board arrangement is made by the experienced / trained persons.	Yes / No.	
20.	Check approved Sag tension chart is available and followed at site.	Yes / No.	

SN	Description of Activity	Feed back	Remarks
21.	While clamping of conductor / EW to be done, check for earthing.	Yes / No.	
22.	Ensure sending signal to puller to stop when last layer of conductor / EW being pulled.	Yes / No.	
23.	Check tension applied on the dynamo meter dial and check values with approved data.	Yes / No.	
24.	Before stringing starts check that the villagers do not come underneath the job of the concerned section.	Yes / No.	
25.	Only nylon or polypropylene ropes should be used during conductor stringing in vicinity of live overhead lines.	Yes / No.	
26.	Ensure that PTW has been taken from the concerned authority.	Yes / No.	
27.	Ensure that Winch, Pulleys etc. are properly earthed.	Yes / No.	
28.	For LT lines, whether special persons are posted at each point of isolation till return of permit (PTW).	Yes / No.	
29.	Whether the network of LT lines has been thoroughly checked and precautions taken Against inadvertent charging.	Yes / No.	
30.	Check that proper arrangement is made / available for development and use of a Portable Earthing and Short — Circuiting Devices which can be engaged and disengaged to and from the LT lines, keeping away from the LT lines, until all operations on the same are completed and all men and materials are removed from LT lines.	Yes / No.	
31.	Check the provision and proper positioning for the guying and back staying (Where necessary).	Yes / No.	
32.	Check demarcation of feeder is done for D/c Line.	Yes / No.	
33.	Ensure that all the insulator strings are thoroughly checked for availability and proper fixing of cotter / split pins before hoisting the same.	Yes / No.	

#### General Points common for all activities during Excavation, Casting of Foundation

#### I. ERECTION OF TOWER AND STRINGING OF CONDUCTOR:

SN	Description of Activity	Feed back	Remarks
1.	Check whether the contractor had procured required quantity of PPEs considering maximum numbers of erection gangs deployed at one time.	Yes / No.	
2.	Supervisors/ Workmen have been provided with required healthy PPEs, like Safety helmet / Safety Belts / Safety Shoes / Gum Boot etc. as applicable.	Yes / No.	

3.	Availability of First Aid Box with required medicines at site.	Yes / No.
4.	Instruction register is available at site.	Yes / No.
5.	Ensure that Supervisor / Gang Leader always issues instruction to the Workmen before start of work.	Yes / No.
6.	Ensure that supervisory staff from Power Grid is available at site during construction.	Yes / No.
7.	All driver and plant operators are holding valid driving license.	Yes / No.
8.	Check the vehicle for rescue is available at site.	Yes / No.
9.	Ensure engaged labour are aware of the job.	Yes / No.
10.	Check that the unskilled labourers are not engaged in skilled job.	Yes / No.
11.	Ensure that supervisor / workmen engaged in the field are aware of First Aid Techniques ( Such as in case of Electric Shock, Fall from the height, Snake bite and the person rescued from buried under the debris etc.	Yes / No.
12.	Check for nearby Hospital / Doctor in case of emergencies arises.	Yes / No.
13.	While transporting heavy consignment of conductor / EW drums from central store to site by the use of Cranes, Truck, and Tractor. The safety aspect for construction and failure of brake system of moving machinery is to be checked.	Yes / No.
14.	At least one dry powder type of portable fire extinguisher shall be provided especially where explosive or blasting agents are used for excavation.	Yes / No.
15.	Check the competence (Qualification / Experience) of supervisor / gang leader of contractor.	Yes / No.

#### ARKS IF ANY:

Signature	Signature	Signature
Name : Designation : Representative of Contractor	Name : Designation: TSECL Rep. from Site.	Name : Designation: TSECL Rep. from Circle Office.

#### Safety Related Check List during Construction of Sub - Station

Region:	Date of Safety Audit:	
Name of Sub Stn. / Switching Stn.:		
Name of Contractor:		
Contractor License / Registration No	o.:	.Validity
Name of Sub Contractor :		
Sub-Contractor License / Registration No.:		

#### I. SUB STATION CIVIL WORKS:

SN	Description of Activity	Feed back	Remarks
i): Sa	fety during Excavation :		
1.	Check Sub station area has been protected by constructing boundary wall all around the sub station to avoid entry of passerby / unauthorized person or animal in the sub station.	Yes / No.	
2.	De watering arrangement is available ( If necessary )	Yes / No.	
3.	Check proper / adequate arrangement is made for extension of electric supply. (Proper size of cable, Use of fuse, No loose connection and no naked wire connection to Pumps / Illumination / Electric compressors etc. if applicable).	Yes / No.	
4.	Check arrangement of illumination at construction site is available.	Yes / No.	
5.	Check dumping of Excavated soil (Minimum 1.5 Mts. Or half the depth of the pit which ever is more from the edge of the pit.)	Yes / No.	
6.	Check Shoring & Shuttering to protect the loose rock / soil against fall. (if required).	Yes / No.	
7.	Check lone worker is not be allowed to work in the excavated area.	Yes / No.	
8.	Ensure Laying of temporary cables used for operation of Machines used during construction should not cause any danger for electrocution of persons / animals.	Yes / No.	
9.	Ensure that before undertaking excavation, the soil has been tested and in case of availability of any explosive / dangerous gas, necessary arrangement must be made to remove / dilute such gases.	Yes / No.	
10.	The positions of underground installations such as sewers, water pipes and electrical cables has been verified and in case of their existence, they must be isolated before further excavation works to ensure	Yes / No.	

SN	Description of Activity	Feed back	Remarks
	Human Safety.		
11.	Check that the scaffolds are not overloaded in any case. Scaffolds are to be erected and supported properly.	Yes / No.	
12.	Stability of the soil of the excavated pit for safe working is to be checked and certified by a competent person daily before start of work. A register at site is maintained where competent person can certify accordingly. No manhole should remain uncovered during night & off days.	Yes / No.	
13.	Check the provision of sufficient strong ladder of suitable length is available near the working place during excavation.	Yes / No.	
14.	Check if any permission is required from local statutory body before excavation.	Yes / No.	
15.	Check for No undercutting / toe cutting in soil.	Yes / No.	
16.	Check after excavation the work should be speedily completed without delay and back filling done at the earliest.	Yes / No.	
17.	Check for any possibility of seepage of water from nearby pond / river has been estimated and taken care of.	Yes / No	
18.	Check to avoid slide / collaps of side walls of excavated pit, the excavation is to be done in trapezoidal cross – section.	Yes / No.	
ii): S	afety precaution during Storage, Handling and Use of B	lasting Mat	erial:
1	Check that the adequate arrangement is made for the storage of blasting material at safe place. (Temporary Magazine is to be installed observing all norms) as per Indian Explosive Act.	Yes / No.	
2.	Check that the blasting materials is handled by licensed blaster with due care at site. (If applicable)	Yes / No.	
3.	Check smoking is prohibited in the vehicle carrying explosives.	Yes / No.	
4.	Check that the Blaster is holding proper license issued by the appropriate authority. As per Indian Explosive Act.	Yes / No.	
5.	Check that the length of the fuse wire used during blasting operation is adequate.	Yes / No.	
6.	Check while transportation, no unauthorized person is allowed in vehicle carrying explosives.	Yes / No.	
7.	Check that the loading and unloading of explosives is being done carefully.	Yes / No.	
8.	Check explosives and detonators or blasting caps is not being transported in the same vehicle.	Yes / No.	
9.	Check while transportation the detonators and explosives are not carried loose or mixed with other materials.	Yes / No.	
10	Check surplus explosives shall not be stacked near working area during loading / unloading.	Yes / No.	
11.	Check explosives shall not be held in hands when lightening the fuse.	Yes / No.	
12.	Check that blasting in the open has been carried out	Yes / No.	

SN	Description of Activity	Feed back	Remarks
	during the fixed hours every day or on fixed days in the week so that the public at large should know about this.		
13.	Check that arrangement has been made to display sufficient warnings / sign board to enable the people to get out of the blasting area to get off the danger zone	Yes / No.	
14.	Check that the danger zone has been suitably cordoned off.	Yes / No.	
15.	Check during blasting operations begin / after the firing of explosives shall follow the loud siren.	Yes / No.	
16.	Check that during blasting operation, Labour / Workmen / Passerby are at safe places and arrangement is made to inform public by caution markings ( Red Flag ) / Public Notices etc.	Yes / No.	
17.	Check that PPEs i.e. Safety helmets, Safety Shoes, is used by blaster and their gang members during blasting and also the persons supervising the blasting operations.	Yes / No.	
18.	For covered blasting ensure placement of cover plates of proper thickness and sufficient numbers of sand filled bags.	Yes / No.	
19.	Ensure that permission for blasting has been obtained from the appropriate authority.	Yes / No.	
,	Safety during casting of Foundation / Concreting :	T	
1.	Check construction materials are stacked at safe place and also does not cause any danger. (Away from pit) i.e. 1.5 Mtrs. or half the depth of the pit which ever is more.)	Yes / No.	
2.	Check proper arrangement of illumination at Construction Site of Sub station is available.	Yes / No.	
3.	Check that the Concreting Mixer/ Vibrator machines etc are placed at a safe place (Not very near to any pit at least 1.5 Mtr. from the edge of the pit) to avoid transfer of vibrations and should be operated by skilled persons.	Yes / No.	
4.	Check proper / adequate arrangement is made for extension of electric supply. (Proper size of cable, Use of fuse, No loose connection for De watering Pumps / Illumination / Electric compressors etc. if applicable).	Yes / No.	
5.	Check for laying of temporary cables used during construction activities should not cause any danger for electrocution to persons / animals.	Yes / No.	
6.	All bracing, struts and shuttering in excavations shall be adequately secured so as to prevent their accidental displacement.	Yes / No.	
7.	Ensure Shuttering and timbering has been made as detailed in I:S: 3764 for protecting the loose rock / soil against fall.	Yes / No.	
8.	Check for proper placing of Hydraulic jacks with stability and constant watch of these instruments (which are continuously loaded) to avoid any danger of displacement causing sever accident.	Yes / No.	

#### II. SAFETY DURING STRUCTURE, EQUIPMENT ERECTION & CABLE LAYING ETC. :

SN	Description of Activity	Feedback	Remarks
1.	Check Back filling done prior to erection activity.	Yes / No.	
2.	Check the derrick used before structure erection has been checked for adequate strength / size and no joints are permitted.	Yes / No.	Test certificate is required apart from visual inspection.
3.	Check that the pulleys used before structure erection / Equipment Erection has been checked for adequate strength / proper size (diameter), also in case of open type pulleys proper locking arrangements like providing of Safety Pin is made Safe working load should be punched.	Yes / No.	Test certificate is required apart from visual inspection.
4.	Check the ropes used before structure erection / Equipment Erection has been checked for adequate strength / physical condition (free from break of strands and knots etc.	Yes / No.	Test certificate is required apart from visual inspection.
5.	Check that the lifting tools and tackles are in healthy condition and has been tested periodically.	Yes / No.	Test certificate is required apart from visual inspection.
6.	Check permission has been obtained from Aviation Authority for erection of Lightning Mast which comes in the vicinity of flying zone. (Where necessary )	Yes / No.	
7.	Check that all Nuts and Bolts are fitted in the structure before undertaking the job of other section of the structure and are tightened.	Yes / No.	
8.	Check area has been cordoned off to prevent injuries to unauthorized persons from hitting against structural component or falling in the excavated pits.	Yes / No.	
9.	Check that danger plates are available on all the equipment & structures in the switchyard.	Yes / No.	
10.	Check demarcation of feeder is done for Double Circuit Line.	Yes / No.	
11.	Check only erection team members are allowed to stand near the structure / Equipment while erection is in process and should wear the safety helmet / Safety Shoes.	Yes / No.	
12.	Check proper guying arrangement has been made while lifting structure / Equipment, if necessary.	Yes / No.	
13.	Check that proper arrangement is made while lifting the structure members and fixing them at height i.e. Proper size and strength of the hook used for lifting the structure members.	Yes / No.	
14.	Check sufficient numbers of guys are made while lifting the assembled structure / heavy loads and also avoiding use of single sheeve pulleys while lifting the assembled structure / heavy load.	Yes / No.	
15.	Check arrangement has been made for equipment identification.	Yes / No.	
16.	Check that required painting made on tower falling in the vicinity of aviation zones. (Where necessary.)	Yes / No.	
17	Check no live wires nearby. Take shut down if necessary.	Yes / No.	

SN	Description of Activity	Feedback	Remarks
18.	Check the structure has been permanently earthed.	Yes / No.	
19.	Check crane are preferably be used for erection of pipe structure in the sub station building works (if required.)	Yes / No.	
20.	Check all safety procedures for erection work like use of safety helmets, Safety belts, use of guy wires, lowering / lifting of tools by rope etc. are strictly adhered to during structure erection works is in progress in the switchyard.	Yes / No.	
21.	Check that correct size of spanner (Box or ring type) as well as DE spanners is being used.	Yes / No.	
22.	Check working area of the structure has been demarcated during erection.	Yes / No.	
23.	Check heavy structures are lifted with crane with proper safety.	Yes / No.	
24.	Only polypropylene ropes are to be used to tie the aluminium tube / Bus bar since this is soft material and will not damage aluminium tube / Bus bar during erection.	Yes / No.	
25.	Ensure that R clips in insulator caps are fixed properly to avoid disconnection of insulator discs.	Yes / No.	
26.	Ensure that all the necessary security pins (split pins) are fixed.	Yes / No.	
27.	Check all nuts of jumper fittings are properly tightened and live metal clearance have been maintained as per POWERGRID specification.	Yes / No.	
28.	In case of tension fitting dead end joint dimensions before & after the compression are checked and recorded.	Yes / No.	
29.	No damaged component of any hardware fitting should be used on works.	Yes / No.	
30.	Length of jumpers has been measured properly to give it a parabolic shape. No sharp bend should exist.	Yes / No.	
31.	Check surge counter erection facilitates proper reading and that earthing is done with minimum bends.	Yes / No.	
32.	Check Surge monitor has been earthed by connecting it to main earth mat with (G I Flat 75 x 12 mm) and earth pit separately as per drawing.	Yes / No.	
33.	Check the alignment of earth switch with isolator, earth switch of isolator is put into operation and the contacts are cleaned. After completion of pre commissioning checks and formats are dully filled and signed.	Yes / No.	
34.	Ensure that the rubber beedings are kept in good condition.	Yes / No.	
35.	Check CT has been placed on the support structure very carefully and all nuts have been tightened. Earthing is done as per drawing.	Yes / No.	
36.	Ensure the lattice structure of CT has been earthed at two points.	Yes / No.	
37.	Check the marshalling box in the switchyard has proper illumination arrangement.	Yes / No.	
38.	Check the capacitor unit is short circuited & earthed, until erection and commissioning works are being done on CVT. (The capacitor get charged by the electrical fields in the vicinity and they keep these charges for a long time,	Yes / No.	

SN	Description of Activity	Feedback	Remarks
	which can be dangerous to human life. Hence the shorting of capacitor unit is necessary). It should be removed before tests / use.		
39.	Check Fuses in the marshaling box are OK.	Yes / No.	
40.	Check proper earthing of CVT tank has been done.	Yes / No.	
41.	Check all housing accessories, mounting stools including bolts / Nuts for fixing Line Trap and insulators are of non magnetic material.	Yes / No.	
42.	Check H.F. point of CVTs on which the coupling device is not mounted has been earthed.	Yes / No.	
43.	Check the remaining CVTs have been earthed thro' coupling device.	Yes / No.	
44.	Cable drums after visual inspection should be stored preferably in the covered area. Cable ends should be clamped.	Yes / No.	
45.	Ensure each cable and conduit run should be tagged with cable identity numbering as per the approved that appear in the cable and conduit schedule.	Yes / No.	
46.	The tag should be of aluminium plate with ID number punched on it and securely attached to the cable conduit by not less than two turns. Cable tags should of rectangular shape for power cables and of circular shape for control cables.	Yes / No.	
47.	Check underground cable markers should project 150 mm above ground and spaced at an interval of 30 Mts. They shall be located on both sides of road and drain crossing and also at every change in direction.	Yes / No.	
48.	Check cable tags should be provided inside the switchgear, motor control centres, control and relay panels etc. wherever required for cable identification, where a number of cables enter together through a gland plate.	Yes / No.	
49.	The cable (power and control) between LT stations, Control room, DG set building and fire fighting pump house should be laid in the buried cable trenches. In addition to the above, for lighting purpose also, buried cable trench can be used in outdoor area. (as per Technical specification of specific contract)	Yes / No.	
50.	Cable route and joint markers and RCC warning covers should be provided wherever required. The voltage grade of cables should be engraved on the marker.	Yes / No.	
51.	Tray Identification Number on each run of trays at an interval of 10 Mtrs should be painted.	Yes / No.	
52.	In case the outer sheath of a cable is damaged during handling / installation, the same should be repaired to the satisfaction of the site. In case any other part of a cable is damaged, the same should be replaced by a healthy cable. Power cables should be at the top most layers. The armor of control cable is to be earthed.	Yes / No.	
53.	All cable termination should be appropriately tightened to ensure secure and reliable connections. All the exposed	Yes / No.	

SN	Description of Activity	Feedback	Remarks
	parts of cable lugs should be covered with tape, sleeve or paint.		
54.	Power and control cables are laid on separate cable trays	Yes / No.	
55.	Co-axial cable is laid separately from power cable.	Yes / No.	
56.	All cable trays, racks and metallic ducts have been grounded by connecting each to earth / mat. ( As per Scheme )	Yes / No.	
57.	Check sections of cable trays have been bridged by copper jumpers/ G I to retain continuity of earthing. (As per Scheme)	Yes / No.	
58.	Check earthing of panel is done by the erection contractor for connecting it with switchyard earth mat. ( As per Scheme )	Yes / No.	
59.	Auxiliary bus wiring for AC and DC supplies, Voltage Transformer circuits, annunciation circuits and other common services is provided near the top of the panels running through out the entire length of the panels.	Yes / No.	
60.	All internal wiring to be connected to external equipment is terminated on terminal blocks, preferably vertically mounted on the side of each panel.	Yes / No.	
61.	Check whether Mimic Diagram is available preferably made of anodized aluminium or plastic of approved fast colour material and screwed on to the panel that can be easily cleaned.	Yes / No.	
62.	Check the panels all equipment mounted on front and rear side as well as equipment mounted inside are provided with individual name plates with equipment designated engraved.	Yes / No.	
63.	Check on top of each panel on front as well as rear side, large and bold name plates are provided for circuit / feeder designation.	Yes / No.	
64.	Check all front mounted equipments are provided at the rear with individual name plates engraved with tag numbers corresponding to panel internal wiring to facilitate easy tracing of the wiring.	Yes / No.	
65.	Check the name plates mounted directly by the side of the respective equipments should not be hidden by equipment wiring.	Yes / No.	
66.	Check availability of 240V single phase 50 HZ, AC socket with switch suitable to accept 5 Amps and !5 Amps pin round standard plug, is provided in the interior of each cubicle with ON-OFF switch for connection of hand lamps.	Yes / No.	
67.	Check that panels are provided with a fluorescent lighting fixture rated with 240 Volts single phase, 50 Hz supply for the interior illumination of the panel during maintenance. The fittings are complete with switch fuse unit and switching of the lighting is controlled by the respective panel door switch. Adequate lighting with fuse unit is also provided for the corridor in control panels.	Yes / No.	
68.	Check control panels are provided with necessary arrangements for receiving, distributing, isolating and	Yes / No.	

SN	Description of Activity	Feedback	Remarks
	fusing of DC and AC supplies for various control, signalling, lighting and space heater circuits. The incoming and sub circuits are separately with switch fuse units.		
69.	Check panels are provided with a space heater rated for 240 V, single phase, 50 Hz, AC supply for the internal heating of the panel to prevent condensation of moisture.	Yes / No.	
70.	Check all panels are equipped with an earth bus securely fixed	Yes / No.	
71.	Check when several panels are mounted adjoining each other, the earth bus is made continuous with necessary connectors and clamps for this purpose.	Yes / No.	
72.	Check provision is made for extending the earth bus bars to adjoining panels on either side.	Yes / No.	
73.	Check provision is made on each bus bar of the end panels for connecting earthing grid.	Yes / No.	
74.	Check all metallic cases of relays, instruments and panel mounted equipment including gland plates are connected to the earth bus by copper wires of specified size.	Yes / No.	
75.	Check the colour code of the earthing wire is green.	Yes / No.	
76.	Check that earthing made with equipment is with Nuts and Bolts i.e. For such connection lugs should be pressed and tightened to the terminals through Nuts and Bolts.	Yes / No.	
77.	Check that no equipment is mounted on the panel doors.	Yes / No.	
78.	Check each switch should bear clear inscription identifying its function.	Yes / No.	
79.	Check those who have sufficient knowledge of steel structural job have been employed in steel structural works only.	Yes / No.	
80.	Check necessary instruction has been communicated by supervisor before start of the day's works to workmen under his control.	Yes / No.	
81.	Storing of equipments is to be made properly to avoid any accident during handling.	Yes / No.	
82.	Check all Nuts and bolts are properly raised or lowered preferably using closed loop pulleys and gully bags / hand bags tied at the end for carrying nuts and bolts.	Yes / No.	
83.	Check that Fire resistant sheets are used before entrance of control cable in control room.	Yes / No.	
84.	Check air compressor tubing properly tightened.	Yes / No.	
85.	Check all carrying connectors / clamps properly tightened.	Yes / No.	

#### III. CONDUCTOR LAYOUT DURING CONSTRUCTION STAGE:

SN	Description of Activity	Feed back	Remarks
1.	Check all members are fixed in structure and ensure	Yes / No.	
	proper size of Nuts and Bolts are rigidly tightened and		

SN	Description of Activity	Feed back	Remarks
	punching / tacking / tack welding is done in towers /		
	structures before undertaking conductor laying job.		
2.	Ensure proper scaffolding arrangements made during	Yes / No.	
	laying of conductor (While Power Line crossing etc).		
3.	Ensure that all members are fitted in structure before	Yes / No.	
	undertaking conductor laying work.		
4.	Ensure that the discharge rod is electrically tested	Yes / No.	
	before use.		
5.	Ensure whether the structure is properly earthed.	Yes / No.	
6.	Only nylon or polypropylene ropes should be used	Yes / No.	
	during conductor laying in vicinity of live overhead		
	lines.		
7.	Ensure that PTW has been taken from the concerned	Yes / No.	
	authority when extension of existing substation is		
	under execution.		
8.	Ensure that Winch, Pulleys etc. are properly earthed.	Yes / No.	
9.	For LT lines, check whether special persons are	Yes / No.	
	posted at each point of isolation till return of permit		
	(PTW) if positioning of person is not possible then it is		
	to be seen that all the point of isolation has been kept		
	in the locked position till the work is in progress.		
10.	Whether the network of LT lines has been thoroughly	Yes / No.	
	checked and precautions taken against inadvertent		
	charging.		
11.	Check that proper arrangement is made / available for	Yes / No.	
	grounding LT lines coming across during conductor		
	laying. (This can be done by way of portable earthing		
	and short circuiting devices which cab be engaged to		
	and disengaged from LT lines, keeping away from the		
	LT lines until all operations on the same are completed		
	and all man and materials are removed from the LT		
	lines).		
12.	Check the provision and proper positioning for the	Yes / No.	
	guying and back staying (Where necessary).		
13.	Check working of hydraulic crimping machine.	Yes / No.	
14.	Check before and after crimping, dimensional changes	Yes / No.	
	in clamps and are in accordance with the drawings		
	and specifications.		
		t L	

#### IV. SWITCHYARD EARTHING DURING CONSTRUCTION STAGE:

SN	Description of Activity	Feed back	Remarks
1.	Check that while earthing conductor crossing the road	Yes / No.	
	is laid 300 mm below the road or at greater depth		
	depending upon the site conditions.		
2.	Check that while laying the Earthing conductor in	Yes / No.	

SN	Description of Activity	Feed back	Remarks
	outside area is buried at least 600 mm below the		
	furnished ground level.		
3.	Check that the earthing pads have been provided for the apparatus / equipments at accessible position.	Yes / No.	
4.	Check all steel columns, metallic stairs are connected to nearby earthing grid conductor by two earthing leads.	Yes / No.	
5.	Check of earthing of lightening fixtures, receptacles switches, junction boxes lighting conduits has been done by a separate earthing conductor.	Yes / No.	
6.	Check that the railway tracks within switchyard area has been earthed at a spacing of 30 Mts. / specified distance and also at both ends.	Yes / No.	
7.	Check cable trays has been connected to earthing flat of 50X6 mm / specified sized earthing flat at intervals specified in approved drawing.	Yes / No.	
8.	Check that this earthed flat is earthed at about 30 Mts. distance.	Yes / No.	
9.	All accessories in transformer and reactor like radiators tank, cooling banks etc are connected to the earthing grid at minimum two points.	Yes / No.	
10.	Check metallic conduits are not used as earth continuity conductor.	Yes / No.	
11.	Check flexible earthing connectors should be provided for the moving parts.	Yes / No.	
12.	Check sheath and armor of single core power cable is earthed at switchgear end and equipment side.	Yes / No.	
13.	Check contact surface of earthing pads for jointing free from scale, paint, enamel, grease, rust or dust.	Yes / No.	
14.	Check that light poles, junction boxes on the poles, cable and cable boxes / glands, lockout switches etc. are connected to the earthing conductor running along with the supply cable which intern is connected to the earthing grid conductor at a minimum two points.	Yes / No.	
15.	Check earthing conductor which is generally buried 2000 mm outside the switchyard fence. All the gates and every alternate post of the fence are to be connected to earthing grid.	Yes / No.	
16.	Check megger used for measuring soil resistivity is calibrated with desired accuracy.	Yes / No.	
17.	The earth resistivity has been measured in dry weather condition.	Yes / No.	
18.	Check the earthing of Transformers and Shunt reactor, earth pits are constructed as per relevant standard / approved drawing.	Yes / No.	
19.	Check that the measured value of combined earth resistance should be less than 1 Ohm.	Yes / No.	
20.	Check that for earth electrode and individual earth pits, this value should not be more than one Ohm.	Yes / No.	
21.	Check all non current carrying metal parts shall be effectively earthed by two separate and distinct earth connections (Indian Electricity Rule 61,67)	Yes / No.	

SN	Description of Activity	Feed back	Remarks
22.	Check that all pylon supports in the Fire Fighting HVSW	Yes / No.	
	system has been earthed to the earthmat.		

### V. GENERAL POINTS COMMON FOR ALL ACTIVITIES DURING EXCAVATION, CASTING OF

Erection of structures, laying of Conductor, storage and transportation of material:

SN	Description of Activity	Feed back	Remarks
1.	Check Supervisors / Workmen have been provided with	Yes / No.	
	required healthy PPEs. Like (Safety helmet / Safety		
	Belts / Safety Shoes / Gum Boot etc. as applicable )		
2.	Check availability of First Aid Box with required	Yes / No.	
	medicines at site.		
3.	Check Site Instruction register is available at site.	Yes / No.	
4.	Ensure Supervisor / Gang Leader always issues	Yes / No.	
	instruction to the Workmen including contractor labour		
	before start of work.		
5.	Ensure supervisory staff from Power Grid is available at	Yes / No.	
	site during construction.		
6.	Check all driver and plant operators are holding valid	Yes / No.	
	driving license.		
7.	Check the vehicle for rescue is available at site.	Yes / No.	
8.	Ensure engaged labour are aware of the job.	Yes / No	
9.	Ensure supervisor / workmen engaged in the field are	Yes / No.	
	aware of First Aid Techniques ( Such as in case of		
	Electric Shock, Fall from the height, Snake bite and the		
	person rescued from buried under the debris, rescue of		
	person from drowning etc.		
10.	Check for availability and to keep a record of nearby	Yes / No.	
	Hospital / Doctor in case of emergencies arises.		
11.	While transporting heavy consignment of conductor /	Yes / No.	
	EW drums from central store to site by the use of		
	Cranes, Truck, Tractor. The safety aspect for		
	construction and failure of brake system of moving		
40	machinery is to be checked.	N/ / NI	
12.	At least one dry powder type of portable fire	Yes / No.	
	extinguisher shall be provided especially where		
	explosive or blasting agents are used for excavation. (		
40	If applicable )	N/ / NI	
13.	Check the competence (Qualification / experience) of	Yes / No.	
4.	supervisor / gang leader of contractor.		
14.	Wire mesh rolls shall be secured in order to prevent	Yes / No.	
4.5	dangerous recoiling action.		
15.	Proper unloading arrangement has been made at site	Yes / No.	
	(Preferably with crane) to unload the material.		

SN	Description of Activity	Feed back	Remarks
16.	After unloading the material visual inspection of the	Yes / No.	
	materials has been carried out along with the erection		
	contractor to check that the material has not been		
	damaged or not (Galvanizing is proper or not)		
	As per approved Field Quality Plan etc.		
17.	While transporting the heavy laden equipment like	Yes / No.	
	transformer / Reactor by road from Rly Stn to Sub		
	station check whether for all safety precaution taken.		
	Like safe lifting capacity of crane, safe load on culvert /		
	Bridge / Nala / Drain etc.and working plan is available		
	at site with specific reference to safety e.g. local		
	earthing, skilled & experience manpower, proper T&P,		
	strength and LT wires / HT wires interrupting the height		
	of equipment and the required clearance maintained		
	etc. Permission to be obtained from concerned		
	authority if required. "Impact recorder on the equipment		
	like Reactor / Transformer must be installed during		
18.	transportation"  Check that the adequate and safe means of access	Yes / No.	
10.	and aggress has been provided for all work places as	1 es / No.	
	far as reasonably practicable and is being used by the		
	workers.		
19.	Check proper illumination is provided at the work	Yes / No.	
10.	places and their approaches including passage ways.	1007110.	
20.	Check that the lamps have been protected by suitable	Yes / No.	
	guards where necessary to prevent danger, in case the		
	lamp breaks.		
21.	Check loose materials which are not required for use	Yes / No.	
	shall not be placed or left so as dangerously to obstruct		
	work places or passage ways.		
22.	Check all projected nails has been removed or bent	Yes / No.	
	over to prevent injury.		
23.	Check scrap, waste and rubbish has not been allowed	Yes / No.	
	to accommodate on the site or the scrap materials has		
	been stored at the isolated place.		
24.	Check that the worker while working at height scaffold	Yes / No.	
	materials, waste materials and tools are not being		
	thrown by them to cause injury to any person.	) / / · ·	
25.	Check whether contractor has procured required	Yes / No.	
	quantity of PPE considering maximum number of		
	erection gangs deployed at one time. Check the		
06	quantity of PPEs.	Voc./No	
26.	Check that the PPEs required by the workmen are	Yes / No.	
27	being utilized by them always.	Voc./No	
27.	Check the worker is under constant surveillance by the	Yes / No.	
28.	other person while working at height.  Check construction site has been barricaded for	Yes / No.	
20.	unauthorized persons / animals.	I CO / INU.	
	unaumonzeu persons / ammas.		

SN	Description of Activity	Feed back	Remarks
29.	Check that lifting appliances and machines and vehicles used on the construction site is of sound material and good quality and is free from patent defects and is strong enough to with safely the load and stresses to which they will be subjected.	Yes / No.	
30.	Check structures and equipment is being used only for the purpose for which they were intended.	Yes / No.	
31.	Check equipment has been operated by the competent person.	Yes / No.	
32.	Check portable ladders shall not exceed 9 Mts. in length, other wise may cause danger while climbing of person and back legs shall be equally braced.	Yes / No.	
33.	Check unskilled labour are not utilized for skilled jobs and only experience persons are deployed for erection.	Yes / No.	
34.	Check a well planed and documented procedure for the entire Construction works of Sub station shall be prepared by contractor and get approved from Power Grid for distribution to Contractors' field staff and Power Grid for follow up.	Yes / No.	
35.	Check no metallic measuring tapes are being used during expansion of charged bays.	Yes / No.	
36.	Check metal ladders are not being used in the vicinity of exposed live electrical equipment.	Yes / No.	
37.	Check one bore well is available for water supply in case Municipal Construction supply is not available	Yes / No.	
38.	Check charged area of a yard should be properly fenced off.	Yes / No.	
39.	Check ladders / lengthy articles / lengthy equipments etc. should always be carried in horizontal position.	Yes / No.	
40.	Check insurance by contractor for the labour to provide adequate coverage for any accident etc.	Yes / No.	

Remarks if any:

Signature	Signature	Signature
Name :	Name :	Name :
Designation:	Designation:	Designation:
TSECL Site Representative	Rep. from Contractor	Rep. from TSECL Circle office

# ANNEXURE - 6 PUBLIC CONSULTATION

#### **DETAILS OF PUBLIC/STACKHOLDER CONSULTATION IN 33 KV NEW LINES**

Sekerkote VILLAGE (08/05/2021)	Appraisal to local villagers regarding proposed 33kV pole line from Sekerkote Gokulnagar new 132/33kV S/S	Type of Meeting: Informal
Baruitilla VILLAGE (05/04/2021)	Appraisal to local villagers regarding proposed 33kV pole line from Sekerkote to tapping point of Badharghat-Jangalia line	Type of Meeting: Informal
Madhupur VILLAGE (19/08/2021)	Appraisal to local villagers regarding proposed 33kV pole line from Gokulnagar new to tapping point of Badharghat-Jangalia line	Type of Meeting: Informal

















## Public Consultation Meeting

Lines associated with 182KV Gokulnagar S/S

Venue: Rastarmatha Gokulnagar

Date: 08/11/2017

### ATTANDANCE

ATTANDANCE					
Sr. No.	Name	Signature			
1.	Gropal Sana.	शासाल आर्			
2.	Prabir Sorkar	त्यास्त्रं अवकारा			
3.	Raxesh Debmath	जिल्लाम इसक्लावां			
ц.	Biswomath Dos.	4			
5.	Somáil Nama.	CH1935 781			
6.	Baldyonath Mozomdar	Bhath majumders			
7.	Samit Dos.	Barnit Dars			
8.	Rojb Beb.	वाजिय (भवे			
9.	Bapi Deb.	SUPL WAS			
, 0)	Son kar Debmoth	अविषे दिन्यारा			
11.	Bhabash Deb	ङ्ख्य (५व			
12.	Suman Debnath	. स्ट्रिंड एएकमार्थ,			
۱۵.	SOUMA Debnoth	. त्यात्र (तिवचावा			

Page-1/2

14. Subrata Madru \_\_\_\_ comadhus \_\_\_ comadhus \_\_\_ comadhus \_\_\_ s.madru \_\_\_ Comadhus \_\_\_ S.madru \_\_\_ la. chankraharty \_\_\_ la. Rahul Miles \_\_\_ land \_\_\_\_ land \_\_\_ land \_\_\_ land \_

Page-2/2

# विश्रता ताष्ण विपार निगम निमिर्छ

(ত্রিপুরা সরকারের অধীনস্ত একটি সংস্থা)



(A Government of Tripura Enterprise)



উত্তর-পূর্ব ক্ষেত্র বিদ্যুৎ ব্যাবস্থা উন্নতিকরণ প্রকল্প North Eastern Region Power System Improvement Project

লাইনের নাম	8		100,40020				
Name of L	ine:Lines	associated	With	132KV	Gokuli	nagar	5/5
স্থান	8			V	enue :	0	
তাবিখ	8			D:	ato .	8-11-20	117





# ANNEXURE - 7 ESTIMATED BUDGET

### BUDGET ESTIMATE TOWARDS FOREST AND CROP/TREE/ TOWER FOOTING COMPENSATION

**Total 33 kV Distribution line length** 

- 9.548 Kms.

#### A. Compensation

1 Forest - Nil

#### 2. Crop & Trees

- 33 kV line length in Private /Revenue land – 9.548 Kms.

- Crop/tree compensation 33 kV line- (9.548 kms @ 50,000/-) - **Rs. 4.77 lakhs** 

Sub Total - A (1+2) - Rs. 4.77 lakhs

#### B. Implementation Monitoring & Audit

i) Man-power involved for EMP implementation & Monitoring in entire route of transmission Line (Rs.10, 000/- x 9.548 Km)

= Rs. 0.95 lakhs = Rs. 5.00 lakhs

ii) Independent Audit (LS) if needed

Sub Total - Rs. 5.95 lakhs

GrandTotal (A+B) = Rs. 10.72 lakhs