

C/COS/Listing/NSE/

The GM (Listing)
National Stock Exchange of India Ltd.,
Exchange Plaza, Plot No.C/1, G Block,
Bandra Kurla Complex,
Bandra (East),
Mumbai.

Ref: Symbol: POWERGRID; Series: EQ; ISIN: INE752E01010

Dear Sir,

Sub: Regulation 30 of the SEBI (Listing Obligations and Disclosure Requirements) Regulations, 2015

In terms of Regulation 30 of the SEBI (Listing Obligations and Disclosure Requirements) Regulations, 2015, it is informed that Analysts' Meet of POWERGRID has been held on 11.11.2019. A copy of presentation given at Analysts' Meet is enclosed please.

Thanking You,

Yours faithfully,

Dt: 11.11.2019

(Divya Tandon)
Chief General Manager - Company Secretary &
Compliance Officer



Analyst Meet – H1FY2019-20 Nov.11, 2019 Mumbai



Disclaimer



By attending the meeting where this presentation is made, or by reading the presentation slides, you agree to be bound by the following limitations:

- This document has been prepared for information purposes only and is not an offer or invitation or recommendation to buy or sell any securities of Power Grid Corporation of India Limited (the "Company"), nor shall part, or all, of this document form the basis of, or be relied on in connection with, any contract or investment decision in relation to any securities of the Company.
- The information in this document is being provided by the Company and is subject to change without notice. The Company relies on information obtained from sources believed to be reliable but does not guarantee its accuracy or completeness.
- This document contains statements about future events and expectations that are forward-looking statements. These statements typically contain words such as "expects" and "anticipates" and words of similar import. Any statement in this document that is not a statement of historical fact is a forward-looking statement that involves known and unknown risks, uncertainties and other factors which may cause our actual results, performance or achievements to be materially different from any future results, performance or achievements expressed or implied by such forward-looking statements. None of the future projections, expectations, estimates or prospects in this document should be taken as forecasts or promises nor should they be taken as implying any indication, assurance or guarantee that the assumptions on which such future projections, expectations, estimates or prospects have been prepared are correct or exhaustive or, in the case of the assumptions, fully stated in the document. The Company assumes no obligations to update the forward-looking statements contained herein to reflect actual results, changes in assumptions or changes in factors affecting these statements.
- You acknowledge that you will be solely responsible for your own assessment of the market and the market position of the Company and that you will conduct your own analysis and be solely responsible for forming your own view of the potential future performance of the business of the Company.
- Neither the delivery of this document nor any further discussions of the Company with any of the recipients shall, under any circumstances, create any implication that there has been no change in the affairs of the Company since that date.
- Annual Accounts for FY2018-19 have been approved by the shareholders.

Presentation Outline



Recent	Hig	hlig	hts
--------	-----	------	-----

Performance during H1FY20

Business Outlook

Asset Monetisation

Awards & Accolades

Recent Highlights

Recent Highlights



POWERGRID becomes a Maharatna

Status accorded on October 23, 2019

Enhanced powers to the Board

Platts Top250 Global Energy Company Rankings, 2019

Fastest Growing Electric
Utility in Asia Pacific – 6th
successive Year, since
2014

Only Company to feature in Top5 of global list, each year since 2014

Recent Success in TBCB

Successful in 7 projects in FY20 out of 13 bids participated

ALTC Market Share: >53%

(ALTC: Annual Levelised Transmission Charges)

New Identity - New Logo





- Launched by Hon'ble Minister of State (I/C) for Power, Govt. of India on 23rd October 2019
- Graphic represents
 - ✓ Transmission tower
 - \checkmark Two hands protecting and caring for power (depicted by the red sign)
 - ✓ "Namaste", the traditional Indian way of respect and Greeting, as a humble gesture of our service to the people and nation
- Name in Hindi in Green reflects honour for Rajbhasha & commitment to green energy and sustainability
- Name in English in blue depicts stability and excellence in technology
- The Grey Line underneath the symbol adds cohesion to the elements binding them into a unit.

POWERGRID Today



A 'MAHARATNA'
COMPANY

CENTRAL TRANSMISSION
UTILITY

LISTED COMPANY since 2007

GOVT. SHAREHOLDING 54.96%¹

Market Cap. ₹ 103,716 crore²

2-Based on BSE closing price of ₹198.25/ share on Oct.31, 2019



Transmission Lines

1-Govt. Shareholding after recent (Oct'19) tranche of Bharat 22 ETF;

- 161,490 ckm
- > 1250 nos.



Substations

- >393,800 MVA
- 248 Nos.



I-R Capacity:

• 87,090MW

(POWERGRID Share)

3rd Largest Gross Block; 5th Highest Profit (amongst CPSEs)

3rd Largest Transmission Utility, Globally

Fastest Growing Electric
Utility in Asia Pacific- 6th
successive year, since 2014

FORBES Global 2000 Rank #865 - Highest placed pure transmission utility



Performance during H1FY20

- Project Execution
- Operations
- Financial
- Commercial
- Other Businesses

Project Execution



Major Elements added in Q2

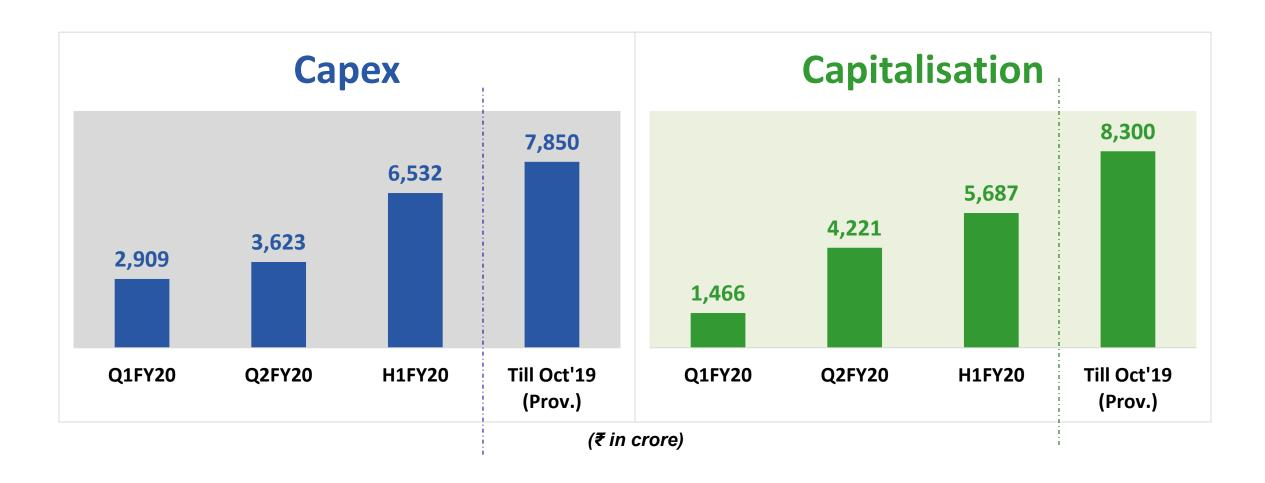
- Transmission Lines
 - 765kV D/C Ajmer Bikaner
 - 400kV D/C Nabinagar II -Patna
 - LILO of Bhadla (RVPN) Bikaner (RVPN) 400kV D/C Line at Bikaner
 - 220kV D/C Kishenganga Wagoora
 - 400kV D/C Edamon Muvattupuzha One of the longest pending lines of POWERGRID
- Substations
 - Bikaner

Elements added in Q3 till Oct'19

- Transmission Lines
 - Bhadla-Bikaner; Champa-Kurukshetra Pole-III; Allahabad-Singrauli; Chilakaluripeta-Kadapa (TBCB)
- Substations
 - Chilakaluripeta (TBCB)

Project Execution

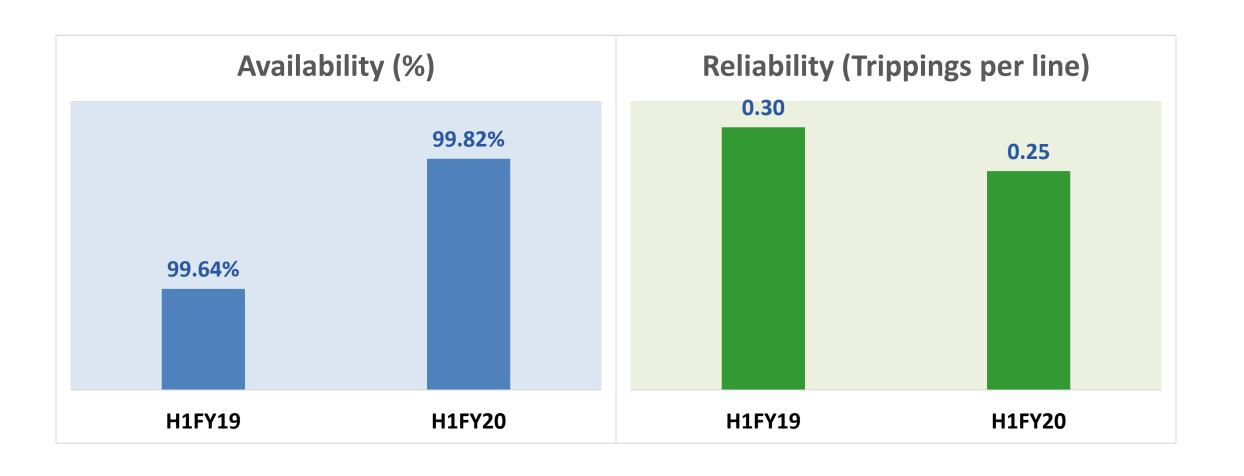




Figures on Consolidated basis Capitalization figures. exclusive of FERV

Operational Highlights





Financial Performance





Income Growth: 8%

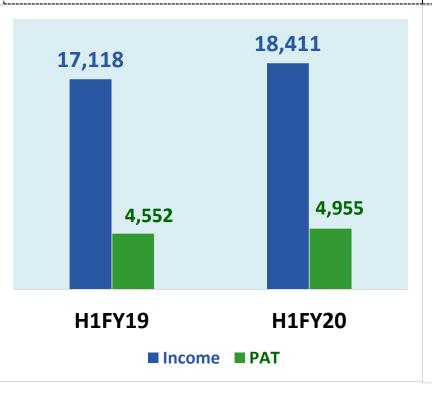
PAT Growth: 9%

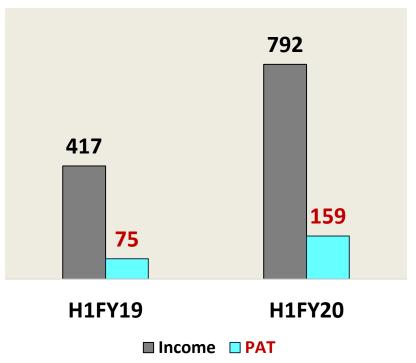


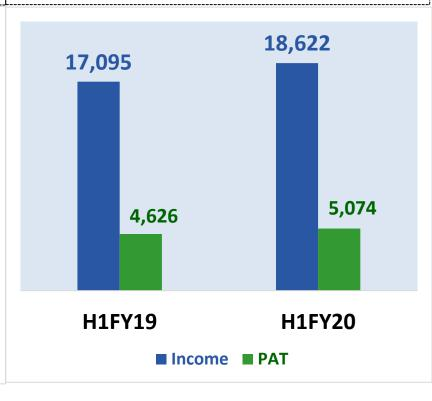


Income Growth: 9%

PAT Growth: 10%







Dividend from **Subsidiaries**

H1FY19: ₹ **14** crore



H1FY20: ₹ 53 crore

(₹ in crore)

Financial Performance – Q2FY20



Description		alone r ended)	Growth	Consoli (Quarter		Growth
	30.09.19	30.09.18	(%)	30.09.19	30.09.18	(%)
Income						
- Transmission Charges	8,342	8,012	4%	8,738	8,278	6%
- Consultancy – Services	171	137	25%	140	119	18%
- Telecom	173	140	24%	173	140	24%
- Other Income	498	401	24%	209	181	15%
Total Income	9,184	8,690	6%	9,260	8,718	6%
Operating Expenses (including movement in regulatory deferral balance other than DA for DTL)	1,098	906	21%	1,099	908	21%
Share of Net Profits of investments accounted for using Equity Method	-			48	32	2
EBITDA-Gross Margin	8,086	7,784	4%	8,209	7,842	2 5%
Depreciation	2,748	2,548	3	2,874	2,633	3
Interest	2,376	2,309		2,298	2,227	7
Tax (Net of DA for DTL)	434	616		466	634	l
Profit After Tax	2,528	2,311	9%	2,571	2,348	3 10%
(₹ in crore)	,	,		, = -	,	

Financial Performance – H1FY20



Description	Standa (Half Year		Growth	Consoli (Half Year		Growth
	30.09.19	30.09.18	(%)	30.09.19	30.09.18	(%)
Income						
- Transmission Charges	16,849	15,820	7%	17,637	16,236	9%
- Consultancy – Services	296	287	3%	250	239	5%
- Telecom	344	313	10%	344	313	10%
- Other Income	922	698	32%	391	307	27%
Total Income	18,411	17,118	8%	18,622	17,095	9%
Operating Expenses (including movement in regulatory deferral balance other than DA for DTL)	2,190	1,897	15%	2,196	1,894	16%
Share of Net Profits of investments accounted for using Equity Method	-	-		77	66	17%
EBITDA-Gross Margin	16,221	15,221	7%	16,503	15,267	8%
Depreciation	5,407	4,999	8%	5,657	5,130	10%
Interest	4,735	4,450	6%	4,587	4,258	8%
Tax (Net of DA for DTL)	1,124	1,220		1,185	1,253	
Profit After Tax	4,955	4,552	9%	5,074	4,626	10%

(₹ in crore)

Financial Highlights – H1FY20 (Standalone)



Description	As on 30.09.2019	As on 31.03.2019
Gross Fixed Assets	2,03,666	1,97,793
Capital Work-in-Progress	34,155	34,635
Debt	1,42,169	1,41,786
Net Worth	62,375	59,017
Earning Per Share (₹)	9.47*	19.00
Book Value per Share (₹)	119.23	112.81
Key Financial Ratios		
Debt : Equity	70:30	71:29
Return on Net Worth	7.94%*	16.84%
(₹ in crore, unless stated otherwise)	* Not Annualised	

Financial Highlights – H1FY20 (Consolidated)



Description	As on 30.09.2019	As on 31.03.2019
Gross Fixed Assets	2,13,281	2,07,215
Capital Work-in-Progress	39,672	38,827
Debt	1,42,459	1,42,076
Net Worth	62,541	59,088
Earning Per Share (₹)	9.70*	19.18
Book Value per Share (₹)	119.54	112.95
Key Financial Ratios		
Debt : Equity	69:31	71:29
Return on Net Worth	8.11%*	16.98%
(₹ in crore, unless stated otherwise)	* Not Annualised	

Commercial Performance



Billing ₹16,819 crore Realization ₹16,511 crore Efficiency 98.17%

O/s > 45 days

₹3,444 cr.

(38 days billing)

Major Dues: Telangana, Uttar Pradesh, J&K, Andhra Pradesh, Rajasthan

Performance of Telecom & Consultancy Businesses



Telecom

- Income: ₹ 173 crore for Q2FY20 (Consol.)
- 41 Orders in Q2FY20
- >99.99% Telecom Network Availability

New Business Opportunities

- Telecom Tower
- Data Centre
- ILD Business

Other Development

 Hiving off Telecom Business into a Wholly owned Subsidiary

Consultancy

- Income: ₹ 140 crore for Q2FY20 (Consol.)
- Domestic
 - ~ 90 assignments in hand
 - 9 new orders in Q2FY20
 - >30 new proposals under discussion
- International
 - 15 Nos. Ongoing assignments (SAARC/ Kenya)
 - 2 new orders in Q2FY20
 - 2 new orders under discussion/ finalisation

Other Developments

- Exploring Transmission Projects under PPP in Kenya
- New Indo-Nepal line (Gorakhpur Butwal) through 50:50 JV with Nepal



Business Outlook



New Works accretion in FY20: ₹ 10,030 crore

Regulated Tariff Mechanism ₹ 3,431 crore

Allocated in Sep'19 ₹ 726 crore

Allocated in Nov'19
₹ 2,705 crore

TBCB ₹ 6,599 crore

(Aggregate Annual Levelised Tariff: Rs.666 crore)

Inter-State (RE related works)

₹ 3,269 crore

Intra-State

₹ 3,330 crore

(MP-1, UP-2)

Figures indicated are Estimated Cost as per Empowered Committee and States

Business Outlook



FY20 Capex Plan

₹15,000 crore

Works in Hand

Ongoing Projects ~₹46,500 crore

New Projects ~ ₹ 3,500 crore

TBCB Projects ~ ₹ 16,000 crore

Total Works in Hand

~ ₹ 66,000 crore

Transmission Works for RE





Trans. For RE

(~₹ 47,800 crore)

66.5 GW [47.5GW Solar + 19GW Wind]

Dholera UMSP (Guj.)

12.4 GW

Dec'20

26.1 GW Dec'21 28GW Beyond Dec'21 4GW

Dec'21



₹ 10,879 crore

RTM: ₹ 3,246 crore

TBCB: ₹ 7,633 crore

Balance: Rs. NIL

Dec'21:

₹ 24,481 crore

RTM: ₹ 1,138 crore

TBCB: ₹ 1,075 crore

Balance: ₹ 22,268 crore

Beyond Dec'21:

₹ 12,441 crore

RTM: ₹ 1,614 crore

TBCB: NIL

Balance: ₹ 10,827 crore

Total Balance Works: ₹ 33,090 crore

Source: CEA

Outlook for Transmission Sector



	2019	2022	2030			
<u>GENER</u>	GENERATION vis-à-vis POWER & ENERGY DEMAND					
Generation (GW)	356	479	900			
RE (GW)	77.6	175	450			
Demand (GW)	177.5	225	373			
Annual Energy (BU)	1,267	1,566	2,606			
	<u>TRANSMISSION</u>					
Trans. System	GEC-I & GEC-II	REZ based systems	Perspective			
ckm	5,070	16,500	63,200-HVAC 10,800-HVDC			
MVA	30,500	1,10,500	66,000-HVAC 24,000-HVDC			
Cost (₹ in crore)	15,660	43,200	2,86,000			

Source: Company Estimates

Other Upcoming Opportunities



Joint Ventures

JV with Assam for Intra-State works under approval by Govt. of Assam

Agreement signed with NTPC for setting up National Electricity Distribution Company Limited (NEDCL) through a 50:50 JV to undertake distribution of electricity and related activities.

Energy Management

MoU signed with Energy Management Centre, Kerala

Exploring opportunities in energy management projects in various states

eV Charging Infrastructure

Submission of EoI to develop eV charging stations in Shillong

Established Kerala's first public eV charging station at Kochi in association with Indian Oil Corporation Limited



Asset Monetisation

Asset Monetisation through InvIT



Govt.'s mandate to raise ~₹ 10,000 crore in the current year through InvIT



Assets would continue to be operated and maintained by POWERGRID



Proceeds to be utilized for deployment in fresh investments

Benefit to Investors

- Higher Return on Equity; Lower Debt
- Potential to pay Higher Dividend, from additional gains on sale of units of InvIT
- Subsidiaries can take advantage of Tax Efficient Structure of InvITs
- Lock-in gains from high RoE TBCB projects, upfront
- A ready vehicle for recurring asset monetisation, as more TBCB assets mature
- Recurring Fee Income through Project Manager & Investment Manager



Awards & Accolades

Major Awards & Accolades





National CSR Award by Hon'ble President of India

• Corporate Award for Excellence in CSR

Swachh Bharat Award by Hon'ble President of India

 For significant CSR contribution under the initiative of Swachh Iconic Places and Swachh Bharat Kosh

D&B PSU Award

 For 2nd successive year, POWERGRID won all three awards - Best *Navratna* Overall; Best *Navratna*- Services and Best *Navratna*- Transmission

THANK YOU